

---

**ENERGY EXPENDITURE PLAN**

---



**Edison Language Academy**

Together in Two Languages/Juntos a traves de dos idiomas

***Edison Language Academy***

2402 Virginia Avenue

Santa Monica, CA 90404

P: (310) 828-0335

---

**PREPARED FOR:**

---

California Energy Commission

Energy Division

Local Assistance and Financing Office, MS-23

1516 Ninth Street

Sacramento, Ca 95814



PREPARED ON:

5/16/2017

## Table of Contents


Section 1: Facility Background.....	3
Edison Language Academy .....	3
Utility Costs and Rate Schedules .....	4
Benchmarking.....	5
Section 2: Energy Efficiency Measures (EEM) Summary.....	6
Lighting Systems Retrofit.....	7
Appendix – A.....	8
School Schedules and Maps .....	8
Daily Bell Schedule and Academic Calendar .....	9
Edison Language Academy Map.....	11
Appendix – B.....	13
Energy Utilization Analysis .....	13
Appendix – C .....	16
Lighting Systems Audit.....	16

## Section 1: Facility Background

### Edison Language Academy

Edison Language Academy is located at 2402 Virginia Avenue in Santa Monica, CA 90404. It is an elementary school serving approximately 450 students ranging from grades P-5 and provides instruction using 6 permanent buildings. The total amount of occupied space is 72,597 SF. For a complete map of the campus, see Appendix A.

The campus operates on an academic calendar that begins in late August and ends in late June. Winter Break is a two week break that begins at the end of December and goes to the first week of January. Spring Break is a one week break that begins in early-April. School is in session beginning at 8:15 a.m. and continuing until 2:45 p.m., Monday through Friday. For a complete academic calendar and bell schedule, refer to Appendix A.



### Utility Costs and Rate Schedules

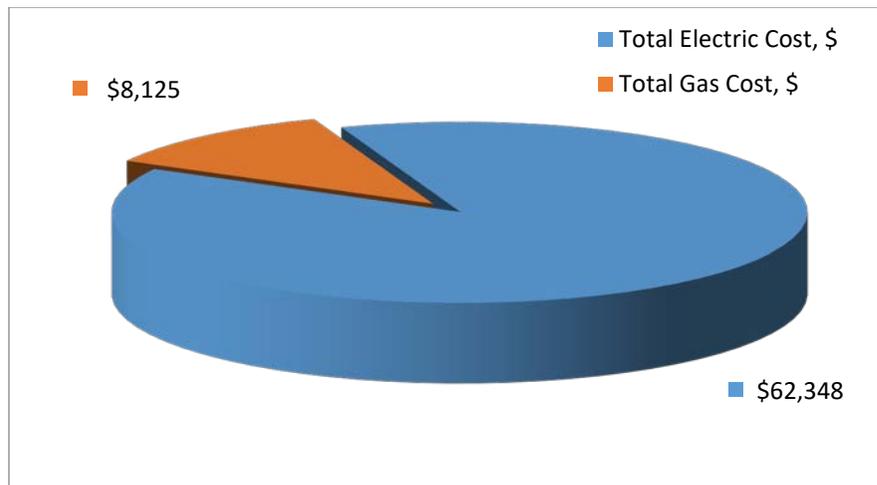
The Edison Language Academy facilities receive electricity services from Southern California Edison (SCE) and gas services from SoCalGas (SCG). Monthly utility data is considered separately for each utility meter and each energy type (electricity, natural gas, propane, diesel, and water).

The following is a list of the meters associated with each energy type utilized at Edison Language Academy:

Account Number	Meter Number	Rate Schedule
3-041-4672-92	223000-012525	TOU-GS-2-A
3-040-5164-57	V349N-005220	TOU-GS-2-B-CPP

Account Number	Meter Number	Rate Schedule
1444770742	13983325	GN-10

The utility data provided uses the data recovered from each of these meters during the period of July, 2015 to June, 2016. The cost comparison of Edison Language Academy’s gas and electricity costs can be seen in the table below:



## Benchmarking

As part of the site evaluation we determined the Energy Utilization Analysis (EUA) to provide important information about the energy usage of the school. Listed in the table below is the Benchmarking Report for Edison Language Academy:

Energy Use Intensity Calculator					
Electricity		Natural Gas		Other Fuels	
1.54	<i>W/SF</i>	0.14	<i>Therms/SF</i>	0.00	<i>Gals/SF</i>
5.28	<i>kWh/SF</i>	\$ 0.11	<i>Cost/SF</i>	\$ 0.00	<i>Cost/SF</i>
\$ 0.86	<i>Cost/SF</i>				
Energy Costs/SF/Year		\$ 0.97	Energy Use(Kbtu)/SF/Year		71.03

The main purpose of this report is to assess the current energy usage of Edison Language Academy. Energy consumption is analyzed compared to the site's actual weather data expressed in Cooling Degree Days (CDD) & Heating Degree Days (HDD). Graphs comparing the energy consumption to the CDD and HDD can be found in Appendix B.

The Baseline Energy Utilization Analysis (EUA) report compiles the monthly energy data from all meters on site. The EUA is useful in identifying critical energy consuming benchmarks like kWh/SF, kBtu/SF, and Cost/SF for each fuel type and individual school site. This report is a great resource to have for identifying the lowest energy performing schools. The report ranking will present the schools that consume the most energy when compared to others within the district or other comparable districts. The considered school is rated at 5.28 kWh/SF/yr.

The baseline EUA summary of all the meters for Edison Language Academy can be found in Appendix B.

## Section 2: Energy Efficiency Measures (EEM) Summary

Energy savings are based on the difference between annual energy use under existing conditions and annual energy use under proposed conditions. These annual energy savings, and the corresponding annual energy cost savings, are used to determine the cost-effectiveness of the projects. Demand savings are calculated as the different between the electricity demand of the existing equipment and electricity demand of proposed equipment. The table below shows the Energy Efficiency Measures proposed and the corresponding savings associated with them.

EEM Number	Energy Efficiency Measure	Demand Savings (kW)	Electricity Savings (kWH/yr)	Natural Gas or Fuel Savings (therms or gal/yr)	Annual Cost Savings (\$)	Rebates and Grants (\$)	Installed Measure Cost (\$)
Lighting	Lighting – Interior Fixture Retrofit	25	46,351		\$7,555.00	\$65,000.00	\$130,524.00
Lighting	Lighting – Exterior Fixture Retrofit	10	36,584		\$5,963.00	\$62,000.00	\$124,181.00
	<b>Totals</b>	35	82,935		\$13,518.00	\$127,000.00	\$254,705.00

## Lighting Systems Retrofit

A significant portion of a facilities electrical costs comes from lighting, making lighting retrofits one of the quickest and simplest methods for reducing utility costs. In most cases the retrofits will result in improved light quality and reduced maintenance costs in addition to the estimated energy savings.

The method used for calculating energy savings is outlined below:

$$\underline{\text{Annual Saving, } \$ = (\text{Existing Watts} - \text{New Watts}) / 1000 \times \text{Hours/Year} \times \text{Utility Rate} \times N}$$

Where,

- Existing Watts* – Wattage rating for the existing (Baseline) light fixture
- New Watts* – New wattage rating for the existing light fixture
- Hours/Year* – Annual number of “burn-hours” (run hours for different areas; see detailed audit in Appendix C)
- Utility Rate* – Actual weighted composite utility rate, \$/kWh
- N* – Number of light fixtures of the particular type (see below & in Appendix C for the actual quantities).

The current interior lighting systems in the Edison Language Academy buildings consist of a combination of 1<sup>st</sup> generation T-8 and compact fluorescent lamps and fixtures. Following examination of the data collected, a full retrofit of the lighting system with LED lamps and fixtures is recommended.

The current exterior lighting systems in the Edison Language Academy buildings consist of metal halide, T-5 and high pressure sodium lamps and fixtures. Following examination of the data collected, a full retrofit of the lighting system with LED lamps and fixtures is recommended.

This retrofit will generate more saving, electrical demand reduction and better payback than other Energy Conservation Measures such as HVAC replacements. Upon installment of the new system, the campus will conserve 35.39 kW and 82,935 kWh per year. The cost savings per year will be approximately \$13,518.34. A full detailed audit of the current lighting system implemented in the entire campus can be found in Appendix C.

## Appendix – A

### School Schedules and Maps



## Daily Bell Schedule and Academic Calendar

*Office Hours are 8:00 am - 4:00 pm Monday through Friday.*

<i>Grade Level</i>	<i>Regular Days</i>	<i>Wednesday Schedule</i>	<i>Minimum Day</i>
Preschool	9:00am - 3:00pm	9:00am - 3:00pm	9:00am - 12:25pm
TK	8:15am - 1:35pm	8:15am - 1:35pm	8:15am - 12:25pm
Kindergarten	8:15am - 1:35pm	8:15am - 1:35pm	8:15am - 12:25pm
Grade 1 & 2	8:15am - 2:45pm	8:15am - 1:35pm	8:15am - 1:35pm
Grades 3 to 5	8:30am - 3:00pm	8:30am - 1:50pm	8:30am - 1:50pm

**SANTA MONICA-MALIBU UNIFIED SCHOOL DISTRICT**  
**2016-2017 District Calendar**

Approved by the Board of Education: 3/19/15

July 2016					August 2016					September 2016				
M	T	W	Th	F	M	T	W	Th	F	M	T	W	Th	F
4	5	6	7	8	1	2	3	4	5	5	6	7	8	9
11	12	13	14	15	8	9	10	11	12	12	13	14	15	16
18	19	20	21	22	15	16	17	18	19	19	20	21	22	23
25	26	27	28	29	22	23	24	25	26	26	27	28	29	30

October 2016					November 2016					December 2016				
M	T	W	Th	F	M	T	W	Th	F	M	T	W	Th	F
4	5	6	7	8	1	2	3	4	5	5	6	7	8	9
10	11	12	13	14	7	8	9	10	11	12	13	14	15	16
17	18	19	20	21	14	15	16	17	18	19	20	21	22	23
24	25	26	27	28	21	22	23	24	25	26	27	28	29	30
31					28	29	30							

January 2017					February 2017					March 2017				
M	T	W	Th	F	M	T	W	Th	F	M	T	W	Th	F
2	3	4	5	6	6	7	8	9	10	6	7	8	9	10
10	11	12	13	14	13	14	15	16	17	13	14	15	16	17
16	17	18	19	20	20	21	22	23	24	20	21	22	23	24
23	24	25	26	27	27	28				27	28	29	30	31
30	31													

April 2017					May 2017					June 2017				
M	T	W	Th	F	M	T	W	Th	F	M	T	W	Th	F
3	4	5	6	7	1	2	3	4	5	5	6	7	8	9
10	11	12	13	14	8	9	10	11	12	12	13	14	15	16
17	18	19	20	21	15	16	17	18	19	19	20	21	22	23
24	25	26	27	28	22	23	24	25	26	26	27	28	29	30
					29	30	31							

- Legend:**
- = First/Last Day of School
  - = Legal Holiday
  - = Local Holiday (schools/offices closed)
  - = School Recess (classes not in session)
  - = Pupil Free Day (no school for students)
  - = Elem. Pupil Free Day (no school -elem students)
  - = Sec. Pupil Free Day (no school -sec students)
  - = Minimum Day for all students
  - = Certificated Staff Development Days

**Employee Work Dates:**

Sept. 1, 2016-June 30, 2017: \* Classified 11-Month  
 \*must work 22 days in July/August, 2016

Aug. 8, 2016-June 21, 2017: Classified 10+10

Aug. 15, 2016-June 14, 2017: Classified 10-Month

Aug. 17, 2016-June 9, 2017: Certificated/184 Days

Aug. 18, 2016-June 9, 2017: Certif. CDS/183 Days

Aug. 19, 2016-June 9, 2017: Classified School Year

**Teacher Work Days: 184**  
**Student Days: 180**

1st Semester: Aug. 22 - Dec. 23 (84 days)

2nd Semester: Jan. 10 - June 9 (96 days)

**First Day of Instruction:**  
 - Monday, August 22, 2016

**Last Day of Instruction:**  
 - Friday, June 9, 2017

**Certificated Staff Development Days:**  
 (No Students)  
 - Wednesday, August 17, 2016  
 - Thursday, August 18, 2016

**HOLIDAYS:**

July 4: 4th of July Holiday  
 Sept. 5: Labor Day Holiday  
 Oct 3: Local Holiday  
 Oct 12: Local Holiday  
 Nov. 11: Veteran's Day Holiday  
 Nov. 24: Thanksgiving Holiday  
 Nov. 25: Legal Holiday (Admission's Day observed)  
 Dec. 26, 27: Winter Holidays  
 Dec. 30, Jan 2: New Years Holidays  
 Jan 16: Martin Luther King Jr. Holiday  
 Feb. 20: Presidents' Day Holiday  
 Apr. 7: Local Holiday  
 Apr. 14: Legal Holiday (Lincoln's Birthday observed)  
 May 29: Memorial Day Holiday

**SCHOOL RECESSES:**  
 Dec. 26 - Jan 6: Winter Recess  
 Apr 3 - Apr 14: Spring Recess

**PUPIL-FREE DAYS:**  
 Aug. 17: All Students  
 Aug. 18: All Students  
 Aug. 19: All Students  
 Nov. 4: **Elementary Students Only**  
 Jan. 9: **Secondary Students Only**

**MINIMUM DAYS:**  
 TK/Kindergarten: Aug. 22, Aug. 23, 30, Nov. 7, 8, 9, 10, 23, Dec. 23, May 25, June 9  
 Elementary: Aug. 22, 30, Sept. 6, Nov. 7, 8, 9, 10, 23, Dec. 23, May 25, June 9

Santa Monica Middle Schools: Sept. 8, Nov. 23, Dec. 23, Mar. 31, Apr. 27, June 8, June 9, +1 discretionary

Malibu MS/HS: Sept. 8, 15, Nov. 23, Dec. 21, 22, 23, March 9, June 6, 7, 8 + 1 discretionary

Samohi: Sept. 15, Dec. 20, 21, 22, 23, Mar. 9, June 5, 6, 7, 8  
 Olympic HS: Sept. 20, Nov. 23, Dec. 23, May 2, June 1, 2, 5, 6, 7, 8, 9

**Back to School Nights:**  
 Tues. Aug. 30 - Elem TK-2  
 Tues. Sept. 6 - Elem 3-5  
 Thurs. Sept. 8 - Middle School  
 Thurs. Sept. 15 - High School  
 Tues. Sept. 20 - Olympic HS

**Open House Nights:**  
 Thurs. May 25 - Elementary  
 Thurs. April 27 - SM Middle Schools  
 Thurs. March 9 - Malibu MS/HS and Samohi  
 Tues. May 2 - Olympic HS

**Promotions/Graduations:**  
 Wed. June 7 - Elementary  
 Fri. June 9 - Middle School  
 Thurs. June 8 - MMS 2:00 pm  
 Thurs. June 8 - Samohi 5:30 pm  
 Wed. May 31 - Olympic HS 5:30 pm

**Parent Conference Days (TK-5):**  
 Nov. 4 - Nov. 10, 2016

**Testing Dates:** *expected, not confirmed*  
 AP Testing: May 1- May 12, 2017  
 STAR: April 20 - May 18, 2017  
 SBAC: April 20 - May 29, 2017

**TK/Kindergarten Roundup:**  
 Jan. 30 - Feb. 10, 2017

**Final Exams:**  
 Malibu MS/HS: Dec. 21-23, 2016  
 June 6-8, 2017  
 Samohi: Dec. 20-23, 2016  
 June 5-8, 2017

**Summer School:**  
 ISS: June 19-July 14, 2017  
 Credit Recovery: June 19-Jul 21, 2017  
 ESY: June 19-July 14, 2017

**TK-5 Grading Periods:**  
 Conference: Nov. 4, 2016  
 Winter Grading: Feb. 10, 2017  
 Spring Grading: June 9, 2017

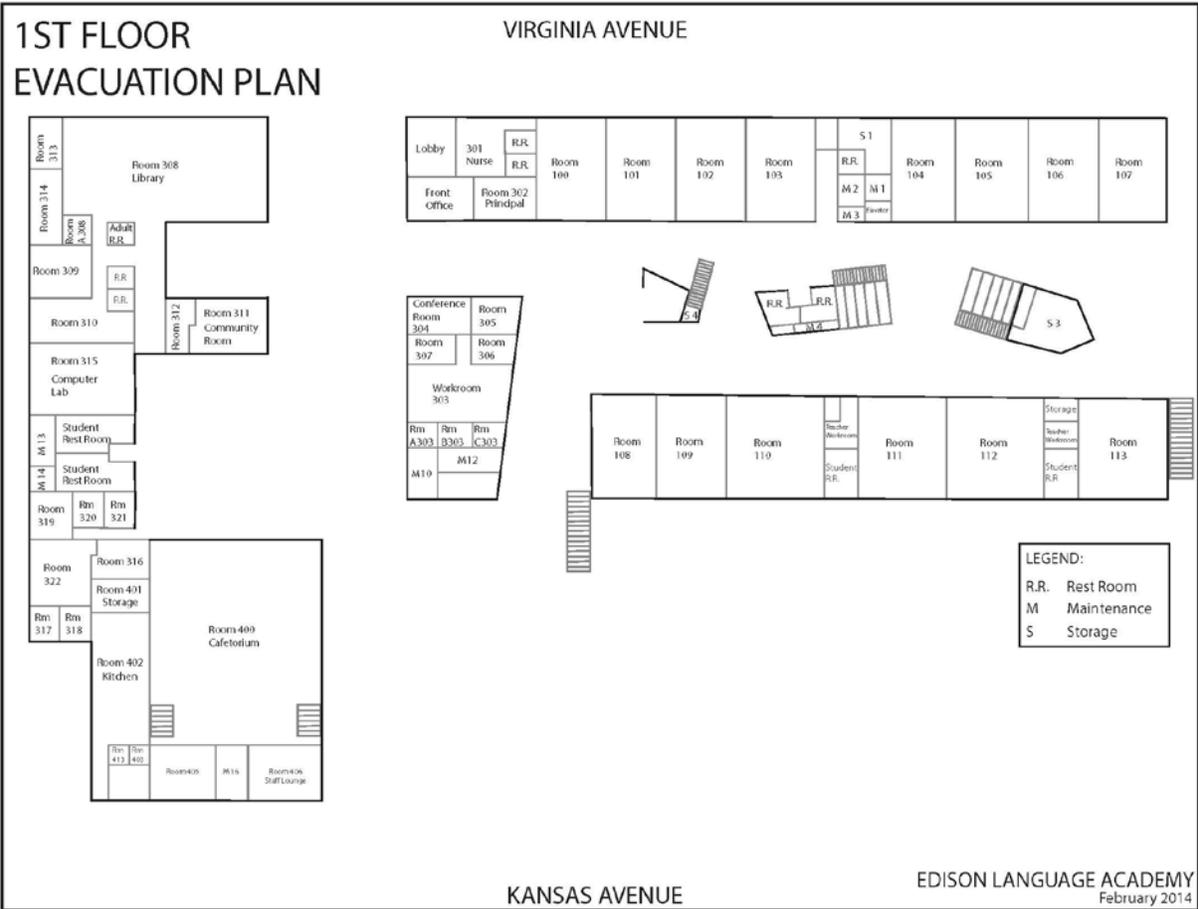
**6-12 Grading Periods:**  
 Aug. 22 - Sept. 30, 2016  
 Oct. 4 - Nov. 10, 2016  
 Nov. 14 - Dec. 23, 2016  
 Jan. 9 - Feb. 24, 2017  
 Feb. 27 - April 28, 2017  
 May 1 - June 9, 2017

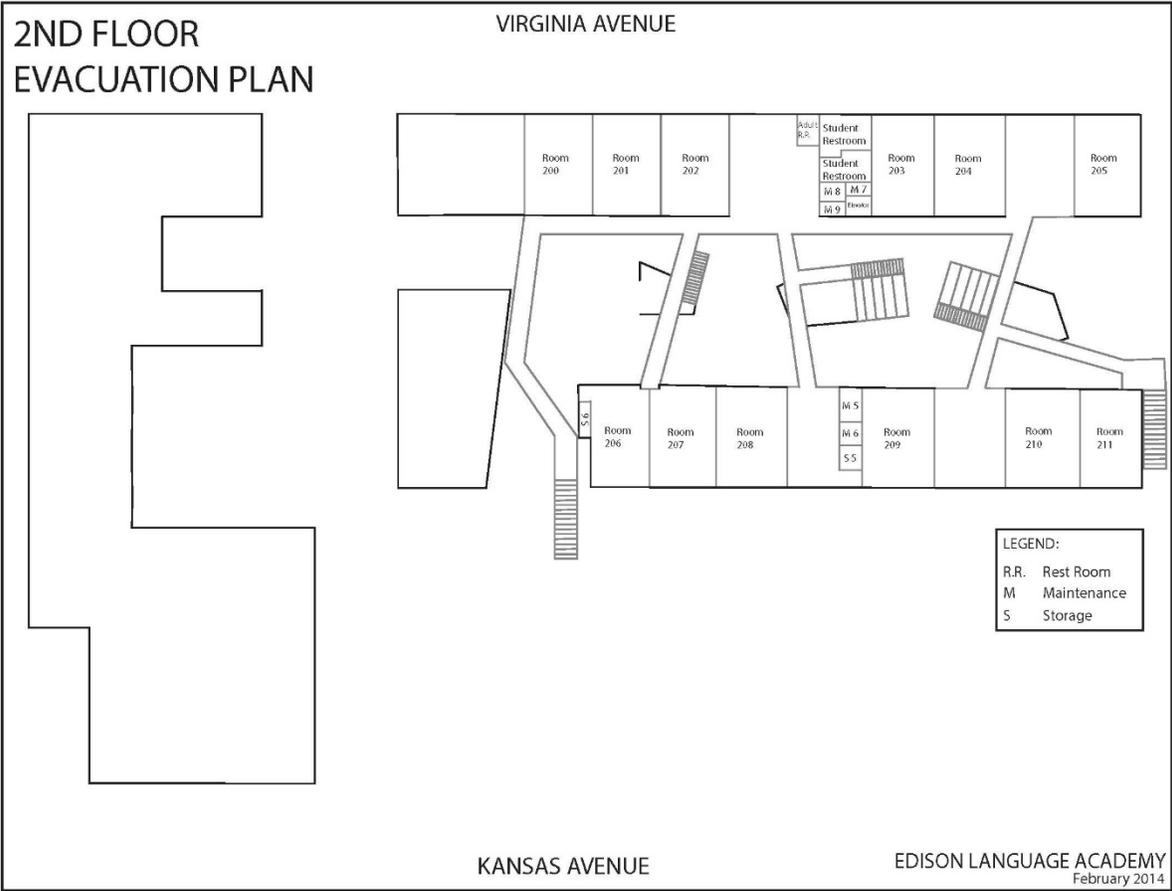


Revised 3/5/15



Edison Language Academy Map





## Appendix – B

### Energy Utilization Analysis

Customer Name: **Santa Monica-Malibu USD**

Facility Name: **Edison Elementary**

Elec Utility Name: **SCE** Natural Gas Utility Name: **SCG**

Facility Location: **2425 Kansas Avenue, Santa Monica, CA**

Sq. Ft. (conditioned space): **72,597**

Billing Period

FROM: **Jul-15**

TO: **Jun-16**

Account #	Meter #	Rate Schedule	Account #	Meter #	Rate Schedule
2-07-030-4431	223000-012525	TOU-GS-2-A	6307342052	13983325	GN-10-NON-RESIDENTIAL
2-35-679-1350	V349N-005220	TOU-GS-2-B CPP	0	0	0
0	0	0	0	0	0
0	0	0	0	0	0

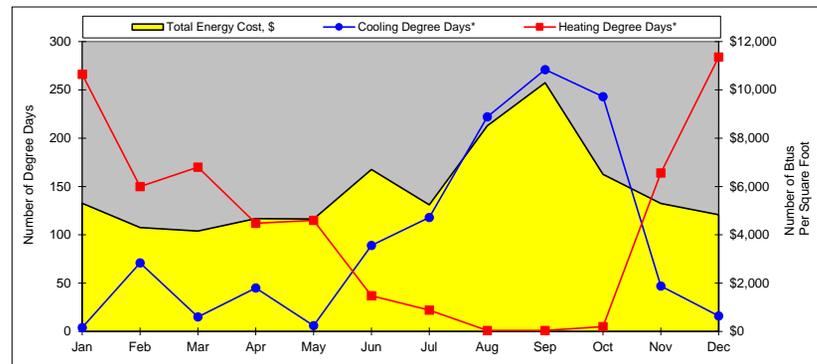
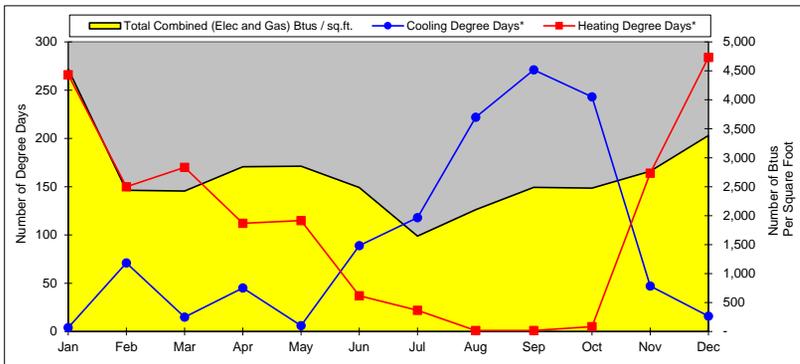
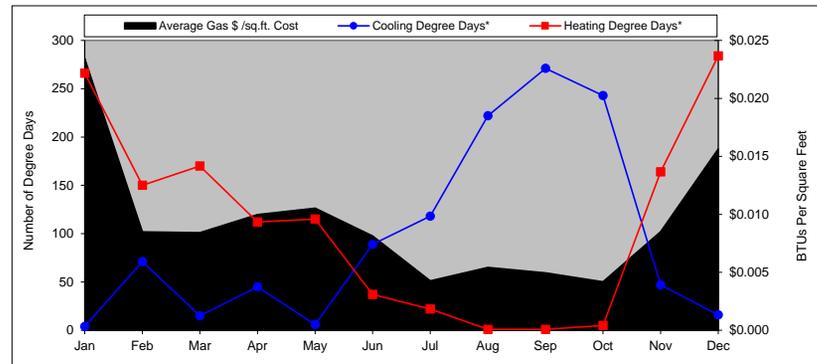
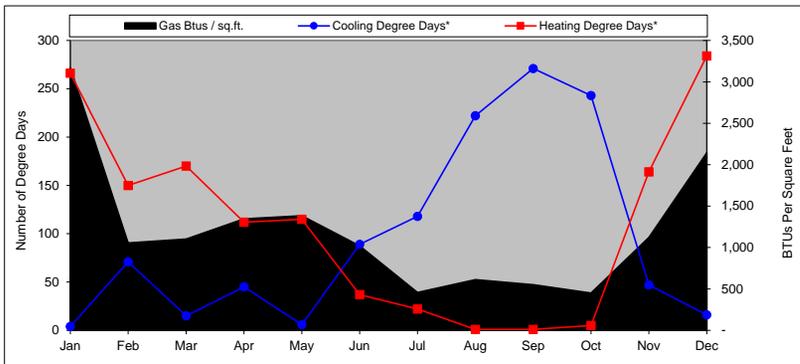
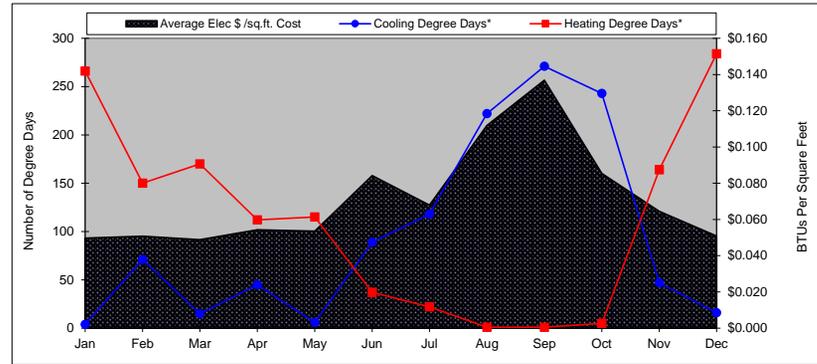
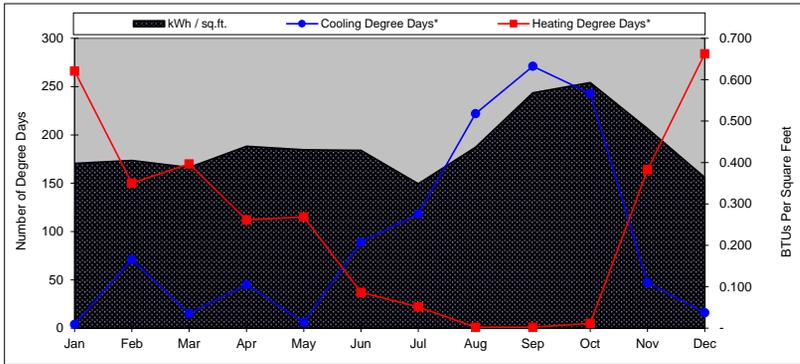
	Jan	Feb	Mar	Apr	May	Jun	Jul	Aug	Sep	Oct	Nov	Dec	TOTAL ANNUAL
Cooling Degree Days*	4	71	15	45	6	89	118	222	271	243	47	16	1,147
Heating Degree Days*	266	150	170	112	115	37	22	1	1	5	164	284	1,327
Days in Billing Period													
electric	42	0	0	0	0	0	30	31	30	30	32	30	225
natural gas	35	30	29	31	30	30	30	31	30	28	30	32	366
<b>Electric Usage</b>													
kWh per Billing Cycle	28,904	29,416	28,179	31,894	31,275	31,167	25,319	31,730	41,267	43,051	35,002	26,433	383,637
\$ for kWh Billed	\$2,260	\$3,687	\$2,094	\$2,374	\$2,327	\$6,116	\$3,161	\$4,683	\$5,857	\$4,124	\$3,284	\$2,597	\$42,564
Max kW Billed	95	98	96	104	102	115	74	140	166	157	106	88	112
\$ for kW Billed	\$1,345	\$0	\$1,451	\$1,571	\$1,563	\$0	\$1,768	\$3,440	\$4,078	\$2,072	\$1,399	\$1,097	\$19,784
Total Electric Cost, \$	\$3,605	\$3,687	\$3,545	\$3,945	\$3,890	\$6,116	\$4,929	\$8,123	\$9,935	\$6,196	\$4,683	\$3,694	\$62,348
Ave. Daily Electric Cost, \$	\$86	#DIV/0!	#DIV/0!	#DIV/0!	#DIV/0!	#DIV/0!	\$164	\$262	\$331	\$207	\$146	\$123	#DIV/0!
Average \$/kWh Cost	\$0.125	\$0.125	\$0.126	\$0.124	\$0.124	\$0.196	\$0.195	\$0.256	\$0.241	\$0.144	\$0.134	\$0.140	\$ 0.163
Average Elec \$ /sq.ft. Cost	\$0.050	\$0.051	\$0.049	\$0.054	\$0.054	\$0.084	\$0.068	\$0.112	\$0.137	\$0.085	\$0.065	\$0.051	\$ 0.859
kWh / sq.ft.	0.398	0.405	0.388	0.439	0.431	0.429	0.349	0.437	0.568	0.593	0.482	0.364	5.28
<b>Natural Gas Usage</b>													
Therms per Billing Cycle	2,301	765	799	977	1,004	740	332	444	399	327	813	1,555	10,456
Total Gas Cost, \$	\$1,701	\$616	\$611	\$724	\$764	\$590	\$310	\$394	\$359	\$304	\$617	\$1,135	\$ 8,125
Ave. Daily Gas Cost, \$	\$49	\$21	\$21	\$23	\$25	\$20	\$10	\$13	\$12	\$11	\$21	\$35	\$ 22
Average \$/therm Cost	\$0.739	\$0.805	\$0.765	\$0.741	\$0.761	\$0.797	\$0.934	\$0.887	\$0.900	\$0.930	\$0.759	\$0.730	\$ 0.777
Average Gas \$ /sq.ft. Cost	\$0.023	\$0.008	\$0.008	\$0.010	\$0.011	\$0.008	\$0.004	\$0.005	\$0.005	\$0.004	\$0.008	\$0.016	\$ 0.112
Gas Btus / sq.ft.	3,170	1,054	1,101	1,346	1,383	1,019	457	612	550	450	1,120	2,142	14,403
<b>Total Energy Usage</b>													
Combined (Elec and Gas) Btus / sq.ft.	4,528	2,437	2,425	2,845	2,853	2,485	1,648	2,103	2,490	2,474	2,765	3,385	32,439
Total Energy Cost, \$	\$5,306	\$4,303	\$4,156	\$4,669	\$4,654	\$6,706	\$5,239	\$8,517	\$10,294	\$6,500	\$5,300	\$4,829	\$70,473
Ave. Energy \$/sq.ft./period	\$0.07	\$0.06	\$0.06	\$0.06	\$0.06	\$0.09	\$0.07	\$0.12	\$0.14	\$0.09	\$0.07	\$0.07	\$0.97

\* Notes:

1) Heating degree days and cooling degree days are based on 65 F.

Customer: Santa Monica-Malibu USD  
 Building: Edison Elementary

Energy Used from: Jul-15  
 to: Jun-16



## Appendix – C

### Lighting Systems Audit





School Distri Santa Monica-Malibu USD - LED Option  
 Address: 0  
 0  
 School: EDISON ELEMENTARY  
 School Addr 0  
 0

LED Option

71.17 35.78 161,055.38 78,120.81 82,934.57 \$ 13,518.34

ORIGINAL AUDIT ID#	INTERIOR/ EXTERIOR	SCHOOL DISTRICT	SCHOOL	ROOM	LIGHTING CODE (EXISTING)	ECM	PROPOSED FIXT QTY	EXIST WATT	PROP WATT	EXIST OPER HRS	PROP OPER HRS	EXISTING KW	PROPOSED KW	EXISTING KWH	PROPOSED KWH	SAVED KWH	ANN SAVINGS
1235	INTERIOR	NTA MONICA-MALIBU	EDISON ELEMENTARY	ADMINISTRATION	T8-4'-32W-6L-EB/PSN-I/O-X	(LED)6L 12T8/4F/850/DIR, 97740 (2) QHE3X32UNV/ISN	3	174	96	2185	2185	0.522	0.288	1140.57	629.28	511.29	\$ 83.34
1236	INTERIOR	NTA MONICA-MALIBU	EDISON ELEMENTARY	ADMINISTRATION	T8-4'-32W-3L-EB/ISN-I/O-X	(LED)3L 12T8/4F/850/DIR, 97740 (1) QHE1X32UNV/ISN AND	11	90	48	2185	2185	0.99	0.528	2163.15	1153.68	1009.47	\$ 164.54
1237	INTERIOR	NTA MONICA-MALIBU	EDISON ELEMENTARY	ADMINISTRATION	CF/4P-TRIP-32W-1L-EB-X-X	(LED)1L 18.5W 4 PIN LED19GX24q-V/840 VERTICAL (RELAM	3	35	19	2185	2185	0.105	0.0555	229.425	121.2675	108.1575	\$ 17.63
1238	INTERIOR	NTA MONICA-MALIBU	EDISON ELEMENTARY	ADMINISTRATION	T8-4'-32W-2L-EB/ISN-X-X	(LED)2L 12T8/4F/850/DIR, 97740 (1) QHE2X32UNV/ISN	1	59	32	2185	2185	0.059	0.032	128.915	69.92	58.995	\$ 9.62
1239	INTERIOR	NTA MONICA-MALIBU	EDISON ELEMENTARY	100	T8-4'-32W-6L-EB/DIM-X-X	(LED)6L 12T8/4F/850/DIR, 97740 (2) QTP3X32T8/UNV/DIM	4	174	96	1816	1816	0.696	0.384	1263.936	697.344	566.592	\$ 92.35
1240	INTERIOR	NTA MONICA-MALIBU	EDISON ELEMENTARY	100	T8-4'-32W-2L-EB/ISN-X-X	(LED)2L 12T8/4F/850/DIR, 97740 (1) QHE2X32UNV/ISN	3	59	32	1816	1816	0.177	0.096	321.432	174.336	147.096	\$ 23.98
1241	INTERIOR	NTA MONICA-MALIBU	EDISON ELEMENTARY	101	T8-4'-32W-6L-EB/DIM-X-X	(LED)6L 12T8/4F/850/DIR, 97740 (2) QTP3X32T8/UNV/DIM	4	174	96	1816	1816	0.696	0.384	1263.936	697.344	566.592	\$ 92.35
1242	INTERIOR	NTA MONICA-MALIBU	EDISON ELEMENTARY	101	T8-4'-32W-2L-EB/ISN-X-X	(LED)2L 12T8/4F/850/DIR, 97740 (1) QHE2X32UNV/ISN	3	59	32	1816	1816	0.177	0.096	321.432	174.336	147.096	\$ 23.98
1243	INTERIOR	NTA MONICA-MALIBU	EDISON ELEMENTARY	102	T8-4'-32W-6L-EB/DIM-X-X	(LED)6L 12T8/4F/850/DIR, 97740 (2) QTP3X32T8/UNV/DIM	4	174	96	1816	1816	0.696	0.384	1263.936	697.344	566.592	\$ 92.35
1244	INTERIOR	NTA MONICA-MALIBU	EDISON ELEMENTARY	102	T8-4'-32W-2L-EB/ISN-X-X	(LED)2L 12T8/4F/850/DIR, 97740 (1) QHE2X32UNV/ISN	3	59	32	1816	1816	0.177	0.096	321.432	174.336	147.096	\$ 23.98
1245	INTERIOR	NTA MONICA-MALIBU	EDISON ELEMENTARY	103	T8-4'-32W-6L-EB/DIM-X-X	(LED)6L 12T8/4F/850/DIR, 97740 (2) QTP3X32T8/UNV/DIM	4	174	96	1816	1816	0.696	0.384	1263.936	697.344	566.592	\$ 92.35
1246	INTERIOR	NTA MONICA-MALIBU	EDISON ELEMENTARY	103	T8-4'-32W-2L-EB/ISN-X-X	(LED)2L 12T8/4F/850/DIR, 97740 (1) QHE2X32UNV/ISN	3	59	32	1816	1816	0.177	0.096	321.432	174.336	147.096	\$ 23.98
1247	INTERIOR	NTA MONICA-MALIBU	EDISON ELEMENTARY	S1	T8-4'-32W-2L-EB/ISN-X-X	(LED)2L 12T8/4F/850/DIR, 97740 (1) QHE2X32UNV/ISN	7	59	32	1816	1816	0.413	0.224	750.008	406.784	343.224	\$ 55.95
1248	INTERIOR	NTA MONICA-MALIBU	EDISON ELEMENTARY	STAFF RESTROOM	T8-4'-32W-2L-EB/ISN-X-X	(LED)2L 12T8/4F/850/DIR, 97740 (1) QHE2X32UNV/ISN	1	59	32	1816	1816	0.059	0.032	107.144	58.112	49.032	\$ 7.99
1249	INTERIOR	NTA MONICA-MALIBU	EDISON ELEMENTARY	STAFF RESTROOM	CF/4P-TRIP-32W-1L-EB-X-X	(LED)1L 18.5W 4 PIN LED19GX24q-V/840 VERTICAL (RELAM	1	35	19	2185	2185	0.035	0.0185	63.56	33.596	29.964	\$ 4.88
1250	INTERIOR	NTA MONICA-MALIBU	EDISON ELEMENTARY	M2	T8-4'-32W-2L-EB/ISN-X-X	(LED)2L 12T8/4F/850/DIR, 97740 (1) QHE2X32UNV/ISN	2	59	32	1816	1816	0.118	0.064	214.288	116.224	98.064	\$ 15.98
1251	INTERIOR	NTA MONICA-MALIBU	EDISON ELEMENTARY	M3	T8-4'-32W-3L-EB/ISN-X-X	(LED)3L 12T8/4F/850/DIR, 97740 (1) QHE3X32UNV/ISN	1	87	48	1816	1816	0.087	0.048	157.992	87.168	70.824	\$ 11.54
1252	INTERIOR	NTA MONICA-MALIBU	EDISON ELEMENTARY	104	T8-4'-32W-6L-EB/DIM-X-X	(LED)6L 12T8/4F/850/DIR, 97740 (2) QTP3X32T8/UNV/DIM	4	174	96	1816	1816	0.696	0.384	1263.936	697.344	566.592	\$ 92.35
1253	INTERIOR	NTA MONICA-MALIBU	EDISON ELEMENTARY	104	T8-4'-32W-2L-EB/ISN-X-X	(LED)2L 12T8/4F/850/DIR, 97740 (1) QHE2X32UNV/ISN	3	59	32	1816	1816	0.177	0.096	321.432	174.336	147.096	\$ 23.98
1254	INTERIOR	NTA MONICA-MALIBU	EDISON ELEMENTARY	105	T8-4'-32W-6L-EB/DIM-X-X	(LED)6L 12T8/4F/850/DIR, 97740 (2) QTP3X32T8/UNV/DIM	4	174	96	1816	1816	0.696	0.384	1263.936	697.344	566.592	\$ 92.35
1255	INTERIOR	NTA MONICA-MALIBU	EDISON ELEMENTARY	106	T8-4'-32W-6L-EB/DIM-X-X	(LED)6L 12T8/4F/850/DIR, 97740 (2) QTP3X32T8/UNV/DIM	4	174	96	1816	1816	0.696	0.384	1263.936	697.344	566.592	\$ 92.35
1256	INTERIOR	NTA MONICA-MALIBU	EDISON ELEMENTARY	107	T8-4'-32W-6L-EB/DIM-X-X	(LED)6L 12T8/4F/850/DIR, 97740 (2) QTP3X32T8/UNV/DIM	4	174	96	1816	1816	0.696	0.384	1263.936	697.344	566.592	\$ 92.35
1257	INTERIOR	NTA MONICA-MALIBU	EDISON ELEMENTARY	105	T8-4'-32W-2L-EB/ISN-X-X	(LED)2L 12T8/4F/850/DIR, 97740 (1) QHE2X32UNV/ISN	3	59	32	1816	1816	0.177	0.096	321.432	174.336	147.096	\$ 23.98
1258	INTERIOR	NTA MONICA-MALIBU	EDISON ELEMENTARY	106	T8-4'-32W-2L-EB/ISN-X-X	(LED)2L 12T8/4F/850/DIR, 97740 (1) QHE2X32UNV/ISN	3	59	32	1816	1816	0.177	0.096	321.432	174.336	147.096	\$ 23.98
1259	INTERIOR	NTA MONICA-MALIBU	EDISON ELEMENTARY	107	T8-4'-32W-2L-EB/ISN-X-X	(LED)2L 12T8/4F/850/DIR, 97740 (1) QHE2X32UNV/ISN	3	59	32	1816	1816	0.177	0.096	321.432	174.336	147.096	\$ 23.98
1260	INTERIOR	NTA MONICA-MALIBU	EDISON ELEMENTARY	QUAD RESTROOMS	T8-4'-32W-2L-EB/ISN-X-X	(LED)2L 12T8/4F/850/DIR, 97740 (1) QHE2X32UNV/ISN	6	59	32	1816	1816	0.354	0.192	642.864	348.672	294.192	\$ 47.95
1261	INTERIOR	NTA MONICA-MALIBU	EDISON ELEMENTARY	M4 RISER	T8-4'-32W-2L-EB/ISN-X-X	(LED)2L 12T8/4F/850/DIR, 97740 (1) QHE2X32UNV/ISN	1	59	32	400	400	0.059	0.032	23.6	12.8	10.8	\$ 1.76
1262	INTERIOR	NTA MONICA-MALIBU	EDISON ELEMENTARY	S3 RISER	T8-4'-32W-2L-EB/ISN-X-X	(LED)2L 12T8/4F/850/DIR, 97740 (1) QHE2X32UNV/ISN	5	59	32	400	400	0.295	0.16	118	64	54	\$ 8.80
1263	INTERIOR	NTA MONICA-MALIBU	EDISON ELEMENTARY	113	T8-4'-32W-6L-EB/DIM-X-X	(LED)6L 12T8/4F/850/DIR, 97740 (2) QTP3X32T8/UNV/DIM	4	174	96	1816	1816	0.696	0.384	1263.936	697.344	566.592	\$ 92.35
1264	INTERIOR	NTA MONICA-MALIBU	EDISON ELEMENTARY	113	T8-4'-32W-3L-EB/ISN-I/O-X	(LED)3L 12T8/4F/850/DIR, 97740 (1) QHE1X32UNV/ISN AND	2	90	48	1816	1816	0.18	0.096	326.88	174.336	152.544	\$ 24.86
1265	INTERIOR	NTA MONICA-MALIBU	EDISON ELEMENTARY	113	T8-4'-32W-2L-EB/ISN-X-X	(LED)2L 12T8/4F/850/DIR, 97740 (1) QHE2X32UNV/ISN	3	59	32	1816	1816	0.177	0.096	321.432	174.336	147.096	\$ 23.98
1266	INTERIOR	NTA MONICA-MALIBU	EDISON ELEMENTARY	113	T8-4'-32W-3L-EB/ISN-X-X	(LED)3L 12T8/4F/850/DIR, 97740 (1) QHE3X32UNV/ISN	1	87	48	1816	1816	0.087	0.048	157.992	87.168	70.824	\$ 11.54
1267	INTERIOR	NTA MONICA-MALIBU	EDISON ELEMENTARY	113	T8-4'-32W-2L-EB/ISN-X-X	(LED)2L 12T8/4F/850/DIR, 97740 (1) QHE2X32UNV/ISN	2	59	32	1816	1816	0.118	0.064	214.288	116.224	98.064	\$ 15.98
1268	INTERIOR	NTA MONICA-MALIBU	EDISON ELEMENTARY	WORKROOM	T8-4'-32W-6L-EB/PSN-I/O-X	(LED)6L 12T8/4F/850/DIR, 97740 (2) QHE3X32UNV/ISN	2	174	96	1816	1816	0.348	0.192	631.968	348.672	283.296	\$ 46.18
1269	INTERIOR	NTA MONICA-MALIBU	EDISON ELEMENTARY	112	T8-4'-32W-6L-EB/DIM-X-X	(LED)6L 12T8/4F/850/DIR, 97740 (2) QTP3X32T8/UNV/DIM	4	174	96	1816	1816	0.696	0.384	1263.936	697.344	566.592	\$ 92.35
1270	INTERIOR	NTA MONICA-MALIBU	EDISON ELEMENTARY	112	T8-4'-32W-2L-EB/ISN-X-X	(LED)2L 12T8/4F/850/DIR, 97740 (1) QHE2X32UNV/ISN	3	59	32	1816	1816	0.177	0.096	321.432	174.336	147.096	\$ 23.98
1271	INTERIOR	NTA MONICA-MALIBU	EDISON ELEMENTARY	111	T8-4'-32W-6L-EB/DIM-X-X	(LED)6L 12T8/4F/850/DIR, 97740 (2) QTP3X32T8/UNV/DIM	4	174	96	1816	1816	0.696	0.384	1263.936	697.344	566.592	\$ 92.35
1272	INTERIOR	NTA MONICA-MALIBU	EDISON ELEMENTARY	111	T8-4'-32W-3L-EB/ISN-I/O-X	(LED)3L 12T8/4F/850/DIR, 97740 (1) QHE1X32UNV/ISN AND	2	90	48	1816	1816	0.18	0.096	326.88	174.336	152.544	\$ 24.86
1273	INTERIOR	NTA MONICA-MALIBU	EDISON ELEMENTARY	111	T8-4'-32W-2L-EB/ISN-X-X	(LED)2L 12T8/4F/850/DIR, 97740 (1) QHE2X32UNV/ISN	3	59	32	1816	1816	0.177	0.096	321.432	174.336	147.096	\$ 23.98
1274	INTERIOR	NTA MONICA-MALIBU	EDISON ELEMENTARY	111	T8-4'-32W-2L-EB/ISN-X-X	(LED)2L 12T8/4F/850/DIR, 97740 (1) QHE2X32UNV/ISN	2	59	32	1816	1816	0.118	0.064	214.288	116.224	98.064	\$ 15.98
1275	INTERIOR	NTA MONICA-MALIBU	EDISON ELEMENTARY	111	T8-4'-32W-2L-EB/ISN-X-X	(LED)2L 12T8/4F/850/DIR, 97740 (1) QHE2X32UNV/ISN	2	59	32	1816	1816	0.118	0.064	214.288	116.224	98.064	\$ 15.98
1276	INTERIOR	NTA MONICA-MALIBU	EDISON ELEMENTARY	WORKROOM	T8-4'-32W-6L-EB/PSN-I/O-X	(LED)6L 12T8/4F/850/DIR, 97740 (2) QHE3X32UNV/ISN	1	174	96	1816	1816	0.174	0.096	315.984	174.336	141.648	\$ 23.09
1277	INTERIOR	NTA MONICA-MALIBU	EDISON ELEMENTARY	110	T8-4'-32W-6L-EB/DIM-X-X	(LED)6L 12T8/4F/850/DIR, 97740 (2) QTP3X32T8/UNV/DIM	4	174	96	1816	1816	0.696	0.384	1263.936	697.344	566.592	\$ 92.35
1278	INTERIOR	NTA MONICA-MALIBU	EDISON ELEMENTARY	110	T8-4'-32W-3L-EB/ISN-I/O-X	(LED)3L 12T8/4F/850/DIR, 97740 (1) QHE1X32UNV/ISN AND	2	90	48	1816	1816	0.18	0.096	326.88	174.336	152.544	\$ 24.86
1279	INTERIOR	NTA MONICA-MALIBU	EDISON ELEMENTARY	110	T8-4'-32W-2L-EB/ISN-X-X	(LED)2L 12T8/4F/850/DIR, 97740 (1) QHE2X32UNV/ISN	3	59	32	1816	1816	0.177	0.096	321.432	174.336	147.096	\$ 23.98
1280	INTERIOR	NTA MONICA-MALIBU	EDISON ELEMENTARY	110	T8-4'-32W-2L-EB/ISN-X-X	(LED)2L 12T8/4F/850/DIR, 97740 (1) QHE2X32UNV/ISN	1	59	32	1816	1816	0.059	0.032	107.144	58.112	49.032	\$ 7.99
1281	INTERIOR	NTA MONICA-MALIBU	EDISON ELEMENTARY	109	T8-4'-32W-6L-EB/DIM-X-X	(LED)6L 12T8/4F/850/DIR, 97740 (2) QTP3X32T8/UNV/DIM	4	174	96	1816	1816	0.696	0.384	1263.936	697.344	566.592	\$ 92.35
1282	INTERIOR	NTA MONICA-MALIBU	EDISON ELEMENTARY	109	T8-4'-32W-2L-EB/ISN-X-X	(LED)2L 12T8/4F/850/DIR, 97740 (1) QHE2X32UNV/ISN	3	59	32	1816	1816	0.177	0.096	321.432	174.336	147.096	\$ 23.98
1283	INTERIOR	NTA MONICA-MALIBU	EDISON ELEMENTARY	108	T8-4'-32W-6L-EB/DIM-X-X	(LED)6L 12T8/4F/850/DIR, 97740 (2) QTP3X32T8/UNV/DIM	4	174	96	1816	1816	0.696	0.384	1263.936	697.344	566.592	\$ 92.35
1284	INTERIOR	NTA MONICA-MALIBU	EDISON ELEMENTARY	108	T8-4'-32W-2L-EB/ISN-X-X	(LED)2L 12T8/4F/850/DIR, 97740 (1) QHE2X32UNV/ISN	2	59	32	1816	1816	0.118	0.064	214.288	116.224	98.064	\$ 15.98
1285	INTERIOR	NTA MONICA-MALIBU	EDISON ELEMENTARY	108	T8-4'-32W-1L-EB/ISN-X-X	(LED)1L 12T8/4F/850/DIR, 97740 (1) QHE2X32UNV/ISN	1	31	16	1816	1816	0.031	0.016	56.296	29.056	27.24	\$ 4.44
1286	INTERIOR	NTA MONICA-MALIBU	EDISON ELEMENTARY	304	T8-4'-32W-6L-EB/DIM-X-X	(LED)6L 12T8/4F/850/DIR, 97740 (2) QTP3X32T8/UNV/DIM	2	174	96	1816	1816	0.348	0.192	631.968	348.672	283.296	\$ 46.18
1287	INTERIOR	NTA MONICA-MALIBU	EDISON ELEMENTARY	305	T8-4'-32W-3L-EB/ISN-I/O-X	(LED)3L 12T8/4F/850/DIR, 97740 (1) QHE1X32UNV/ISN AND	2	90	48	1816	1816	0.18	0.096	326.88	174.336	152.544	\$ 24.86
1288	INTERIOR	NTA MONICA-MALIBU	EDISON ELEMENTARY	306	T8-4'-32W-3L-EB/ISN-I/O-X	(LED)3L 12T8/4F/850/DIR, 97740 (1) QHE1X32UNV/ISN AND	1	90	48	1816	1816						

1316	INTERIOR	NTA MONICA-MALIBU	EDISON ELEMENTARY	321	T8-4'-32W-2L-EB/ISN-X-X	(LED)2L 12T8/4F/850/DIR, 97740 (1) QHE2X32UNV/ISN	2	59	32	1816	1816	0.118	0.064	214.288	116.224	98.064	15.98	
1317	INTERIOR	NTA MONICA-MALIBU	EDISON ELEMENTARY	320	T8-4'-32W-3L-EB/ISN-I/O-X	(LED)3L 12T8/4F/850/DIR, 97740 (1) QHE1X32UNV/ISN AND	2	90	48	1816	1816	0.18	0.096	326.88	174.336	152.544	24.86	
1318	INTERIOR	NTA MONICA-MALIBU	EDISON ELEMENTARY	320	T8-4'-32W-2L-EB/ISN-X-X	(LED)2L 12T8/4F/850/DIR, 97740 (1) QHE2X32UNV/ISN	2	59	32	1816	1816	0.118	0.064	214.288	116.224	98.064	15.98	
1319	INTERIOR	NTA MONICA-MALIBU	EDISON ELEMENTARY	319	T8-4'-32W-6L-EB/ISN-X-X	(LED)6L 12T8/4F/850/DIR, 97740 (2) QHE3X32UNV/ISN	2	174	96	1816	1816	0.348	0.192	631.968	348.672	283.296	46.18	
1320	INTERIOR	NTA MONICA-MALIBU	EDISON ELEMENTARY	319	T8-4'-32W-3L-EB/ISN-X-X	(LED)3L 12T8/4F/850/DIR, 97740 (1) QHE3X32UNV/ISN	2	87	48	1816	1816	0.174	0.096	315.984	174.336	141.648	23.09	
1321	INTERIOR	NTA MONICA-MALIBU	EDISON ELEMENTARY	322	T8-4'-32W-6L-EB/ISN-X-X	(LED)6L 12T8/4F/850/DIR, 97740 (2) QHE3X32UNV/ISN	2	174	96	1816	1816	0.348	0.192	631.968	348.672	283.296	46.18	
1322	INTERIOR	NTA MONICA-MALIBU	EDISON ELEMENTARY	322	T8-4'-32W-3L-EB/ISN-X-X	(LED)3L 12T8/4F/850/DIR, 97740 (1) QHE3X32UNV/ISN	2	87	48	1816	1816	0.174	0.096	315.984	174.336	141.648	23.09	
1323	INTERIOR	NTA MONICA-MALIBU	EDISON ELEMENTARY	322	T8-4'-32W-3L-EB/ISN-I/O-X	(LED)3L 12T8/4F/850/DIR, 97740 (1) QHE1X32UNV/ISN AND	2	90	48	1816	1816	0.18	0.096	326.88	174.336	152.544	24.86	
1324	INTERIOR	NTA MONICA-MALIBU	EDISON ELEMENTARY	317	T8-4'-32W-3L-EB/ISN-I/O-X	(LED)3L 12T8/4F/850/DIR, 97740 (1) QHE1X32UNV/ISN AND	1	90	48	1816	1816	0.09	0.048	163.44	87.168	76.272	12.43	
1325	INTERIOR	NTA MONICA-MALIBU	EDISON ELEMENTARY	317	T8-4'-32W-3L-EB/ISN-X-X	(LED)3L 12T8/4F/850/DIR, 97740 (1) QHE3X32UNV/ISN	1	87	48	1816	1816	0.087	0.048	157.992	87.168	70.824	11.54	
1326	INTERIOR	NTA MONICA-MALIBU	EDISON ELEMENTARY	318	T8-4'-32W-3L-EB/ISN-I/O-X	(LED)3L 12T8/4F/850/DIR, 97740 (1) QHE1X32UNV/ISN AND	1	90	48	1816	1816	0.09	0.048	163.44	87.168	76.272	12.43	
1327	INTERIOR	NTA MONICA-MALIBU	EDISON ELEMENTARY	318	T8-4'-32W-2L-EB/ISN-X-X	(LED)2L 12T8/4F/850/DIR, 97740 (1) QHE2X32UNV/ISN	1	59	32	1816	1816	0.059	0.032	107.144	58.112	49.032	7.99	
1328	INTERIOR	NTA MONICA-MALIBU	EDISON ELEMENTARY	316	T8-4'-32W-6L-EB/PSN-I/O-X	(LED)6L 12T8/4F/850/DIR, 97740 (2) QHE3X32UNV/ISN	2	174	96	1816	1816	0.348	0.192	631.968	348.672	283.296	46.18	
1329	INTERIOR	NTA MONICA-MALIBU	EDISON ELEMENTARY	MULTI PURPOSE	CF/4P-TRIP-42W-8L-EB-X-X	(LED)NEW 1ST SOURCE 148W 2' HIGHBAY W/ WIREGUARD	11	368	148	1886	1886	1.628	0.408	7634.528	3070.408	4564.12	743.95	
1330	INTERIOR	NTA MONICA-MALIBU	EDISON ELEMENTARY	MULTI PURPOSE	CF/4P-TRIP-42W-2L-EB-X-X	(LED)NEW INFINILUX 12X12 SURFACE CANOPY CLSD-XX2	5	92	23	1886	1886	0.46	0.115	867.56	216.89	650.67	106.06	
1331	INTERIOR	NTA MONICA-MALIBU	EDISON ELEMENTARY	MULTI PURPOSE	CF/4P-TRIP-42W-2L-EB-X-X	(LED)NEW INFINILUX 12X12 SURFACE CANOPY CLSD-XX2	5	92	23	1886	1886	0.552	0.138	1041.072	260.268	780.804	127.27	
1332	INTERIOR	NTA MONICA-MALIBU	EDISON ELEMENTARY	MULTI PURPOSE	T8-4'-32W-6L-EB/DIM-X-X	(LED)6L 12T8/4F/850/DIR, 97740 (2) QTP3X32T8/UNV/DIM	7	174	96	1886	1886	1.218	0.672	2297.148	1267.392	1029.756	167.85	
1333	INTERIOR	NTA MONICA-MALIBU	EDISON ELEMENTARY	MULTI PURPOSE	T8-4'-32W-3L-EB/DIM-X-X	(LED)3L 12T8/4F/850/DIR, 97740 (1) QTP3X32T8/UNV/DIM	4	87	48	1886	1886	0.087	0.048	164.082	90.528	73.554	11.99	
1334	INTERIOR	NTA MONICA-MALIBU	EDISON ELEMENTARY	MULTI PURPOSE	T8-4'-32W-2L-EB/ISN-X-X	(LED)2L 12T8/4F/850/DIR, 97740 (1) QHE2X32UNV/ISN	1	59	32	1886	1886	0.236	0.128	445.096	241.408	203.688	33.20	
1335	INTERIOR	NTA MONICA-MALIBU	EDISON ELEMENTARY	MULTI PURPOSE	T8-4'-32W-3L-EB/ISN-X-X	(LED)3L 12T8/4F/850/DIR, 97740 (1) QHE3X32UNV/ISN	12	87	48	1886	1886	1.044	0.576	1968.984	1086.336	882.648	143.87	
1336	INTERIOR	NTA MONICA-MALIBU	EDISON ELEMENTARY	MULTI PURPOSE	CF/4P-TRIP-32W-1L-EB-X-X	(LED)1L 18.5W 4 PIN LED19GX24q-V/840 VERTICAL (RELAM	1	35	19	1886	1886	0.035	0.0185	66.01	34.891	31.119	5.07	
1337	INTERIOR	NTA MONICA-MALIBU	EDISON ELEMENTARY	MULTI PURPOSE	T8-4'-32W-2L-EB/ISN-X-X	(LED)2L 12T8/4F/850/DIR, 97740 (1) QHE2X32UNV/ISN	2	59	32	1816	1816	0.118	0.064	214.288	116.224	98.064	15.98	
1338	INTERIOR	NTA MONICA-MALIBU	EDISON ELEMENTARY		406 T8-4'-32W-6L-EB/ISN-X-X	(LED)6L 12T8/4F/850/DIR, 97740 (2) QHE3X32UNV/ISN	4	174	96	1816	1816	0.696	0.384	1263.936	697.344	566.592	92.35	
1339	INTERIOR	NTA MONICA-MALIBU	EDISON ELEMENTARY		406 CF/4P-TRIP-32W-2L-EB-X-X	(LED)2L 18.5W 4 PIN LED19GX24q-H/840 HORIZONTAL (REL	2	70	37	1816	1816	0.14	0.074	254.24	134.384	119.856	19.54	
1340	INTERIOR	NTA MONICA-MALIBU	EDISON ELEMENTARY		406 T8-4'-32W-2L-EB/ISN-X-X	(LED)2L 12T8/4F/850/DIR, 97740 (1) QHE2X32UNV/ISN	3	59	32	1816	1816	0.177	0.096	321.432	174.336	147.096	23.98	
1341	INTERIOR	NTA MONICA-MALIBU	EDISON ELEMENTARY	MUSIC		T8-4'-32W-2L-EB/ISN-X-X	(LED)2L 12T8/4F/850/DIR, 97740 (1) QHE2X32UNV/ISN	4	59	32	1816	1816	0.236	0.128	428.576	232.448	196.128	31.97
1342	INTERIOR	NTA MONICA-MALIBU	EDISON ELEMENTARY		410 T8-4'-32W-2L-EB/ISN-X-X	(LED)2L 12T8/4F/850/DIR, 97740 (1) QHE2X32UNV/ISN	4	59	32	1816	1816	0.236	0.128	428.576	232.448	196.128	31.97	
1343	INTERIOR	NTA MONICA-MALIBU	EDISON ELEMENTARY		412 T8-4'-32W-3L-EB/ISN-I/O-X	(LED)3L 12T8/4F/850/DIR, 97740 (1) QHE1X32UNV/ISN AND	1	90	48	1816	1816	0.09	0.048	163.44	87.168	76.272	12.43	
1344	INTERIOR	NTA MONICA-MALIBU	EDISON ELEMENTARY		411 T8-4'-32W-3L-EB/ISN-I/O-X	(LED)3L 12T8/4F/850/DIR, 97740 (1) QHE1X32UNV/ISN AND	1	90	48	1816	1816	0.09	0.048	163.44	87.168	76.272	12.43	
1345	INTERIOR	NTA MONICA-MALIBU	EDISON ELEMENTARY	400 RESTROOMS		T8-4'-32W-2L-EB/ISN-X-X	(LED)2L 12T8/4F/850/DIR, 97740 (1) QHE2X32UNV/ISN	6	59	32	1816	1816	0.354	0.192	642.864	348.672	294.192	47.95
1346	INTERIOR	NTA MONICA-MALIBU	EDISON ELEMENTARY	400 RESTROOMS		T8-4'-32W-2L-EB/ISN-X-X	(LED)2L 12T8/4F/850/DIR, 97740 (1) QHE2X32UNV/ISN	4	59	32	1816	1816	0.236	0.128	428.576	232.448	196.128	31.97
1347	INTERIOR	NTA MONICA-MALIBU	EDISON ELEMENTARY		207 T8-4'-32W-6L-EB/DIM-X-X	(LED)6L 12T8/4F/850/DIR, 97740 (2) QTP3X32T8/UNV/DIM	4	174	96	1816	1816	0.696	0.384	1263.936	697.344	566.592	92.35	
1348	INTERIOR	NTA MONICA-MALIBU	EDISON ELEMENTARY		207 T8-4'-32W-2L-EB/ISN-X-X	(LED)2L 12T8/4F/850/DIR, 97740 (1) QHE2X32UNV/ISN	2	59	32	1816	1816	0.118	0.064	214.288	116.224	98.064	15.98	
1349	INTERIOR	NTA MONICA-MALIBU	EDISON ELEMENTARY		207 T8-4'-32W-1L-EB/ISN-X-X	(LED)1L 12T8/4F/850/DIR, 97740 (1) QHE2X32UNV/ISN	1	31	16	1816	1816	0.031	0.016	56.296	29.056	27.24	4.44	
1350	INTERIOR	NTA MONICA-MALIBU	EDISON ELEMENTARY		206 T8-4'-32W-6L-EB/DIM-X-X	(LED)6L 12T8/4F/850/DIR, 97740 (2) QTP3X32T8/UNV/DIM	4	174	96	1816	1816	0.696	0.384	1263.936	697.344	566.592	92.35	
1351	INTERIOR	NTA MONICA-MALIBU	EDISON ELEMENTARY		206 T8-4'-32W-2L-EB/ISN-X-X	(LED)2L 12T8/4F/850/DIR, 97740 (1) QHE2X32UNV/ISN	2	59	32	1816	1816	0.118	0.064	214.288	116.224	98.064	15.98	
1352	INTERIOR	NTA MONICA-MALIBU	EDISON ELEMENTARY		206 T8-4'-32W-1L-EB/ISN-X-X	(LED)1L 12T8/4F/850/DIR, 97740 (1) QHE2X32UNV/ISN	1	31	16	1816	1816	0.031	0.016	56.296	29.056	27.24	4.44	
1353	INTERIOR	NTA MONICA-MALIBU	EDISON ELEMENTARY		208 T8-4'-32W-6L-EB/DIM-X-X	(LED)6L 12T8/4F/850/DIR, 97740 (2) QTP3X32T8/UNV/DIM	4	174	96	1816	1816	0.696	0.384	1263.936	697.344	566.592	92.35	
1354	INTERIOR	NTA MONICA-MALIBU	EDISON ELEMENTARY		208 T8-4'-32W-2L-EB/ISN-X-X	(LED)2L 12T8/4F/850/DIR, 97740 (1) QHE2X32UNV/ISN	2	59	32	1816	1816	0.118	0.064	214.288	116.224	98.064	15.98	
1355	INTERIOR	NTA MONICA-MALIBU	EDISON ELEMENTARY		208 T8-4'-32W-1L-EB/ISN-X-X	(LED)1L 12T8/4F/850/DIR, 97740 (1) QHE2X32UNV/ISN	1	31	16	1816	1816	0.031	0.016	56.296	29.056	27.24	4.44	
1356	INTERIOR	NTA MONICA-MALIBU	EDISON ELEMENTARY	S5		T8-4'-32W-2L-EB/ISN-X-X	(LED)2L 12T8/4F/850/DIR, 97740 (1) QHE2X32UNV/ISN	1	59	32	1816	1816	0.059	0.032	107.144	58.112	49.032	7.99
1357	INTERIOR	NTA MONICA-MALIBU	EDISON ELEMENTARY	M5		T8-4'-32W-2L-EB/ISN-X-X	(LED)2L 12T8/4F/850/DIR, 97740 (1) QHE2X32UNV/ISN	1	59	32	1816	1816	0.059	0.032	107.144	58.112	49.032	7.99
1358	INTERIOR	NTA MONICA-MALIBU	EDISON ELEMENTARY	M6		T8-4'-32W-2L-EB/ISN-X-X	(LED)2L 12T8/4F/850/DIR, 97740 (1) QHE2X32UNV/ISN	1	59	32	1816	1816	0.059	0.032	107.144	58.112	49.032	7.99
1359	INTERIOR	NTA MONICA-MALIBU	EDISON ELEMENTARY		209 T8-4'-32W-6L-EB/DIM-X-X	(LED)6L 12T8/4F/850/DIR, 97740 (2) QTP3X32T8/UNV/DIM	4	174	96	1816	1816	0.696	0.384	1263.936	697.344	566.592	92.35	
1360	INTERIOR	NTA MONICA-MALIBU	EDISON ELEMENTARY		209 T8-4'-32W-2L-EB/ISN-X-X	(LED)2L 12T8/4F/850/DIR, 97740 (1) QHE2X32UNV/ISN	2	59	32	1816	1816	0.118	0.064	214.288	116.224	98.064	15.98	
1361	INTERIOR	NTA MONICA-MALIBU	EDISON ELEMENTARY		209 T8-4'-32W-1L-EB/ISN-X-X	(LED)1L 12T8/4F/850/DIR, 97740 (1) QHE2X32UNV/ISN	1	31	16	1816	1816	0.031	0.016	56.296	29.056	27.24	4.44	
1362	INTERIOR	NTA MONICA-MALIBU	EDISON ELEMENTARY		209 T8-4'-32W-2L-EB/ISN-X-X	(LED)2L 12T8/4F/850/DIR, 97740 (1) QHE2X32UNV/ISN	1	59	32	1816	1816	0.059	0.032	107.144	58.112	49.032	7.99	
1363	INTERIOR	NTA MONICA-MALIBU	EDISON ELEMENTARY		210 T8-4'-32W-6L-EB/DIM-X-X	(LED)6L 12T8/4F/850/DIR, 97740 (2) QTP3X32T8/UNV/DIM	4	174	96	1816	1816	0.696	0.384	1263.936	697.344	566.592	92.35	
1364	INTERIOR	NTA MONICA-MALIBU	EDISON ELEMENTARY		210 T8-4'-32W-2L-EB/ISN-X-X	(LED)2L 12T8/4F/850/DIR, 97740 (1) QHE2X32UNV/ISN	2	59	32	1816	1816	0.118	0.064	214.288	116.224	98.064	15.98	
1365	INTERIOR	NTA MONICA-MALIBU	EDISON ELEMENTARY		210 T8-4'-32W-1L-EB/ISN-X-X	(LED)1L 12T8/4F/850/DIR, 97740 (1) QHE2X32UNV/ISN	1	31	16	1816	1816	0.031	0.016	56.296	29.056	27.24	4.44	
1366	INTERIOR	NTA MONICA-MALIBU	EDISON ELEMENTARY		211 T8-4'-32W-6L-EB/DIM-X-X	(LED)6L 12T8/4F/850/DIR, 97740 (2) QTP3X32T8/UNV/DIM	4	174	96	1816	1816	0.696	0.384	1263.936	697.344	566.592	92.35	
1367	INTERIOR	NTA MONICA-MALIBU	EDISON ELEMENTARY		211 T8-4'-32W-2L-EB/ISN-X-X	(LED)2L 12T8/4F/850/DIR, 97740 (1) QHE2X32UNV/ISN	3	59	32	1816	1816	0.177	0.096	321.432	174.336	147.096	23.98	
1368	INTERIOR	NTA MONICA-MALIBU	EDISON ELEMENTARY		205 T8-4'-32W-6L-EB/DIM-X-X	(LED)6L 12T8/4F/850/DIR, 97740 (2) QTP3X32T8/UNV/DIM	4	174	96	1816	1816	0.696	0.384	1263.936	697.344	566.592	92.35	
1369	INTERIOR	NTA MONICA-MALIBU	EDISON ELEMENTARY		205 T8-4'-32W-2L-EB/ISN-X-X	(LED)2L 12T8/4F/850/DIR, 97740 (1) QHE2X32UNV/ISN	3	59	32	1816	1816	0.177	0.096	321.432	174.336	147.096	23.98	
1370	INTERIOR	NTA MONICA-MALIBU	EDISON ELEMENTARY		204 T8-4'-32W-6L-EB/DIM-X-X	(LED)6L 12T8/4F/850/DIR, 97740 (2) QTP3X32T8/UNV/DIM	4	174	96	1816	1816	0.696	0.384	1263.936	697.344	566.592	92.35	
1371	INTERIOR	NTA MONICA-MALIBU	EDISON ELEMENTARY		204 T8-4'-32W-2L-EB/ISN-X-X	(LED)2L 12T8/4F/850/DIR, 97740 (1) QHE2X32UNV/ISN	3	59	32	1816	1816	0.177	0.096	321.432	174.336	147.096	23.98	
1372	INTERIOR	NTA MONICA-MALIBU																