# NV5

# MONITORING AND CONTRACTOR OBSERVATION DURING ASBESTOS RELATED WORK

Rogers Elementary School HVAC Project

September 13, 2021

Prepared For:

Santa Monica-Malibu Unified School District 2828 West 4<sup>th</sup> Street Santa Monica, CA 90405



N | V | 5

NV5 – Alta Environmental 3777 Long Beach Blvd, Annex Building Long Beach, CA 90807 Phone: 562.495.5777

PROJECT NUMBER: SMSD-21-10235

# N|V|5

#### TABLE OF CONTENTS

1.0	Introduction	
2.0	Scope Of Services	
2.1 2.2	Alta Monitoring And Sampling	
3.0	Field And Analytical Methodology6	
3.1	Asbestos Fiber Concentrations6	
4.0	Monitoring And Results	
4.1	Monitoring6	
5.0	Results7	
5.1	Air Sample Results	
-	Air Sample Results	
-		
5.	1.1 Asbestos Fiber Concentrations	
5. 5.2	1.1       Asbestos Fiber Concentrations	

#### Appendices

Appendix A: Abatement Work Plan Appendix B: Daily Field Reports Appendix C: Perimeter and Clearance Air Sampling Data Sheets and Results Appendix D: Employee Certifications

Appendix E: Contractor Closeout Documents

# N | V | 5

# Acronyms

ACM	Asbestos-Containing Material
ACCM	Asbestos-Containing Construction Material
LBP	Lead-Based Paint
LCP	Lead-Containing Paint
РСВ	Polychlorinated Biphenyl
PLM	Phase Light Microscopy
XRF	X-ray Fluorescence
HVAC	Heating, Air Conditioning, and Ventilation
CAC	Certified Asbestos Consultant
Cal/OSHA	California Occupational Safety and Health
CDPH	California Department of Public Health
AHERA	Asbestos Hazard Emergency Response Act
ASHARA	Asbestos School Hazard Abatement Reauthorization Act
USEPA	United States Environmental Protection Agency
NVLAP	National Voluntary Laboratory Accreditation Program
HUD	Housing and Urban Development
CFR	Code of Federal Regulations
CCR	California Code of Regulations
SCAQMD	South Coast Air Quality Management District
TTLC	Total Threshold Limit Concentration
STLC	Soluble Threshold Limits Concentration
TCLP	Toxicity Characteristic Leaching Procedure



# **Definitions**

**Accessible** when referring to ACM means that the material is subject to disturbance by school building occupants or custodial or maintenance personnel in the course of their normal activities.

Accredited or accreditation when referring to a person or laboratory means that such person or laboratory is accredited in accordance with section 206 of Title II of the Toxic Substances Control Act.

Air erosion means the passage of air over friable ACBM which may result in the release of asbestos fibers.

**Asbestos** means the asbestiform varieties of: Chrysotile (serpentine); crocidolite (riebeckite); amosite (cummingtonitegrunerite); anthophyllite; tremolite; and actinolite.

Asbestos-containing material (ACM) when referring to school buildings means any material or product which contains more than 1 percent asbestos.

Asbestos-containing construction material (ACM) when referring to school buildings means any material or product which contains more than one/tenth of 1 percent asbestos.

**Asbestos-containing building material (ACBM)** means surfacing ACM, thermal system insulation ACM, or miscellaneous ACM that is found in or on interior structural members or other parts of a school building.

**Asbestos debris** means pieces of ACBM that can be identified by color, texture, or composition, or means dust, if the dust is determined by an accredited inspector to be ACM.

**Damaged friable miscellaneous** ACM means friable miscellaneous ACM which has deteriorated or sustained physical injury such that the internal structure (cohesion) of the material is inadequate or, if applicable, which has delaminated such that its bond to the substrate (adhesion) is inadequate or which for any other reason lacks fiber cohesion or adhesion qualities. Such damage or deterioration may be illustrated by the separation of ACM into layers; separation of ACM from the substrate; flaking, blistering, or crumbling of the ACM surface; water damage; significant or repeated water stains, scrapes, gouges, mars or other signs of physical injury on the ACM. Asbestos debris originating from the ACBM in question may also indicate damage.

**Damaged friable surfacing** ACM means friable surfacing ACM which has deteriorated or sustained physical injury such that the internal structure (cohesion) of the material is inadequate or which has delaminated such that its bond to the substrate (adhesion) is inadequate, or which, for any other reason, lacks fiber cohesion or adhesion qualities. Such damage or deterioration may be illustrated by the separation of ACM into layers; separation of ACM from the substrate; flaking, blistering, or crumbling of the ACM surface; water damage; significant or repeated water stains, scrapes, gouges, mars or other signs of physical injury on the ACM. Asbestos debris originating from the ACBM in question may also indicate damage.

**Damaged or significantly damaged thermal system insulation ACM** means thermal system insulation ACM on pipes, boilers, tanks, ducts, and other thermal system insulation equipment where the insulation has lost its structural integrity, or its covering, in whole or in part, is crushed, water stained, gouged, punctured, missing, or not intact such that it is not able to contain fibers. Damage may be further illustrated by occasional punctures, gouges or other signs of physical injury to ACM; occasional water damage on the protective coverings/jackets; or exposed ACM ends or joints. Asbestos debris originating from the ACBM in question may also indicate damage.

*Encapsulation* means the treatment of ACBM with a material that surrounds or embeds asbestos fibers in an adhesive matrix to prevent the release of fibers, as the encapsulant creates a membrane over the surface (bridging encapsulant) or penetrates the material and binds its components together (penetrating encapsulant).



*Enclosure* means an airtight, impermeable, permanent barrier around ACBM to prevent the release of asbestos fibers into the air.

*Fiber release episode* means any uncontrolled or unintentional disturbance of ACBM resulting in visible emission.

*Friable* when referring to material in a school building means that the material, when dry, may be crumbled, pulverized, or reduced to powder by hand pressure, and includes previously non-friable material after such previously non-friable material becomes damaged to the extent that when dry it may be crumbled, pulverized, or reduced to powder by hand pressure.

*Functional space* means a room, group of rooms, or homogeneous area (including crawl spaces or the space between a dropped ceiling and the floor or roof deck above), such as classroom(s), a cafeteria, gymnasium, hallway(s), designated by a person accredited to prepare management plans, design abatement projects, or conduct response actions.

*High-efficiency particulate air* (HEPA) refers to a filtering system capable of trapping and retaining at least 99.97 percent of all monodispersed particles 0.3 m in diameter or larger.

*Homogeneous area* means an area of surfacing material, thermal system insulation material, or miscellaneous material that is uniform in color and texture.

*Local education agency means (LEA):* (1) Any local educational agency as defined in section 198 of the Elementary and Secondary Education Act of 1965 (20 U.S.C. 3381). (2) The owner of any non-public, non-profit elementary, or secondary school building. (3) The governing authority of any school operated under the defense dependent's education system provided for under the Defense Dependents' Education Act of 1978 (20 U.S.C. 921, et seq.).

*Miscellaneous ACM* means miscellaneous material that is ACM in a school building.

*Miscellaneous material* means interior building material on structural components, structural members or fixtures, such as floor and ceiling tiles, and does not include surfacing material or thermal system insulation.

*Non-friable* means material in a school building which when dry may not be crumbled, pulverized, or reduced to powder by hand pressure.

**Operations and maintenance (O & M) program** means a program of work practices to maintain friable ACBM in good condition, ensure clean-up of asbestos fibers previously released, and prevent further release by minimizing and controlling friable ACBM disturbance or damage.

**Potential damage** means circumstances in which: (1) Friable ACBM is in an area regularly used by building occupants, including maintenance personnel, in the course of their normal activities. (2) There are indications that there is a reasonable likelihood that the material or its covering will become damaged, deteriorated, or delaminated due to factors such as changes in building use, changes in operations and maintenance practices, changes in occupancy, or recurrent damage.

**Potential significant damage** means circumstances in which: (1) Friable ACBM is in an area regularly used by building occupants, including maintenance personnel, in the course of their normal activities. (2) There are indications that there is a reasonable likelihood that the material or its covering will become significantly damaged, deteriorated, or delaminated due to factors such as changes in building use, changes in operations and maintenance practices, changes in occupancy, or recurrent damage. (3) The material is subject to major or continuing disturbance, due to factors including, but not limited to, accessibility or, under certain circumstances, vibration or air erosion.



*Preventive measures* means actions taken to reduce disturbance of ACBM or otherwise eliminate the reasonable likelihood of the material's becoming damaged or significantly damaged.

*Removal* means the taking out or the stripping of substantially all ACBM from a damaged area, a functional space, or a homogeneous area in a school building.

*Repair* means returning damaged ACBM to an undamaged condition or to an intact state so as to prevent fiber release.

**Response action** means a method, including removal, encapsulation, enclosure, repair, operations and maintenance that protects human health and the environment from friable ACBM.

**Routine maintenance area** means an area, such as a boiler room or mechanical room, that is not normally frequented by students and in which maintenance employees or contract workers regularly conduct maintenance activities.

**School** means any elementary or secondary school as defined in section 198 of the Elementary and Secondary Education Act of 1965 (20 U.S.C. 2854).

**School building** means: (1) Any structure suitable for use as a classroom, including a school facility such as a laboratory, library, school eating facility, or facility used for the preparation of food. (2) Any gymnasium or other facility which is specially designed for athletic or recreational activities for an academic course in physical education. (3) Any other facility used for the instruction or housing of students or for the administration of educational or research programs. (4) Any maintenance, storage, or utility facility, including any hallway, essential to the operation of any facility described in this definition of "school building" under paragraphs (1), (2), or (3). (5) Any portico or covered exterior hallway or walkway. (6) Any exterior portion of a mechanical system used to condition interior space.

*Significantly damaged friable miscellaneous ACM* means damaged friable miscellaneous ACM where the damage is extensive and severe.

*Significantly damaged friable surfacing ACM* means damaged friable surfacing ACM in a functional space where the damage is extensive and severe.

*State* means a State, the District of Columbia, the Commonwealth of Puerto Rico, Guam, American Samoa, the Northern Marianas, the Trust Territory of the Pacific Islands, and the Virgin Islands.

Surfacing ACM means surfacing material that is ACM.

**Surfacing material** means material in a school building that is sprayed-on, troweled-on, or otherwise applied to surfaces, such as acoustical plaster on ceilings and fireproofing materials on structural members, or other materials on surfaces for acoustical, fireproofing, or other purposes.

*Thermal system insulation* means material in a school building applied to pipes, fittings, boilers, breeching, tanks, ducts, or other interior structural components to prevent heat loss or gain, or water condensation, or for other purposes.

*Thermal system insulation ACM* means thermal system insulation that is ACM.

Vibration means the periodic motion of friable ACBM which may result in the release of asbestos fibers



# **1.0 INTRODUCTION**

Intermittently from June 15 to July 20, 2021, Alta Environmental, LP, an NV5 company (Alta/NV5) conducted air monitoring and contractor observation during asbestos abatement activities at Rogers Elementary School in Santa Monica, CA. The site is located at 2401 14<sup>th</sup> Street, Santa Monica, CA 90405.

## 2.0 SCOPE OF SERVICES

#### 2.1 ALTA MONITORING AND SAMPLING

Alta/NV5's monitoring was performed by a California Certified Site Surveillance Technician. Alta/NV5 completed the following activities during the project:

- Monitoring services during all asbestos related work
- Air sampling during the asbestos related work
- Final visual inspection and clearance testing at the completion of the asbestos related work, as needed

#### 2.2 ASBESTOS RELATED WORK

T3 Contractors, INC., located in Riverside, California conducted the asbestos related work.

Asbestos-related work activities included the partial removal of the following asbestos-containing materials in areas affected by the project scope of work:

#### Various Buildings

Exterior stucco

The contractor monitoring was performed by Randy Flores and Tom Jenkins, both California DOSH Certified Site Surveillance Technicians, and Carbany Becerril, an AHERA Building Inspector, employed by Alta/NV5.

# 3.0 FIELD AND ANALYTICAL METHODOLOGY

#### 3.1 ASBESTOS FIBER CONCENTRATIONS

Asbestos air samples were collected using high volume air sampling pumps. The pump's flow rate was checked before and after each use with a calibrated precision rotometer. Air samples collected during asbestos abatement activities was analyzed in accordance with National Institute of Occupational Safety and Health (NIOSH) Method 7400 (PCM), which specifies the equipment and procedures for mounting, measuring, and counting fibers to determine airborne fiber concentrations. Air samples were analyzed on site by Alta.

# 4.0 MONITORING AND RESULTS

#### 4.1 MONITORING

Alta representatives were on site during the removal work to document the work completed by the contractor.

Alta documented that the removal of specified asbestos-containing materials was completed using an appropriate containment which included critical barriers, temporary negative pressure differential and a worker decontamination facility. Asbestos containing materials removal was completed using approved procedures. Worker protection included disposable clothing and ½ face air purifying respirators equipped with HEPA P100 filters.



Alta documented that the asbestos related work was completed using approved work procedures such as critical barriers, appropriate containments, signs, and a worker decontamination facility. Worker protection included disposable clothing and ½ face air purifying respirators equipped with HEPA P100 filters

Asbestos waste generated during this project was disposed of properly at an approved waste disposal facility.

## 5.0 RESULTS

#### 5.1 AIR SAMPLE RESULTS

#### 5.1.1 Asbestos Fiber Concentrations

Asbestos perimeter air sampling was conducted by a State Certified Site Surveillance Technician. The results of the air samples collected during abatement work were reported well below 0.01 f/cc, the recommended level by the EPA for area re-occupancy following an asbestos response action.

#### 5.2 FINAL VISUAL INSPECTION RESULTS

Before work areas were released, they were inspected by the Contractor's supervisor and Alta representatives for evidence of residual dust and debris. The work areas were found to be acceptable. No dust or debris was observed.

### 6.0 CONCLUSIONS AND RECOMMENDATIONS

All asbestos-containing materials that were impacted by the project scope of work were successfully removed from the areas referenced in section 2.2 in this closeout report. Refer to the asbestos and lead survey records prepared for this site for materials and locations.

Please note that asbestos-containing materials (ACM) remain on the property. Please reference asbestos and lead survey records prepared for this site regarding asbestos and/or lead containing materials prior to disturbing any building materials at the site.

# 7.0 ASSUMPTIONS AND LIMITATIONS

This report was prepared exclusively for use by the Santa Monica Malibu Unified School District and may not be relied upon by any other person or entity without Alta/NV5 's express written permission. The information, conclusions and recommendations described in this report apply to conditions existing at certain locations when services were performed and are intended only for the specific purposes, locations, time frames and project parameters indicated. Alta/NV5 cannot be responsible for the impact of any changes in environmental standards, practices or regulations after performance of services.

In performing our professional services, we have applied present engineering and scientific judgment and used a level of effort consistent with the current standard of practice for similar types of studies.

As applicable, Alta/NV5 has relied in good faith upon representations and information furnished by individuals with respect to operations and existing property conditions, to the extent that they have not been contradicted by data obtained from other sources. Accordingly, Alta/NV5 accepts no responsibility for any deficiencies, omissions, misrepresentations, or fraudulent acts of persons interviewed.

Alta/NV5 will not accept any liability for loss, injury claim, or damage arising directly or indirectly from any use or reliance on this report. Alta/NV5 makes no warranty, expressed or implied



This report is issued with the understanding that the client, the property owner, or its representative is responsible for ensuring that the information, conclusions, and recommendations contained herein are brought to the attention of the appropriate regulatory agencies, as required.

If you have any questions, please do not hesitate to contact the undersigned at (562) 477-0935. We appreciate the opportunity to be of service to the Santa Monica Malibu Unified School District

## 8.0 SIGNATORY

Respectfully submitted by:

Alta Environmental LP, an NV5 company

James C Byers Jr.

James C. Byers Senior Consultant/Project Manager Certified Asbestos Consultant Cal/OSHA Cert. #06-4122 CDPH I/A #LRC-00001746

# N | V | 5



Abatement Work Plan

# WILL ROGERS ES

2401 14th Street Santa Monica, CA 90405

# **ASBESTOS WORK PLAN**

OWNER: SANTA MONICA - MALIBU UNIFIED SCHOOL DISTRICT 1651 Sixteenth Street Santa Monica, CA 90404

> GENERAL CONTRACTOR: Scorpio Enterprises 12556 McCann Drive Santa Fe Springs, CA 90670

PREPARED BY: T3 CONTRACTORS CORP. 17130 VAN BUREN BLVD., #53 RIVERSIDE, CA 92504 PH: (951) 977-8370



# **ASBESTOS WORK PLAN**

PREPARED BY: T3 CONTRACTORS, INC. 17130 VAN BUREN BLVD., #53 RIVERSIDE, CA 92504 PH: (951)977-8370



# **ASBESTOS ABATEMENT STADARDS & PROCDURES**

#### **Policy Statement**

It shall be the policy of T3 CONTRACTORS to exceed the requirements set forth in federal, state and local statutes and regulations, where it is both practicable and desirable to do so, as a means of reducing exposure to airborne asbestos fibers.

It shall be the policy of T3 CONTRACTORS to minimize exposure to airborne asbestos primarily by applying engineering controls (such as wet methods, continuous bagging, local exhaust, ventilation and isolation/containment) to each asbestos abatement procedure. Personal protective equipment shall be issued only as an additional safeguard, providing protection above and beyond what can be achieved through engineering controls, and never in lieu of such controls.

It shall be the policy of T3 CONTRACTORS to consistently contribute to development of innovative approaches to asbestos abatement and to the refinement of asbestos abatement techniques. Furthermore, it shall be the policy of T3 CONTRACTORS to work with clients, consultants, project manager, abatement supervisors, and workers to design and fashion new equipment, and to customize an abatement program to fit the specific conditions that prevail in a given work area.

All T3 CONTRACTORS workers shall comply at all times with the company's directives as promulgated in this document and in the work specifications of the particular abatement project. Workers knowingly in noncompliance with these directives shall be disciplined and/or terminated.

All T3 CONTRACTORS workers shall comply at all times with all federal, state and local regulations pertaining to asbestos handling. Workers knowingly in noncompliance with these regulations shall be disciplined and/or terminated.

#### Set-up and Isolation Controls

Warning signs shall be placed at each entrance to the work area. Reusable metal signs or disposable cardboard signs can be used. Signs shall inform the reader that breathing asbestos dust may cause serious bodily harm. Signs shall also conform to the sign specifications of OSHA Asbestos Standard 1926.58, section k.

Any heating, ventilating and air conditioning system (HVAC) shall be shut down and isolated to prevent movement of asbestos dust throughout the building or the surrounding environment. To avoid inadvertent activation of the HVAC system while removal operations are in progress, the control panel shall be tagged (advising personnel not to activate) and locked whenever possible. It may be necessary to disconnect power to systems (if switching is not available) or put sheet metal caps on ducts that are connected to a lager system which cannot be shut down for more than a brief period.

All vents and air ducts inside the work area shall be covered and sealed with two layers of 6 mil polyethylene and polyvinyl tape. Also, an above-ceiling space may often serve as return air plenum to other parts of the building or other floors; hence, these return systems may also need to be isolated.

All penetration points such as electrical conduits, pipe chasing, baseboards, light switches, electrical outlets, thermostats and other fixtures shall be sealed with foam and/or tape. The key to successful isolation lies in reducing the number of open penetration points.

HVAC filters which may be contaminated with asbestos dust shall be removed and disposed of in the same manner as the other asbestos-containing materials.

Workers wearing half-face mask respirators with high efficiency particulate air filter (HEPA) cartridges and disposable clothing shall remove all non-stationary items that can feasibly be taken out the work area. This shall prevent potential contamination of the items and facilitate the removal process. Before storing the items outside the work area, they shall be cleaned with a HEPA filtered vacuum and/or we-wiped to remove any asbestos-containing dust. Any carpet shall be disposed of as asbestos-containing waste after an enclosure is established.

Items not being removed from the work area, such as large pieces of machinery, water fountains, toilets, etc., shall be wet-wiped or HEPA vacuumed and wrapped in place with 2 or 4 mil polyethylene and sealed with tape or covered with polyethylene and then taped. Windows should be criticaled and sealed with 2 layers of 6-mil polyethylene and duct tape.

Six mil polyethylene shall be used to cover the floor in the work area. Several sheets may be seamed together with spray adhesive and duct tape. After joining the sheets of polyethylene together, the floor covering shall be cut to the proper dimensions, allowing the polyethylene to extend up the wall all the way around the room. The polyethylene shall be flush with the walls at each corner to prevent damage by foot traffic. When the first layer of polyethylene has been secured in place, a second layer shall be installed with the seams of the first and second layers offset. The second layer of polyethylene shall extend a minimum of six inches above the first layer on the wall and secured.

After the floors and stationary objects have been covered with polyethylene, two layers of 4 mil polyethylene shall be used to cover the walls. The lighter weight 4 mil shall be used because it is easier to hang and keep in place than the heavier 6 mil. The sheets of 4 mil polyethylene shall be hung from the top of the wall and shall be long enough to overlap the floor sheets. The vertical sheets shall be overlapped and seam-sealed with adhesive tape. The sheets shall be hung using a combination of nails and furring strips (small wood blocks) or spray adhesive and staples, and sealed with poly tape. (NOTE: Adhesive tape alone will not support the weight of the polyethylene after exposure to the high humidity which often occurs inside the work area).

The electrical supply shall have a ground fault and/or ground fault circuit interruption system. All electrical lines in the work area shall be insulated and guarded from employee contact and any other conductive object.

Light fixtures may have to be removed or detached and suspended to gain access to asbestos-containing material. Light fixtures and bulbs shall be wet wiped thoroughly before they are removed from the area. If it is no feasible to remove the light fixtures, they shall be wet wiped, then draped with plastic or completely enclosed.

Nonessential personnel shall not be permitted to enter the work area. An on-site log shall be maintained for recording who enters and exits the work area.

All equipment that is introduced into the work area should be wrapped in protective plastic sheeting or taped so as to minimize the time required for decontamination.

#### **Construction of Decontamination Unit**

The decontamination station shall be designed to allow passage to and from the work area during the removal operations. The unit shall consist of a clean room, a shower room, and an equipment room separated by double overlapping curtains, overlapping rows of heavy gauge plastic strips (butcher flaps), and/or separate air locks. Decontamination chambers shall be located immediately adjacent to the work area wherever possible. A clean core area shall be constructed using canopy scaffolding and fire retardant polyethylene. Plexiglas portholes shall be installed where feasible to allow observation of work practices. A small negative air machine shall be used to re-circulate clean room air as needed.

If decontamination facilities cannot be located immediately adjacent to the work area, a centralized shower shall be located at a convenient access point (on the deck of a ship, for example, on a stairway landing or immediately outside a building), as described in the non-mandatory appendix F to 29 CFR 1926.58. According to the OSHA guidelines:

In the rare instances when there is not enough space to permit any hygiene facilities to be built at the work site, employees should be directed to change into a clean disposable work-suit immediately after exiting the enclosure (without removing their respirators) and to proceed immediately to the shower.
 Alternatively, employees could be directed to vacuum their disposable coveralls with a HEPA filtered vacuum before proceeding to a shower located a distance from the enclosure.

Materials used to construct a unit may include 2-inch by 4-inch, fire-retardant lumber or PVC tubing for the frame, ¼ inch to ½ inch fire retardant plywood or 6 mil polyethylene for the walls, tape, staples and nails. The floor shall be covered with two or three layers of 6 mil polyethylene. The decontamination unit may be built in sections to allow for disassembly and re-use at another area of the building. The design of the decontamination station will vary with each work area depending on the size of the crew, size of equipment which might have to be removed and the physical constraints imposed by the facility.

Workers shall follow egress procedures as described below:

#### - Equipment Room:

This is a contaminated area where equipment, boots or shoes, hard hats, goggles and any additional contaminated work clothes are stored. Workers shall place disposable clothing such as coveralls, booties and hoods in asbestos waste bags or bins before leaving the area for the shower room. Respirators shall be worn until after workers enter the shower and clean them with water. The equipment room may require cleanup regularly during a work shift to prevent asbestos material from being tracked into the shower and clean rooms.

#### - Shower Room:

Workers shall pass through the shower room on their way to the removal area, and use the showers on their way out after leaving contaminated clothing in the equipment room. Shower waste-water shall be collected and filtered before disposal into the sanitary sewer. The disposal method shall conform to all Federal and State regulations.

- Clean Room:

No asbestos-contaminated items shall enter this room. Workers shall use this area to suit-up, store street clothes, and don respiratory protection on their way to the work area, and to dress in clean clothes after showering.

#### **Construction of Equipment and Waste Load-Out Unit**

A separate decontamination unit shall be built to transfer equipment and waste from the work area.

The construction of the equipment and waste load-out unit shall follow the same or similar procedures as the entrance/exit decontamination unit.

Entry/exit for equipment and exit for waste shall follow all decontamination procedures.

#### Activation of Negative Air Pressure Systems

High efficiency particulate air (HEPA) filtration systems (negative air pressure equipment) shall be equipped with filtration equipment in compliance with ANSI Z9.2-79. No air movement system or air filtering equipment shall discharge unfiltered air outside the work area.

All exhausted air shall be filtered and discharged whenever feasible outside the building away from any air intake devices. An obvious negative pressure shall be visible.

Negative air-pressure systems shall set-up in a manner to maintain a constant negative pressure and proved the required 4-12 air changes within the enclosure.

In the event of a "system" failure, all removal operations shall cease, and procedures necessary to re-start the "down" system shall be taken immediately. Back up air filtration systems shall be made available.

Negative air-pressure system vents or ducts leading to the outside shall be sealed airtight.

Once activated, negative air-pressure shall be maintained 24 hours a day until the work area receives final decontamination clearance.

## **Putting Protective Clothing On**

Protective clothing is put on in the clean room of the decontamination unit before entering the work area. T3 CONTRACTORS personnel shall adhere to the following sequence:

- All street clothes, including undergarments, are removed and stored in clean, convenient bins or lockers in the clean room. The disposable coveralls are put on. The nylon swim suit can be put on underneath the coveralls. Ankles are taped to take up slack in the suits and reduce the chance of tripping. (Tape pants over foot coverings, if separate.)
- The respiratory equipment is inspected, put on, and fit checked. The hood or head covering is put on over the respirator head straps.
- Workers then pass through air locks and enter the equipment room. Deck shoes are put on (or safety shoes/boots, as required). Other protective equipment such as hard hats, gloves and safety glasses (if a half-face respirator is used) are also put on.

Once inside the work area, workers, or others, shall not be permitted to leave without going through the decontamination sequence unless it is an extreme emergency. Employees "stepping out" for a break or supervisors "stepping in" the work area to deliver a message or piece of equipment are not permitted without going through the proper decontamination sequence.

#### **Taking Protective Clothing Off**

Whenever T3 CONTRACTORS personnel leave a work area for any reason, they must go through the decontamination sequence. This sequence should include the following steps:

- All protective garments and equipment (except respirators) shall be removed in an area immediately outside the shower on the contaminated side. The area should be designed for this purpose and kept as free as practicable of asbestos-contaminated material. All disposable clothing should be placed in plastic bags inside a drum and labeled as asbestos-containing waste.

The worker should then clean reusable protective equipment such as boots/shoes, safety glasses, hard hats, etc.

The worker proceeds to the shower, still wearing the respirator. While showering, the person should try to keep the respirator cartridges dry. Wipe clean the cartridges with towel wipes after showering. The cartridges can be reused.

The worker can then proceed to the clean room, dry off, dress in street clothes, and disinfect, clean and inspect the respirator.

#### **Entry and Exit Procedures**

All T3 CONTRACTORS workers must enter and exit the work area through the decontamination chambers. In the outer area, the changing room, workers will remove their street clothing and store it safely.

The worker's respirator shall always be put on first and taken off last. Full-body disposable coveralls, hoods, gloves and boots can only be put on after the respirator has been properly strapped on and quickly self fit-tested by the worker. Access to the worksite is through the shower room and equipment room. Boots, gloves, and other contaminated equipment are stored and put on in the equipment room. The equipment room must be considered contaminated although it should be maintained as clean as possible.

Before leaving the work area, all personnel shall remove visible asbestos-containing material from their suits and respirators by wet-wiping and/or with HEPA vacuum cleaners. This is best done in pairs. Special attention shall be paid to decontamination of boots and disposable foot coverings. Personnel then proceed to the equipment room where they remove all of their disposable clothing, but not their respirators. Clothing is sealed in appropriately labeled waste bags.

Personnel should then enter the shower room where they thoroughly wet clean their body, hair, and fingernails as well as the outside of the respirators. Paper towels are used to dry off with, but should be disposed of in a plastic bag. The respirator can be taken off once inside the clean area and the airlock between the clean area and the shower room has been resealed. Inside the clean area, the respirator is placed in a sealed, disposable bag for subsequent decontamination, and street clothes can be worn.

Under no circumstance shall any worker eat, drink, smoke or use chewing gum or tobacco in the work area. All eating and drinking shall be restricted to a clean location visited only after established decontamination procedures have been followed.

#### **Removal Techniques for Friable Asbestos Fireproofing Material**

#### Wetting the ACM:

 Prior to the removal process, the friable material shall be saturated with a low pressure spray of amended water. The amended water shall be 50% Polyethylene Ether and 50% Polyoxyethylene Ether at a concentration of 1 ounce per 5 gallons of water or equivalent.

#### **Application Procedures:**

- The material should be sprayed in a criss-cross pattern with a light coat of the amended water to initially wet the surface (mist), and then a saturation coat is applied. Repeated wetting may be necessary to achieve and maintain saturation. The material should be wetted using a low pressure pump system or airless sprayer to prevent fiber disturbance preceding the removal process. A hand pump Hudson sprayer can be used for small projects.

#### **Timing:**

- Time should be allotted between spraying with amended water and removal to provide for maximum penetration into the material. If the time frame allows, the material should be thoroughly saturated with amended water then the removal starts.

#### Gross Removal:

Removal of fireproofing material is carried out in two stages – gross and secondary removal. Gross removal is typically conducted with three or four men working from a mobile scaffold with guard-rails remove the friable material with scrapers. Wide blades can be used if the material comes off easily. Workers of approximately the same height should be paired together on the scaffold. Whenever possible, the friable material should not be allowed to fall great height to the ground. This is to minimize additional fiber release.

#### **Packaging ACM:**

- One or two workers on the ground package the moist material in 6 mil poly bags or plastic-lined fiber drums before it has time to dry out. Rubber dust pans or snow shovels should be used to prevent inadvertent tears in the poly flooring barriers. Brooms are not recommended.

#### **Coordination Between Teams:**

- The crew that bags the material also re-positions the scaffold as needed and locks the wheels after each move. If several crews are removing material, it may be necessary and more efficient to designate a "spray" person who walks from one area to the next area keeping the material on the ceiling and the floor wet and misting the air to minimize the airborne fiber concentrations. The spray person can also check for damage to the containment barriers and promptly repair them.

#### **Removing ACM from the Work Area:**

- Bags containing the waste material are processed for waste load out. Bags are cleaned by wet-wiping, and placing in another "clean" bag, or depositing into fiber drums. After proper packaging the waste should be removed from the work area at least by the of the work day.

#### Secondary Removal:

- After removing as much of the sprayed-on material as possible with scrapers the workers should begin secondary removal. Depending on the type of substrate (materials surrounding the friable fireproofing), various techniques and tools may be required. Different types of ceiling construction to which friable fireproofing materials may be adhered to include concrete, 3 coat plaster system, suspended metal lath, concrete and steel beams, metal deck, corrugated steel, steel beam or bar joist. The surface substrate may be smooth, rough or pitted and will affect the difficulty of secondary removal.

#### **Detailing:**

- Typically a combination of brushing and wet wiping is used to remove the remaining residue. Nylon bristled brushes should be used instead of wire brushes which may break the small asbestos fiber into smaller fibers.
- The rags or sponges used for wet wiping should not leave any fabric fibers on the substrate which might be mistaken as visual contamination. Always wipe in one direction. Sponges and rags should not be reused for subsequent wet wiping.

#### **HEPA Vacuuming:**

- High efficiency particulate air vacuum cleaners are also useful for removing "hard-to-get-to" residue (but only in combination with a thorough wet wiping).

#### **Cleaning the Wall Barriers:**

While crews are working from scaffolds or ladders to remove the remaining residue from the ceilings, workers should also be cleaning material off the polyethylene wall barriers and any stationary objects in the area. Sponges, wet rags or squeegee are good for this purpose. (Material should be kept wet.) Detailing is finished when all visual contamination is removed from the substrate. The next phase is final cleanup.

#### **Liquid Elastomers:**

- Strip coatings (spray poly) may be an effective means of removing asbestos residues from cinder blocks, bricks, motor, plaster and other fixed porous surfaces. A liquid elastomer should be applied after both layers of plastic (but not the critical barriers) have been removed.

#### **Glovebag Removal Techniques for Friable Asbestos Materials**

#### Small Scale/Short Duration Repair/Removal:

 When a single glovebag is used to perform a small scale/short duration repair as defined by 29 CFR 1926.58, secondary containment is not required. Full enclosure and as "competent person" are also not required. However, prior to removal, polyethylene sheeting shall be placed under the asbestos materials.

#### Maintenance Activities Other Than Small Scale/Short Duration:

- When more than one glovebag is used to perform as asbestos removal operation secondary containment shall be established. A critical barrier shall be erected; all penetration points shall be sealed with vinyl

tape, foam or other sealing materials. Polyethylene sheeting shall be laid on the floor directly underneath the removal area. Air filtration devices (AFD's) sufficient to create a negative pressure differential between the work area and the rest of the building shall be installed and operated for the duration of the abatement procedure.

- The glovebag shall be mounted around the pipe and, after placing the required tools inside the interior pouch, shall be sealed airtight with staples and 2" duct or polyvinyl tape. Ensure the adequacy of the glovebag seal by using the smoke tube method.
- A spray wand inserted into the glovebag shall be used to saturate the glovebag environment and the asbestos-containing material insulation using amended water. For fitting removal, several applications of amended water may be required to thoroughly saturate the material.
- Use a flex-saw, razor, axle knife or equivalent to cut the insulation attached to the pipe surface. During this process, a second person may be required to keep areas being cut thoroughly saturated with amended water spray. Where possible, locate a seam in the material or gauze wrapping. Some material may be removed without performing further cutting than a section isolation. This is preferred and the material can be "rolled" off the pipe or handpicked from the fitting. Asbestos should be removed in pieces as large as possible.
- For detailing and decontaminating, "stripped" surfaces shall be saturated and then nylon brushes or rags shall be used to clean the piping. Close cleaning attention must be made for the pipe fitting and threads. The glovebag interior should then be washed down. All tools shall be thoroughly washed and place into one cleaned gloved hand. The gloved hand with the tools shall be pulled out and tied off with a firm twist and then taped. The glovebag should again be washed down; assuring all debris is in the bottom of the bag. Squeeze and twist off the bag to form a containment isolation area at the bottom. Firmly seal the separation with poly tape.
- The top portion of the bag shall be collapsed with an inserted HEPA vacuum. Tools shall be cut at the taped section from the gloved arm and placed into a bucket of water for final cleaning. A disposal bag shall be slipped over the glovebag still mounted on the pipe. Re-evacuate and leave the vacuum running while removing the bag from the piping. Remove the vacuum hose and seal the bag into the disposable bag.
- An approved encapsulant shall be applied with sponges or sprayer to the exposed surfaces. Use a wet cloth or an approved equivalent, covered with heavy mastic or bridging encapsulant to seal the ends.

#### **Removal Techniques for Insulation for Boilers and Tanks**

There is a wide variation in the types of asbestos-containing insulation used on boiler and tanks. Boilers and tanks may be insulated with asbestos "blankest" on wire lath, preformed block, or the chalky magnesia mixture which is typically covered with a finishing cement. Different approaches are required for removing these asbestos-containing materials then sprayed on or toweled on ceiling insulation, but the same protective measures are used. Careful handling and packaging are required in many cases because of the metal jackets, bands, or wire associated with the insulation materials.

Because insulation on boilers and tanks often contains 70% asbestos and areas where these materials are being removed are often confined, high airborne fiber concentrations may occur. Also, these materials are more difficult to saturate with water and they often contain amosite, which is not controlled as well with water as other types of asbestos. For these reasons, T3 CONTRACTORS shall use Type C airline respirators or powered air purifying respirators (PAPR) whenever feasible for this type of work.

Removal of insulation from tanks or boilers shall be accomplished by two-person teams. The material is misted and cuts or slits are made in the insulation material. Then a spray nozzle is inserted and the material is wetted to the extent feasible under low pressure. One man cuts away the insulation and bags it while the other continuously sprays the material with amended water. Any metal band or wire that is removed should be folded or rolled and placed in polyethylene to avoid lacerating personnel. Metal should be placed in a separate container so as not to break through sealed double-bags during disposal.

After the gross material is removed, nylon brushes shall be used to thoroughly clean tanks or boilers. Particular care must be taken to clean the fittings, joints and valves where a cement-plaster type material has been removed. After brushing, the surfaces shall be wet wiped and the final cleanup phase shall commence.

Steam or Hot Water distribution networks should be shut down, if at all possible, when insulation is being removed. If these systems must stay on line, special consideration must be given to heat stress by workers and measures to avoid skin burns. Steam can also cause fibers to become airborne.

Special permission from the NESHAPS coordinator to work dry on hot lines may be required. The use of water or solutions may shatter the pipes and injure workers.

When airline respirators are being used by workers, care must be taken not to let the airlines come into contact with hot pipes which might burn a hole in the rubber line. When airlines are worn by persons working from scaffolds, care must be taken not to wrap the airlines around objects on the ground or the scaffold. See section on type C respirators (in Respiratory Protection Section) which addresses safety considerations

#### **Removal Techniques for Non-Friable Asbestos Materials**

Prior to removal and as required, the asbestos shall be sprayed with an encapsulant to prevent any emission or airborne fibers caused by the removal process.

All removal shall be performed wet. Amended water or equivalent shall be used to saturate the surfaces of the non-friable material.

Removal methods that will not make the asbestos material friable shall be employed whenever possible. Drilling, sawing and ripping of non-friable materials shall not be permitted unless special wetting equipment is used. Materials shall be removed in intact sections or components whenever possible and carefully lowered to the floor.

#### **Insulation Repair**

Most insulation repair can usually be accomplished without the need for extensive isolation of the work area. However, T3 CONTRACTORS shall institute the following to ensure that neither the individual doing the repair nor the other building occupants are exposed to elevated levels of asbestos.

#### - Isolation of Area:

Although complete isolation controls (decontamination chambers, etc.) are not usually necessary, all nonprotected persons shall be evacuated from the room or area. Warning signs should be posted at the entrance to the work area. Nearby ventilation ducts should be turned off or sealed up.

#### - Personal Protective Equipment:

Disposable full body coveralls shall be worn over shorts or a bathing suit. At a minimum, a half-mask respirator with HEPA cartridges shall be worn.

#### - Initial Wetting:

Damaged portions of insulation should be thoroughly misted with amended water using a hand or Hudsontype sprayer. Debris on surfaces should be very lightly misted.

#### - Surface Pre-cleaning:

Surfaces underneath damaged insulation (floor, ducts, etc.) should be cleaned up first. Thoroughly vacuum those surfaces with an HEPA equipped vacuum cleaner. Pick up and dispose of loose chunks of insulation as asbestos waste. After vacuuming, wet wipe contaminated surfaces to remove remaining debris.

#### - Cover Floor:

The cleared floor or other surface under the lagging to be repaired shall be covered with sheets of 6 mil plastic sheeting. This sheeting will contain any loose asbestos generated during the repair process.

#### - Surface Repair:

A coat of penetrating type encapsulant should be applied to the damaged area of the lagging. If possible, allow this to partially dry before proceeding. For large "wounds", it may be necessary to fill the void with non-asbestos insulators' mud. Finally, lagging cloth soaked in lagging mastic is applied over and around the repair.

#### - Marking:

All non-asbestos repairs should be marked to prevent confusion during future surveys. Spray paint or some type of seal mark should be applied directly over the repair.

#### - Completing the Job:

At the completion of the job, the disposable coveralls, plastic, and anything possibly contaminated with asbestos shall be disposed of as asbestos waste. The person performing the repair work shall wash thoroughly and shower as soon as possible.

#### **Encapsulation**

Encapsulation is considered a temporary solution for asbestos abatement. T3 CONTRACTORS shall only perform encapsulation when 1) ACM is inaccessible or impractical to remove, 2) ACM thickness is one inch or less, and 3) where ACM has enough integral strength or integrity not to be knocked loose by spraying or fall out as a result of the added weight of the encapsulant. (The difficulty of making a determination of this third point is one of the reasons why T3 CONTRACTORS does not recommend encapsulation frequently).

T3 CONTRACTORS shall, however, use encapsulation as a follow-up after asbestos has been removed from pipes or ceiling surfaces. This is called "lock-down" and is done to seal in any invisible surface fibers which may remain after the removal.

- The improper selection of an encapsulant may cause the ACM to be knocked loose by its application, to crumble or to deteriorate later. T3 CONTRACTORS shall test the material compatibility with the encapsulant by reading manufacturer's specifications and spraying a small (4' X 4') area. Compatibility is determined by visual inspection, core sampling and abrasion impact testing.
- Whenever feasible, T3 CONTRACTORS shall use dyes or colorants to indicate application completeness and amount. However, it is important to note that dyes often do not penetrate as well as encapsulants and are often not accurate measures of depth of penetration.
- The work area set-up shall be the same as for gross removal, including setting up, isolation, decontamination unit and in many cases, negative pressure.
- Special attention to floor covering is required because of the potential for floor damage by the liquid encapsulant.
- T3 CONTRACTORS workers shall protect themselves from the irritating ingredients of the encapsulant. Some encapsulants contain solvents, which may cause skin or eye irritation or inhalation hazard. Workers should wear rubber gloves and eye protection during spraying. Vaseline or other lubricants can be applied to the face to allow for easier removal of encapsulant should it get on the face. Air purifying respirators should be equipped with combination HEPA/organic vapor cartridges for encapsulants which contain solvents or other respiratory hazards.
- Prior to applying the encapsulant, loose or hanging ACM shall be removed by standard wet removal (apply water only to ACM to be removed.) If the material to be encapsulated is very friable, a light mist of encapsulant should be applied with a spray wand from a low pressure sprayer to settle the surface fibers just before the main application. Make a second, heavier pass with the spray wand at right angles to the first. Wait approximately 30 minutes, and then check for penetration by taking a core sample. The encapsulation is done when penetration to the substrate is complete and when the material reaches saturation point (droplets start to form on the final coat). If penetration is not complete, apply additional coats. These coats should be added before the prior application has "set up" and dried.
- The number of passes will depend on the type of material and its thickness. The rate of absorbency is highest during the first coat. Making passes at 90 degrees to each other will maximize the application thoroughness. Generally, low application pressure is advisable to avoid disturbing the surface of ACM and to get good coverage and/or penetration.
- Bridging the agents and sealer shall be applied to the specified mil thickness required (refer to manufacture's specifications).
- When applying encapsulant after a removal has taken place, a light coat shall be sprayed where ACM was removed and on surrounding surfaces. In the case of pipes, the encapsulant can be hand wiped with a rag on areas where ACM was removed.
- All equipment shall be immediately flushed out after the application. Wands and tips of sprayers must be thoroughly cleaned to prevent future clogging. All excess encapsulant must be immediately cleaned off of floor surface. Cleaning following spraying in each work area will be easier than cleanup with the encapsulant dried on the equipment, floor, etc.

#### <u>Enclosure</u>

Enclosure of asbestos is not normally recommended by T3 CONTRACTORS as a preferable method of handling a potentially hazardous exposure situation. On occasion, however, it may be the chosen method. In performing enclosure of asbestos-containing material, the area must first be thoroughly evaluated. If the asbestos is badly deteriorated, T3 CONTRACTORS will not recommend enclosure. If the area requires periodic maintenance or

has HVAC lines running through, T3 CONTRACTORS will also not recommend enclosure. Once enclosure is built, no one should be able to enter the area.

- The work area shall have secondary containment to capture any asbestos fibers that may be dislodged during the enclosure process. Set-up should be the same or similar as for gross removal operations, including setting up isolation, decontamination units, and in many cases, negative pressure. The floors should be covered with polyethylene.
- A hard, impervious surface shall be used to enclose the asbestos material. Plywood or gypsum board are common materials used. While building the enclosure, one must ensure that, as much as possible, the asbestos is not disturbed. The enclosure should be secured to the building structure around the asbestos material. Fasteners such as nails or staples should not touch or penetrate the asbestos material.
- Once the enclosure has been built, all joints and seams must be filled with an expanding sealant product to completely seal the asbestos from other areas of the building.
- T3 CONTRACTORS shall perform a final inspection to check that the asbestos is completely inaccessible from outside the enclosure. Joints and seams should be inspected to ensure that any material that becomes dislodged cannot fall or filter through checks, and that air currents do aspirate fibers out of the enclosure. Smoke tube testing can determine this aspect.
- After the final inspection, the area below the enclosure shall be wet-wiped and/or HEPA vacuumed for possible contamination. Clearance sample should be taken before the tear down of the barriers.

#### **Preparation of Asbestos-Containing Waste**

All asbestos-containing waste shall be wetted prior to placement into disposal bags. This may be accomplished by having a water supply available in any area in which abatement work is taking place (i.e., a hose). As the asbestos-containing material is being removed, the material should be kept as damp as possible via a low pressure water stream (mist). By ensuring this, the chances of airborne asbestos fiber generation are significantly reduced.

T3 CONTRACTORS shall always use 6 mil polyethylene disposable bags. The bags should be air-tight and puncture resistant. Also, these bags should be labeled with the OSHA required statement:

DANGER Contains Asbestos Fibers Avoid Creating Dust Cancer and Lung Disease Hazard Breathing Airborne Asbestos. Tremolite, Anthophylite or actinolite Fibers is Hazardous to your Health

> RQ HAZARDOUS WASTE SOLID, NOS, ORM-E, NA-9188 (ASBESTOS)

Bagging the waste should be done as the removal progresses, as covered in "Removal Techniques for Friable Asbestos" section. All T3 CONTRACTORS workers bagging waste shall adhere to the following guidelines:

- Asbestos-containing waste must be handled in a careful manner to keep airborne fiber generation minimal.
- Some materials should not be included in the bags (i.e., metal, sharp objects). In order to avoid bag overloading and possible bursting, each bag should be considered "full" when it is half filled, (since material saturated with water will be much heavier).
- Waste-containing bags should be sealed with duct tape. All excess air is squeezed out of bags before they are sealed (to conserve space). Do not squeeze bags when there are visible loose fibers present; mist first. Use the HEPA vacuum system to collapse bags.
- Make sure that the asbestos warning label on each bag is legible, so that no bags will be disposed of mistakenly.

Once the asbestos containing waste is securely enclosed inside the bag, the waste is transported to the waste load-out area for decontamination. The waste bags shall be hosed down, wet wiped, and/or HEPA vacuumed clean. The bags should then be placed in second clean disposal bags or fiberboard drums with locking rims. These drums should be labeled in the same manner as the bags.

The outside of the drums can also be lined with a plastic bag to facilitate contamination control. The most efficient method is to place 4 or 5 bags in each drum.

T3 CONTRACTORS waste hauling vehicles shall be lined with 6 mil plastic. In order to contain any leakage which might occur during transport, the lining should cover both the walls and the floor with all seams lapped and sealed.

#### Transport of Asbestos Wastes from the Job Site

Asbestos wastes shall be contained at the minimum in 6 mil polyethylene bags at the job site.

Asbestos wastes shall be transported from the job site in enclosed compartments of vehicles registered by the State of California as hazardous waste transport vehicles.

Asbestos wastes shall be transported by a certified hazardous waste hauler to an authorized disposal site in accordance with regulatory requirements of NESHAPS, DOHS and applicable local ordinances.

T3 CONTRACTORS shall retain copies of all dump receipts, trip tickets, transportation manifests, or other documentation of disposal.

After each off-loading of asbestos wastes, the vehicle cargo area shall be decontaminated using HEPA vacuums and/or wet wiping techniques to comply with the OSHA "no visible residue" and EPA "no visible emission" criteria.

#### **Decontamination of Work Area**

During gross removal, T3 CONTRACTORS workers shall bag material soon after it is removed, while the asbestos is still damp. Materials shall be collected from the floor with shovels, squeegees, plastic dust pans, or other appropriate tools and placed in 6 mil labeled bags for disposal.

Final decontamination shall commence after all visible asbestos-containing material has been removed from the substrate and the substrate has been brushed and wet wiped.

First phase cleanup shall be the removal of gross contamination which may have splattered or collected on the polyethylene wall coverings. The plastic sheeting shall be lightly misted to minimize the release of airborne fibers. The sheeting shall be gently detached and folded inward to form a compact bundle which can be packaged in a 6 mil bag for disposal. Any visible debris which may have leaked to the second layer of sheeting shall be removed with a HEPA vacuum and/or wet wiped.

Second phase cleanup shall be the removal of gross contamination from equipment in the work area. Cleaning of the exterior surfaces of negative air filtration units, scaffolding, ladders, extension cords, hoses and other equipment shall be accomplished using a combination of scraping, brushing, HEPA vacuuming and/or wet wiping. At this time, change-out filters that need replacement on vacuums and negative air filtration units shall occur.

Third phase cleanup shall be the removal of the top layer sheeting covering the floor. The sheeting shall be gently detached and folded inward to form a compact bundle which can be packaged in a 6 mil bag for disposal. Any visible debris which may have leaked to the second layer of sheeting shall be removed with a HEPA vacuum and/or wet wiped.

Next, the walls are wet wiped and floors are mopped. T3 CONTRACTORS workers shall begin in the areas farthest away from the negative air filtration units and use amended water to wet wipe all exposed surfaces (excluding the substrate from which the asbestos material was removed). For best results, worker should use cotton rags, lint-free paper towels or sponges, which are disposed of after one use. Rinsing and reuse of towels or sponges may result in smearing asbestos fibers on the surfaces. Also, to avoid smearing of residual fibers, workers should wipe in one direction only. Paper towels should not be used to wipe down rough surfaces and should be discarded before they begin to deteriorate when used on smooth surfaces. Small "fibrous looking" residue which may be deposited on the surfaces as a result of using deteriorated paper towels could cause a problem during the final visual inspection. Wiping shall be repeated three times in order to assure a clean surface. After the walls are wet wiped, the floor is mopped with a clean mop head wetted with amended water or wiped with clean sponges. The water should be changed frequently. Waste water from the wet wiping and mopping operations is treated as asbestos-containing water and must be filtered prior to disposal through the drain system.

The T3 CONTRACTORS project manager shall arrange for a visual inspection with the building owner's representative. The inspection shall check for visual contamination on the substrate from which the asbestos containing material has been removed, on ledges, on tops of doors, indented corners and other areas which might have trapped residual asbestos materials. T3 CONTRACTORS workers shall be directed to complete any re-cleaning if noted by a clearance inspection.

Equipment and tools shall now receive final documentation and removal from the work site. Equipment shall be wet wiped, washed off in the shower at the waste load-out area, wrapped in polyethylene, or placed in plastic bags. Tools such as scrapers, utility knives and brushes shall be placed in buckets or pans of water. Negative air filtration units shall be wiped down but remain in place and operating until clearance is given.

Sealant or encapsulant shall be sprayed onto the substrate and the remaining plastic to "lock-down" any tiny invisible residual fibers.

A pre-clearance air sample shall be performed at this point to determine the level of decontamination.

After a specified waiting period to allow airborne materials to settle, the polyethylene draped over fixtures and covering the interior walls of the work area shall be misted and carefully taken down, folded inward to form a bundle, and packaged for disposal. Wall and fixtures shall be HEPA vacuumed and/or wet wiped. Coverings on doors, windows and vents shall remain in place.

The polyethylene floor covering shall now be misted, detached and folded inward to form a compact bundle for bagging and removal. The uncovered floor shall be HEPA vacuumed and/or wet wiped.

#### Worksite Clearance

A final walk-through by the T3 CONTRACTORS project manager or foreman and the building owner's representative shall be performed in the decontaminated work area.

A clearance air monitoring shall be taken by the owner's representative. If the air sample results indicate that the airborne fiber concentration meets the criteria for clearance, the remaining polyethylene shall be removed from vents, fixtures, outlets and windows.

After final clearance, the decontamination unit shall be cleaned and dismantled. The top layer of floor and wall polyethylene in the equipment room shall have been removed at the same time as the top layer of floor poly in the work area. The remaining polyethylene on the walls shall be wet wiped and/or HEPA vacuumed, and then misted, detached and folded inward. Next the remaining layers on the floor shall be removed in the same manner and packaged with the other poly for disposal. The walls shall be visually checked for contamination and wet wiped as necessary. The decontamination unit shall then be disassembled for transport.

#### **Introduction to Project Management**

Achievement of T3 CONTRACTORS strict quality controls depends in part on effective project management. This effort involves a team of trained professionals managing a project through the project cycle. Typically, each project consists of three phases: (1) Start-up; (2) Work in progress (involving project controls and supervision); and (3) Close-out. The individual with direct control of this process is the Project Manager.

#### **Role of Project Manager**

Project management is a team effort. The team leader, the Project Manager, has overall responsibility for managing projects. Other team members involved in project operations include Foreman, Field Superintendent, Labor Superintendent and Health and Safety Inspectors.

The Project Manager's specific role and responsibilities shall include these functions:

- Organize, plan and structure the implementation of project goals
- Develop a schedule of events consistent with clients and in-house planning requirements.
- Identify, procure and control project resources (i.e. labor, materials, and equipment).

A Foreman shall be assigned to each project. The foreman shall report directly to the Project Manager. The Foreman's primary role is to direct the project's labor forces in the field and to implement job reporting requirements.

T3 CONTRACTORS internal support team provides the following services:

- Labor Superintendent assigns trained Forman and work crews for each project. The Labor Superintendent also makes sure that Foremen submit required job reports and documents to the Project Manager.
- Field Superintendent, who reports to the Labor Superintendent over sees the work effort of all Foreman. The Field Superintendent performs quality and productivity checks to make sure that the Foreman understands the job requirements and effectively organized project resources.
- Health and Safety Inspector periodically inspects the job sites at various project phases to assess work conformance to T3 CONTRACTORS standards and procedures.
- Other project support team members include Warehouse Manager, Purchasing Agent, Project Accountant and Notifications Administration.

## Project Start-Up

During the project start-up phase, the Project Manager's main goal is to thoroughly understand the project work scope, contract requirements and specifications. The Project Manager shall communicate these requirements to the Forman for implementation.

The Project Manager shall be responsible for project notifications. The Project Manager shall prepare a Project Information Sheet advising the support team that a project is about to commence. The Project Information Sheet shall be given to the Notification Administrator for distribution.

- The Notification Administrator shall prepare the appropriate forms to notify the relevant government agencies as required by law.
- Generally, for projects that impact greater than 100 sq. ft. or 200 ln. ft. of asbestos containing material, the following agencies shall be notified:
  - a. CALOSHA, 24 hour advance notice
  - b. Local Air Quality Management District Office or appropriate area EPA delegated agency. Ten (10) working day advance notice.
  - c. NESHAPS coordinator. Ten (10) working day advance notice.
- In certain municipalities the local Fire Department must also be notified
- The Notification Administrator shall distribute Project Information Sheets internally to the Health and Safety Director, Labor Superintendent and Warehouse Manager.
- Client shall be give agency notification certificate copies upon request

Prior to project commencement, the Project Manager shall prepare a schedule indicating start and completion dates of the overall project and specific work activities. The schedule shall be distributed to the Foreman, Labor Superintendent and Health and Safety Director.

- The Project Manager shall visit the job at intervals sufficient to determine that schedule commitments shall be met. Schedules should be updated weekly.
- Schedules should be made available to client's representatives to coordinate key inspections and facilitate smooth project start-up sequences.

The Project Manager shall formulate the initial labor, materials and equipment needs for each project. Project Managers should identify those materials and equipment requiring long lead time.

- The Project Manager shall inform the Labor Superintendent of crew size required and shall indicate if "EPA
   competent persons" are required.
- The Project Manager shall advise Health and Safety personnel and the Warehouse Manager of special respiratory (i.e. Type C, PAPR) and monitoring (i.e. negative pressure equipment recorder, sampling pumps) equipment requirements it insure its availability and arrival at the jobsite on a timely basis.

### **Project Controls**

In conjunction with the coordinating efforts of the Health and Safety Inspectors and Field Superintendent, the Project Manager shall insure conformity to T3 CONTRACTORS standards and procedures.

- The Project Manager shall advise the Foreman of potential pitfalls and specification interpretations. The Project Manager should have relevant plans specifications and work scope descriptions on the job site for the Foreman's reference.
- The Foreman shall report all changes in on-site conditions, work scope and building operating procedures to the Project Manager and await the appropriate authorization to proceed. Additionally the Project Manager shall keep abreast of the work progress to identify such contract deviations. The Project Manager shall facilitate the appropriate solution, response and authorization prior to proceeding with such extra work.
- The Project Manager shall resolve with appropriate client's representative conflicts in interpretation of job specifications or requirements. These discussions and/or decisions shall be documented in writing and signed by the client's representative.
- The Project Manager shall coordinate internet health and safety inspections.
- The Project Manager shall schedule Health and Safety to conduct a pre-start safety meeting and job site review. The Project Manager shall provide sufficient advance warning to allow Health and Safety appropriate time to schedule meeting and inspections.
- The Project Manager shall be responsible for maintaining appropriate job site records and its final distribution.
- The Project Manager shall follow-up and correct all deficiencies indicated on the Health and Safety inspection reports. Chronic safety problems exhibited by work crews shall be reported to the Labor Superintendent for corrective actions.

#### Project Close-Out

As part of the final containment tear down and clean up procedures, the Project Manager and Foreman shall walk through the job site and identify all material and equipment to be decontaminated and otherwise prepared for pick-up by T3 CONTRACTORS warehousemen.

The Project Manager shall arrange and conduct a preliminary job site walk-through with the client's representative to identify work deficiencies and damages. The Project Manager shall record these items and prepare a punch list. This punch list shall be distributed to the Foreman for implementation. Upon completion of the punch list, a final job site walk through shall be conducted to review specific punch list items. It should be agreed upon by the client's representative that the job is complete.

The Project Manager shall be responsible for determining that all pertinent job documents are distributed and filed as legal records.

The Project Manager shall review and evaluate the Foreman's performance after each project. This report shall be submitted to the Labor Superintendent for further review and action.

#### **Requirements for Record-Keeping and Documentation**

T3 CONTRACTORS requires that the Project Manager maintain and/or post a variety of records and documents for the duration of the project and after the completion of the project. Most of the record-keeping involves work-site documentation of on-going abatement procedures and regulatory standards (Federal, State & Local). Most of these records will be filed and updated by the Project Manager in the project log book. However, there are documents that may not be included in the log book. These need to be displayed at the job site. Others should be kept in the office job files.

As a general practice, the project manager should arrange to provide every item of the pre-qualification submittal package on-site or have them readily available for inspection by regulatory inspectors or building owner representatives. At a minimum, however, the documents described in the following section should be available for inspection at every abatement site.

#### Work-Site Documents and Records

#### **CALOSHA Carcinogen Registration Form 183:**

- This form provides information required by Title 8, California Administrative Code, Section 5208, e.g.: how the hazardous material is to be handled and moved; how many employees are involved at the work site; name and address of employees bargaining representative(s); etc. This must be posted in a conspicuous place at the worksite. T3 CONTRACTORS carcinogen user registration number is #3198.

#### Uniform Hazardous Waste Manifest, DHS 8022 A (1/87); EPA 8700-22:

- This form is required by the California State Department of Health Services (DOHS) and must be completed and signed by the hazardous waste generator (typically the building owner) as well as the hauler of the hazardous material prior to transporting the material on public roads.

# South Coast Air Quality Management District (SCAQMD) Asbestos Demolition/Renovation Reporting and Inspection Form:

- This form must be completed and submitted to SCAQMD or the local APCD prior to engaging in removal or renovation work that involves 100 sq. ft. or 200 ln. ft. of friable material.
- A copy of this form must also be mailed to the USEPA Region IX, Asbestos NESHAP's Coordinator, Air Management Division, 215 Fremont St., San Francisco, CA 94105.
- A copy of this form (with the T3 CONTRACTORS carcinogen user # typed in the upper right hand corner) must also be mailed to the local CALOSHA office.
- A copy of this form must be posted at the work site near the entrance to the work area.

# Certificate of Registration for Asbestos-Related Work Certificate, California Administrative Code, Title 8, Article 2.5:

- The annual CALOSHA registration must be posted at job site. Indicates that T3 CONTRACTORS has compiled with relevant occupational safety and health regulations for asbestos-related work. T3 CONTRACTORS registration number is #1029.

#### **Entry and Exit Log:**

- A record of all personnel who enter and exit the contained area.

#### Job Inspection Report:

- A record of inspections for the integrity of containment, the cleanliness of work area, the effectiveness of removal work, etc.

#### **Filter Log:**

- A record of primary, secondary and HEPA filter changes for the negative air filtration units at the job site. Indicates the on-going condition of filtration units and the regular maintenance of clean filters.

#### **Emergency Procedures:**

- Posted and maintained at job sites, emergency information sheets show police, fire and ambulance emergency phone numbers and basic emergency evacuation procedures.

#### **Injury & Illness Prevention Manual:**

- Maintained on jobsite.

#### **Records for Office Job Files**

#### Hazardous Waste Hauler Registration:

- Certifies that the contractor is registered to haul hazardous waste in the State of California.

#### **Certificate of Worker's Compensation Insurance:**

- Certifies that contractor has a valid Worker's Compensation Insurance policy.

#### **Occupational Incident Report & State of California Employee's Report of Occupational Injury or Illness:**

- Both of these forms must be completed in the event of an injury or occupational illness. Each form provides a record with detailed information about the accident or illness. These reports must be filed within five (5) days when the injury or accident results in lost time beyond the day of injury, or requires medical treatment other than first aid.

# CALOSHA Log and Summary of Occupational Injuries and Illnesses – CALOSHA No. 200 or Federal OSHA Form 200:

- This log is a record of occupational death, injury and illness. Employers with a work force of ten (10) or more personnel are required to keep the log. Cases to be recorded include those which require medical treatment (other than first-aid); loss recorded include those which require medical treatment (other than first-aid); loss of consciousness; restriction of work or motion; or transfer to another job. The summary of the previous calendar year shall be posted no later than February 1. The log is to be kept for 5 years following the year for which the summary.

#### Material Sample Log Sheet, Laboratory Analysis Report and Material Log:

- These records provide information about location of the sample, the sample asbestos content and a collective record of all material samples for the project

#### Air Sample Data Sheet, Laboratory Analysis Report and Air Sample Log:

- These documents provide records of air sampling information, e.g. sample location, duration of sample, volume of the sample and the results. A master list is a useful summary record for a project which involves frequent sampling.

#### **Qualitative Respirator Fit Test:**

- A record of on-going fit testing conducted at the job site. This documents information about the frequency of fit testing during the project.

#### Qualitative/Quantitative Fit Testing and Issuance of Respirator:

- This record provides the documentation requires by OSHA 1910, fitting and issuance of respirators.

#### Training Records for all Personnel Working on the Asbestos Project:

OSHA and EPA regulations require that all abatement personnel receive training about the properties of asbestos; the health hazards; abatement methods and engineering controls; respiratory protection, etc.
 Certificates for training and training documents, which describe the topics included and dates of training kept and regularly updated as per the applicable regulatory requirements.

#### **Safety Training Meeting Log Sheets:**

- These records document the on-going, on-site safety training, the topics and the dates of the meetings.

#### **Medical Monitoring Records:**

The medical records required by OSHA for all abatement personnel on file, and retained for thirty years after termination of employment. A medical questionnaire (respiratory) must also be retained in archives. A physician's written opinion (exam results are confidential, and kept by the examining physician). Record of annual examination shall be filed and stored at the same period of time.

#### Objective Data for Exempted Material: 29 CFR 1926.58 (n) (l) (i)

We do not rely any objective date regarding any material which contains more than a tenth of one percent asbestos. It is a matter of policy that when any materials contain more than one-tenth of one percent asbestos it is considered to friable. Therefore, when a material meets the said definition, we require "HAZARD ASSESSMENT AIR MONITORING" & "PERSONAL AIR MONITORING" from the inception of the project through its completion.

If the removal of said material is complete and no additional asbestos material is present and personal air samples are below the "ACTION LEVEL: we may discontinue personal air monitoring. All records concerning the above policy, including but not limited to objective data, source of objective data, hazard assessment reports, personal air monitoring results, bulk sample reports, their source, analysis method and qualifications of the analyst will be retained by us for a period of not less than 30 years. All of the above stated records are available upon request by affected employees, employee delegate, Director OSHA, and the Secretary of Labor.

## Transfer of Records: 29 CFR 1926.58 (n) (6) (i) (ii) & 29 CFR 1910.20 (h)

Whenever we cease doing business, and there is no successor employer to transfer all records as specified in 29 CFR 1926.58 (n) (6) (i) (ii) and 19 CFR 1910.20 (h), we will notify the Director of OSHA 90 days prior to termination of business and arrange to transfer said records upon Director's request

#### **QUALITY CONTROL INSPECTIONS**

#### **Third Party Consultant Clearance Policy**

At a minimum an independent third party Consultant is required to perform a visual inspection and final clearance air sampling on all non-residential projects. If the building owner refuses to hire a consultant to provide oversight and final clearance, T3 CONTRACTORS must hire a consultant independently. Sampling strategy and analytical methods to be employed by the consultant in such cases will be determined by the Project Manager and the Consultant, in consultation with T3 CONTRACTORS Health and Safety Department.

A residential project is defined as a single family dwelling (less than four units, and certain apartment buildings under local AQMD district regulations). A homeowner letter that emphasized the value of third party oversight, clearance air sampling and electron microscopy on all asbestos removal projects must accompany each residential contract. The homeowner shall acknowledge receipt of the homeowner letter by signing the contract.

Our insurance company will no insure any commercial, industrial or public building project that is not inspected and cleared by an independent industrial hygienist.

#### **Quality Assurance Program**

Successful asbestos abatement requires the quality control of three processes: (1) how best to protect the individuals performing the work from exposure to asbestos fibers, (2) how best to control and minimize the release of asbestos fibers during the removal process, and (3) how best to protect the outside environment and building occupants from asbestos contamination caused by the removal process. An asbestos hazard is not truly abated until a mutually agreed upon level of cleanliness has been achieved and the work area is demonstrably fit for re-occupancy. T3 CONTRACTORS ability to consistently achieve this level of cleanliness on schedule and at a reasonable cost to the building owner is, in large part, dependent on the degree of control that the company is capable of exerting on these processes.

The effectiveness of the personal protective equipment, isolation controls and work practices must be verifiable. Asbestos fibers are microscopic and easily disseminated. In order to verify that fibers have, in fact, been successfully filtered, captured, wetted, or locked-down, T3 CONTRACTORS shall utilize the skills and equipment of its Health and Safety department to monitor every T3 CONTRACTORS operation.

T3 CONTRACTORS was created by health and safety professionals. The fundamental orientation of T3 CONTRACTORS is firmly and unequivocally focused on health and safety.

Today the T3 CONTRACTORS Health and Safety Department plays a central role in the operations of the company, providing technical services in three areas: (1) On-site verification of compliance with federal, state and local regulation and with the work-specifications, (2) Implementation of employee exposure monitoring

and personal protection policy, and (3) Execution of on-going employee training, including EPA accredited worker, supervisor and project designer training courses and general safety, first aid and Project Manager training courses.

The Health and Safety Department shall provide state-of-the-art support services to the Operations staff, including (a) on-site verification of compliance with contract terms, and with federal, state and local regulation, through a program of visual inspections, specialized testing and air sampling, (b) on-site training, re-training and consulting with T3 CONTRACTORS project personnel on work practices, personal protection, equipment maintenance and decontamination, emergency procedures, and job safety, and (c) consulting with building owners, project monitors and regulatory agencies on specific health and safety concerns.

#### **Quality Control Inspections**

Quality Assurance Specialists should make a point of visiting each project to which they have been assigned as often as possible, but at least once a week. On projects that last less than five days; the Specialist must be available to visit at least once. Preferably just before final encapsulation. Many projects require frequent, daily inspections at certain phases.

There are essentially two types of inspection: unannounced inspections and pre-planned inspections. They both have great value when conducted properly. Unannounced inspections have a profound impact on field operations in that they encourage consistent compliance at all times in a variety of circumstances because a foreman never knows when an inspection may occur.

On the other hand, unannounced inspections place a burden of finding all violations on the inspector. If an inspection is announced beforehand, the foreman may spend more time finding and correcting problems in anticipation of the visit than the inspector could ever hope to detect on their own. A healthy mixture of the two is recommended.

At a minimum, however, a Quality Assurance Specialist should be prepared to conduct the following key inspections:

#### **Pre Set-up Inspection:**

- The Quality Assurance Specialist should check for pre-existing damages and pre-existing contamination prior to mobilization using baseline sampling, miro-vac samples, video, Polaroid and other forms of documentation, both inside the area and in potential sources of make-up air.

#### **Containment Inspection:**

- Performed on the shift just before bulk scrape/removal begins. The Quality Assurance Specialist should get floor plans from the Project Manager/Building Representative (for use as record of visuals completed) and make contact with the Building Representative and/or the Independent Consultant. This is the best time to review the work plan with the Project Manager and the foreman.

#### **Documentation Generated:**

- H&S Posting/Documentation Checklist
- Commercial Project Job Site Set-up Form
- Pre-start Safety Meeting

- Review work platform construction and placement, and Punch-list deficiencies
- Test AFD's for leaks, document results
- Check vacuums, temporary electrical and other equipment; verify adequate number of functioning air sample pumps and recently calibrated rotometer and Punch-list deficiencies. Smoke-test critical (especially duct work), obtain readings with portable magnahelic and document on the Punch-list.
- Calibrate strip-chart magnahelic/review with foreman; initial the strip recording
- Punch-list all other deficiencies and agreements

#### **Progress Inspection:**

- Performed at various unannounced times during a project. These inspections serve primarily as an opportunity to follow-through and verify corrective actions taken. The Quality Assurance Specialist should inspect clean areas and compare to model bays, and verify that lead-men have understood and are enforcing agreed upon standard of cleanliness.

#### **Documents Generated:**

- Progress Form
- Decking Detail Form
- Punch-list deficiencies (special focus on work practices, electrical, showers and water)

#### **Electrical Inspection:**

- Announced at least two days in advance, an electrical inspection should be performed by a qualified electrician accompanied by the Quality Assurance Specialist.
- Forewarned, the job foreman is in a position to find and correct most electrical problems in advance. Electrical inspections, therefore, consist of a series of successful equipment tests and written confirmation that temporary power has been properly used and installed on the site.

#### **Documentation Generated:**

- Punch-lists (itemize equipment tested by identification number)

#### **Final Visuals:**

 Performed once specific areas are completed and after overall final detailing has been performed. The Quality Assurance Specialist must coordinate closely with the foreman on site and with the Project Manager. The building consultant should not be invited in until the area has been passed by the Quality Assurance Specialist.

#### **Documentation Generated:**

- Commercial Detailing/Clearance Form
- Decking Detail Form
- Punch-list and Mark Deficiencies

#### **Pre-start Inspections and Meetings**

The Pre-start Inspection is normally conducted by a health and safety specialist in tandem with the project foreman/accredited supervisor, and the Project Manager if he/she is also present. A visual, physical assessment shall be made of the work area with specific reference to:

- **Safety Hazards:** live electrical lines, dangerous substrates, unsound structures and so on.
- **Emergency Procedures:** escape routes in the event of fire, safe refuge in the event of earthquake, response plans to other perceived hazards, location of fire extinguishers and the first aid kit.
- **Layout:** of the area adjacent to the decontamination chamber clean room, adequate posting of pre-bid submittal items (including list of authorized crew members, dates of medical approvals, fit-testing and training received), required notifications and permits (e.g., for temporary constructions), emergency procedures, the lay-out and organization of supplies, location of trash receptacles, adequate provision of T3 CONTRACTORS paperwork (e.g., entry/exit logbook sheets, equipment maintenance forms, air sampling forms, fit-test record forms, etc.).
- **Locations for Perimeter Air Samples:** and locations for installing incline manometers and/or strip chart magnahelics.

#### Pre-start Safety Meeting

Upon completion of this physical inspection (normally conducted during the unloading of equipment and supplies), the health and safety specialist shall assist the accredited supervisor conduct a Pre-start Safety Meeting. Representatives of the owner and the owner's agents along with testing and air monitoring technicians hired by the building owner are typically present at the meeting.

In addition to introduction of the designated T3 CONTRACTORS crew to the various building owner representatives, topics covered in the initial, or Pre-start Safety Meeting should include:

- Preparation of the work area, with special reference to awkward and/or crucial penetration points, measures adopted to safeguard certain fixtures or surfaces that require protection.
- Personal protective equipment to be issued and employed by the T3 CONTRACTORS crew, including respirators selected, protective clothing to be worn, and special equipment (such as goggles, hard-hats, knee pads, and so on) to be used in the work area.
- Explanation of the program of initial personal, breathing zone air monitoring program, designation of the representative individuals to be air-sampled for initial and periodic air monitoring as per 29 CFR 1926.58, assignment of job roles (decon chamber set-up, critical barrier establishment, bagging and removal/wetting teams).
- Personal decontamination procedures and measures taken to safeguard equipment inside the work area and the showers, and to facilitation of subsequent decontamination.
- Abatement methods and procedures to be applied to the work area and decontamination strategy for the work area surfaces, discussion of work plan and performance schedule.
- Waste-out procedure, identification of route to hazardous waste hauler vehicle, isolation controls to be applied, and personal protective equipment required.
- Emergency procedures; especially location of emergency phone numbers, fire exits, fire extinguishers, safe refuge during earthquake, recognizing heat stress symptoms, confined space procedures, electrical safety, ladder safety, scaffold safety, airline hose safety, information from MSDS sheets concerning irritant smoke, spray adhesives, removal agents, surfactants, encapsulants, replacement products and other products and substances present on the work site.
- Contingency plans, including steps to take in the event of power outage, differential system failure, supplied air system failure, water leakage outside the plastic sheeting but within the critical barriers, water leakage that has breached the critical barrier and penetrated into adjacent area (a) on the same floor and (b) to floors below, barrier collapse and penetration through a wall or walls.

#### Pre-start Fit-testing

Prior to entering the work area for the first time (either to commence the set-up or prior to entering the work area to commence the gross removal of asbestos containing material), each T3 CONTRACTORS employee shall have their individually issued respirator fit-tested and inspected by the foreman or a health and safety specialist.

- **Negative Air Purifying Half-face Masks:** fit-test with stannous chloride smoke tubes as per the protocol outlined in the Respiratory Protection Policy
- **Negative Air Purifying Full-face Masks:** When claiming a Protection Factor of 50, perform quantitative fit-testing.
- **Powered Air Purifying Respirators:** Using a flow-test, tubes confirm that air flow is adequate
- **Supplied Air Respirators Equipped with HEPA-filtered Escape Cartridges:** fit-test using a stannous chloride tube as per the protocol outlined in the Respiratory Protection Policy.

#### **Pre-start Certification of HEPA Filtered Equipment**

At least twice a year, or as required by the Project Manager or building owner representative, an T3 CONTRACTORS health and safety specialist shall challenge each HEPA-filtered air filtration device (AFD) and vacuum cleaner with a particulate (Dioctylphalate, DOP) that is detectable with portable quantitative fit-test device. The test shall be performed on site, prior to use of the equipment in the work area.

NOTE: AFD's and vacuum cleaner should be delivered to the job site in a clean and decontaminated condition, with freshly installed pre-filters and bags. Exhaust ducting that enters the work area should be capped and/or transported in waste bags.

Prior to performing a DOP-test on an AFD, the health and safety specialist shall verify the following:

- Squarness of HEPA filter
- Condition of Seals
- Proper operation of all lights
- Proper operation of automatic shut down if exhaust is blocked
- Proper operation of visible and audible alarms
- Proper operation of magnahelic gauge (indicates filter loading)

Prior to performing a DOP-test on a vacuum cleaner, the health and safety specialist shall verify the following:

- Condition of all seals
- Tightness of all latches and fasteners
- Proper operation of magnahelic (indicates filter loading)
- Squarness of HEPA filter
- Maximum allowable penetration through the unit shall be .03 DOP particles

#### **Building Owner/Occupant Notification**

At the request of the building owner, the T3 CONTRACTORS health and safety specialist shall be available to explain the abatement program to building occupants and answer questions about precautions taken and procedures employed to control the abatement process.

#### **Phase Completion Visual Inspections**

A health and safety specialist shall conduct a site inspection at the completion of each stage of an abatement project: Pre-cleaning and Set-up, Gross Removal and Waste-out, or as arranged by the Project Manager.

The site inspection shall, at a minimum consist of:

- A visual inspection of the decontamination and (if present) the waste-out chambers and all barriers and sheeting from the inside and (where possible) the outside of the work area.
- Confirmation that pressuring monitoring equipment installed on site is operating properly.
- Measurement of the pressure differential across each accessible barrier separating the work area from adjacent areas of the building. Duct-work inside and outside the work area, or the outside air with an incline manometer or magnahelic.
- Use of (Drager Air Test) smoke tubes to demonstrate movement of air through the decontamination unit, from the clean room through the shower to the equipment room and across locations in the work area where asbestos removal shall be performed (dead air should be eliminated using local exhaust, additional make up air and/or additional negative air machines).
- Use of a Velometer (Kurz Meter) to measure the air velocity inside each AFD exhaust duct, at a point downstream from any kinks in the duct (eleven diameters away from the AFD, if possible, subsequent measurements shall be at least 30 cubic feet per minute).
- Calculation of the air changes maintained by the AFD's in operation (adjust if less than 4 air changes per hour). (NOTE: Velometer can also be used to measure air flow inside the decontamination chambers, which should be at least 30 cubic feet per minute).
- Confirmation that personal, breathing zone air samples are obtained as per the requirements of 29 CFR 1926.58 and/or Project Manager request.
- Calibration of air-sampling equipment on site with either a rotometer or an electronic primary standard, if available.
- Review of accumulated air sample documentation, project log entries, entry/exit log sheets, magnahelic strip chart recordings, supervisor velometer readings, fit-test records, equipment maintenance records and progress reports submitted to the building owner.
- Review personal and equipment decontamination procedures, observe exit procedures and verify that personal sample duration data are recorded properly.

If it has been at least ten days since the Pre-start Safety Meeting, the health and safety specialist shall preside over a safety meeting and fit-test session as described in that section.

#### Unannounced Spot-check Quality Assurance Inspections

The Health and Safety Department shall arrange to perform at least one unannounced spot-check quality assurance inspection per project. At a minimum, the unannounced spot-check shall consist of the steps described in that section, with the additional requirement that the health and safety specialist observe work practices, respirator use and personal and area air sampling.

When unannounced spot-check inspections take place at least ten days after a Phase Completion Inspection, the health and safety specialist shall conduct a safety meeting and fit-testing at the conclusion of the lunch break.

#### **Pre-clearance Visual Inspections**

Pre-clearance visual inspections are a crucial component of the T3 CONTRACTORS quality assurance program. Timed to occur at the conclusion of the detailing process, the pre-clearance visual inspection should take place before and after the lock-down process has been completed and the last plastic sheeting has been removed. However, critical barriers remain in place and all AFD's are still in continuous operation.

Pre-clearance visual inspections shall, at a minimum, consist of the following elements:

- A meticulous examination of every surface in the work area, paying special attention to all permanent fixtures, bolt threads, deck-plating seams, other irregular surfaces.
- Window and door frames, pipe chasing and electrical conduits, electrical sockets, and all horizontal surfaces such as shelves, ledges, moldings and beams.
- Use of a powerful, broad-beam flashlight, held parallel to smooth surfaces to highlight residues that escaped recovery during the detailing process.
- An inspection of all equipment that has been decontaminated prior to being handed-out of the decontamination or shower unit.
- Use of an air blower to stimulate the aggressive clearance air sampling.

#### **Specialized Testing**

On-site inspections often require that the health and safety specialist perform a variety of specialized testing procedures in order to verify that isolation controls and work practices are adequate. Some of the instruments and techniques employed by the Health and Safety Department listed below:

- Air Current Smoke Tubes: T3 CONTRACTORS uses Drager air current tubes to check air flow inside the decontamination chambers, at the point of removal, and across critical barriers. Unsealed penetration points that may undermine the plastic sheeting can be identified with smoke tubes. Smoke tubes shall also be used to confirm the sealed integrity of an installed glovebag prior to removing the asbestos in contains.
- Incline Manometers: hand-held magnahelics or incline manometers are employed to obtain a spot reading of the pressure drop across a barrier. Unlike air samples, which provide information only after the fact, when properly deployed, manometers can provide diagnostic information about the degree of isolation that has been achieved inside a particular work site.
- Strip Chart magnahelics: strip chart magnahelics provide a continuous, written record of the pressure differential across a give barrier. T3 CONTRACTORS deploys a strip chart magnahelic that is calibrated such that visible and audible alarms sound if the pressure differential falls below 0.02 inches of water. When the instrument is deployed, the negative inlet is introduced through the barrier at a point directly across from the negative air machines and yet not directly adjacent to the decontamination chambers or any other primary source of make-up air, whenever possible.
- AFD Performance: Velometer/Hot Wire Anemometer Readings: Kurz Velometer devices are used to obtain velocity readings inside duct-work (or decontamination chambers). Readings are obtained from the same standard location each time, on a give site. Where possible the readings should be obtained eleven duct diameters away from the negative air machine and downstream from any beads or kinks in the duct. Insert the probe into the duct, holding it perpendicular to the wall of the duct, and twist until the needle indicates the highest value (because the exposed wire at the end of the probe is directly exposed to the flow of air). Then slowly extract the probe, reading the highest number off of the scale obtained prior to reaching the zone of turbulent flow at the point of insertion.

- AFD Magnahelic Readings: AFD's are equipped with magnahelic devices that read the pressure drop across the filters inside the unit. This instrument should be read by the project supervisor on a twice a day basis and recorded in the filter log.

#### Air and Bulk Sampling

Sampling and analytical methods are important tools for assessing and monitoring asbestos abatement projects. The applications of sampling and analyses may range from bulk sampling of suspect materials; to estimating airborne fiber levels before, during and after an abatement project; to checking surfaces for asbestos-containing settled dust. T3 CONTRACTORS collection of reliable data provides additional quality assurance that T3 CONTRACTORS abatement projects are being performed to the highest standards. Normally, T3 Contractors Health and Safety Department will provide sampling services as requested by Project Managers.

#### **Air Sampling Methods**

- Air Sampling is conducted to determine airborne fiber concentrations before, during and after abatement activities. Sampling is conducted with battery-powered pumps, which are used to pull low volumes of air (0.5 4 liters per minute) and electric pumps which pull high air volumes (4 16 liters per minute). A 25 mm cassette with a 50 mm extension conductive cowl is attached to the pump with flexible tubing to form a "sampling train". The cassette contains a mixed cellulose ester filter with a pore size of 0.8 microns or 1.2 microns for high volume flow rates. For TEM sampling (explained below), a polycarbonate filter with 0.4 micron pore sizes is recommended.
- Each individual sampling train is calibrated before and after each use. A rotometer (secondary standard) is normally used for field calibration. A Gilibrator is used as a primary standard by T3 CONTRACTORS Health and Safety Department for the routine calibration of sampling equipment.
- With the front cover of the cassette removed, air is drawn through the filter and particles in the air are collected on the filter surface.
- The two basic types of air sampling are area and personal monitoring. Personal samples are collected from within the breathing zone (as close to the mouth as possible) of an individual, but outside the respirator.
  - a. The pump is hung from a belt (or disposable tape) around the worker's waist and the filter holder is attached, pointing downward, to the worker's lapel or collar. Samples are run at a flow rate between 0.5 2.5 liters per minute. Monitoring should be done for the entire work shift (or at least 80% of the work shift where there is potential asbestos exposure) to calculate the 8-hour Time Weighted Average (TWA).
- Area air samples are taken with a pump that is placed at breathing zone height at some stationary location. The top cover of the plastic filter holder is removed and the filter holder is pointed downward to prevent material from falling onto the filter. The pump is adjusted and calibrated to run at a flow-rate between 12 15 liters per minute. To obtain the appropriate limit of quantification, a sample volume of 2500 to 300 liter is required. The filter should be visibly inspected for overloading frequently during the sampling.
- Area samples can be collected using static or aggressive sampling techniques. Static sampling implies monitoring an area as it is without creating any additional disturbance in the air. This method is typically used during the removal phase of the abatement project. An obvious criticism of this technique for clearance sampling when no one is in the area is that the fibers that have settled out of the air are not detected. An alternative sampling technique which addresses this concern is to create an artificial disturbance in the air during sampling. Aggressive sampling can be accompanied by using electric fans, sweeping, blower, etc.

#### **Analytical Methods**

- The primary analytical techniques used for analyzing fibers collected on filters are *phase contrast microscopy* (PCM), *scanning electron microscopy* (SEM) and *transmission electron microscopy* (TEM). Bulk samples are generally analyzed by *polarized light microscopy* (PLM). Other less used techniques which may be used for analysis of bulk samples are *x-ray diffraction* (XAD), *infrared spectroscopy* (IR) and *electron microscopy*. The fibrous aerosol monitor is an instrument which can be used in the field to obtain an index of the airborne fiber levels. T3 CONTRACTORS primarily uses PCM, TEM and PLM methods for its sampling analysis.
- Phase contrast microscopy (PCM) is a technique using a light microscope equipped to provide enhanced contrast between the fibers and the background. Samples for PCM are collected on a cellulose ester membrane filter with a 0.8 micron pore size. Filters are then cleared with a chemical solution so that trapped particulate material can be viewed through the microscope at a magnification of approximately 400 times. PCM is inexpensive (\$25 35) and can be done on the job site in a few hours.
- PCM is performed according to the NIOSH 7400 method for area samples and according to OSHA Reference Method for personal, breathing zone samples. It does not discriminate between asbestos and any other fiber that is three times longer than it is wide. PCM can only resolve fibers that are thicker than 0.25 microns in diameter. Fibers that are thinner than 0.25 microns in diameter are invisible to PCM. Most (approx. 90%) of all chrysotile asbestos fibers found in products are thinner than 0.25 microns in diameter. About 50% of the amphibole fiber found in products is thinner than 0.25 microns. Therefore, T3 CONTRACTORS shall only rely on PCM analysis to provide a general, not a comprehensive, index of asbestos fibers present.
- Transmissions electron microscopy (TEM) employs magnets to focus a beam of electrons on fibers which can then be viewed on a special TV screen. As a result, they can resolve fibers that are much thinner than 0.25 microns – all the way down to 0.0025 microns. A variety of analytical techniques, such as Select Area Electron Diffraction and Energy Dispersive X-ray Fluorescence, can then be used to identify these thin fibers as being either chrysotile or amosite or some other fiber.
- The variety of analysis provides several levels of discrimination, ranging from almost no identification, to a moderately accurate count (Yamate Level 1), to a state-of-the-art identification and count of all fibers present (Yamate Level). Sample volumes for TEM are selected in order to achieve a specific degree of analytical sensitivity (0.005 structures per cc, under AHERA). The acceptable range is 1200 1800 liters. TEM samples should be collected o polycarbonate filters with 0.4 microns pore sizes (there is some loss of fibers when mixed cellulose ester filters with 0.8 or 1.2 micron sizes are used).
- Polarized light microscopy (PLM) is the most commonly accepted method for analyzing bulk materials for the presence of asbestos. This method is inexpensive (\$25 50 per sample) and can be performed in a few hours. PLM is based on optical mineralogy using a light microscope equipped with polarizing filters. Identification of asbestos fiber bundles is based on the determination of optical properties displayed when the sample is treated with various dispersion staining liquids (refraction index liquids). In addition, identification can be substantiated by morphology of the fiber and the effect on polarized light on the fiber. The reliable limit of detection for this method is about one percent asbestos. Samples of extremely fine dusts, such as brake dust, should be analyzed by electron microscopy which can detect the smaller fibers.

#### Air Sampling Before Abatement Begins

- Area air sampling conducted before abatement activities begin to estimate the existing airborne fiber concentrations inside and outside the building is termed prevalent level sampling. These results can be used as control data for comparing sample concentrations detected during and after the abatement project.
- Prevalent level sampling provides good data for documentation purposes. It is particularly useful when an abatement project is conducted in a portion of the building, with other areas of the building remaining

occupied. Airborne fiber levels monitored in these occupied areas during the abatement project should never exceed the indicated prevalent level in these areas before the project began. Also, the airborne fiber concentrations inside the abatement area after cleanup is completed cannot be expected to be lower than the airborne fiber levels outside the building.

#### **Personal Sampling**

- Personal sampling is conducted during a renovation or abatement project to determine employees exposure (outside any respirator) to airborne fibers. Representative, daily personal monitoring during an abatement project is required by the OSHA Asbestos Standard (29 CFR 1926.58) and T3 Contractors work policy. Moreover, every T3 CONTRACTORS worker shall have the right to know the asbestos concentrations to which they are exposed and what measures are being taken to protect them. Also, results of personal sampling shall be used to select proper respiratory protection for the abatement worker.
- Data from personal monitoring can be used as an indication of effective removal or control techniques which result in the lowest employee exposure.
- Personal samples should be collected at a flow rate of 0.5 2.5 liters per minute from at least 25% of the workers doing a particular job. Samples for asbestos exposure should be taken to determine the 8-hour, time-weighted concentration. Over an 8-hour period, filters may have to be changed several times to prevent overloading. Results of each sample are put into this question to obtain a time-weighted average for the total sampling period.

C1T1 + C2T2 + C3T3... \_\_\_\_\_\_ = Time-weighted Average T1 + T2 + T3

C1, C2 ... = Concentration of each sample

T1, T2 ... = Duration of each sample

- Typically, phase contrast microscopy is used to analyze personal samples collected during the removal project.

#### Area Air Sampling Inside the Work Area

- In addition to personal samples, area air samples are collected inside the work area to determine the concentrations of airborne asbestos fibers. An air sample of 1200 liters or more (without overloading) provides a crude index of the airborne fiber concentrations inside the work area. The data from these samples can be used on a relative basis to monitor work conditions from one day to the next. A radical increase in area concentrations would signal that work practices need to be adjusted.

#### **Perimeter Area Air Sampling**

During an abatement project, samples are collected from locations outside the work area, but inside the building to determine how well asbestos fibers are being contained to the worksite. These samples are especially important in situations where unprotected people are occupying other areas of the building. Potential leakage points where sampling should be conducted include the clean side of the containment barriers separating the work area from occupied parts of the building and inside the shower and clean rooms of the decontamination unit. If the abatement project is being conducted in a multi-story building, area air samples should be collected from floors above and below the abatement activity.

#### **Clearance Air Sampling**

- Area air sampling is conducted upon conclusion of an asbestos abatement project to estimate the airborne fiber concentrations of residual fibers. The area must pass a thorough visual inspection for remaining material before final clearance sampling is initiated. If obtained properly, clearance air sample results will document that, in fact, an acceptable degree of cleanliness has been achieved inside the work area and that is now fit for re-occupancy. The following factors must be considered when performing clearance sampling:
  - a. Asbestos fibers will settle and are unlikely to enter the filter cassette unless the air in the work area turbulent. Samples should be taken aggressively whenever possible (see below).
  - b. Large sample volumes are required for both TEM analysis (1800 liters recommended) and PCM analysis (minimum 3000 liters).
  - c. The work area must remain under negative pressure, with critical barriers in place, until the clearance results have been obtained from the laboratory.
  - d. Areas must be sampled without any plastic barriers in place (with some exceptions, see below).
- Whenever possible, clearance sampling should be aggressive air samples. A fan or leaf blower should be used to direct the flow of air on all the smooth surfaces in the work area, especially the exposed substrate. In addition, a sufficient number of fans should be set up to keep air circulating through the work area for the duration of the sample.
- Aggressive air samples cannot be obtained in areas, such as dirt crawlspace or insulated attics, where particulate will quickly overload the filter. In such cases, it may be necessary to define clearance in terms of surface samples in combination with a thorough visual inspection performed by an independent monitor.
- Carpeting will also frustrate aggressive air sampling unless a sheet plastic is used to cover the carpet and fans are directed at the work surface.
- Ideally, PCM and TEM are used in combination as a two-stage process for final clearance sampling. The two
  types of samples can be taken concurrently, one with the 25 mm MCEF cassette and the TEM sample with
  the 37 mm polycarbonate filter cassette. The PCM sample is analyzed first to determine if any gross
  contamination remains in the work area.
- Individual sample results are subject to error and variability. One way to minimize the effects of random variability and increase accuracy in the sampling process is to take more than one sample. EPA generally recommends taking five air samples simultaneously.
- TEM analysis introduces the possibility that background levels of asbestos, present in the air outside the work area (either from contaminated areas of the building not included in the project, or from polluted outside air) may be higher than the clearance level established by contract (or by law in the case of schools). In order to control for this possibility, and thereby avoid needless re-cleaning, the EPA recommends obtaining five samples (in addition to three blanks), simultaneously, from outside the work area (not necessarily outside the building) at the same time that five air samples are obtained from inside the work area.
- The five work area samples are analyzed first. If any of the work area samples are above the clearance level, then the lab and field blanks are analyzed and an adjustment is made for the variability in the manufacturing process. If the adjusted results are still higher than the clearance level, then the five outside samples are analyzed. The results of the five outside air samples are compared statistically using a "Z" test. If the two groups of samples are found to be statistically indistinguishable, then the project has been completed. If they prove to be statistically different, and the inside air sample results are higher than the outside air sample results, then additional cleaning is required.

#### **Air Clearance Options**

- T3 CONTRACTORS generally follows one of the clearance air sampling protocol outlined below. The option of choice is selected by the building owner or the owner's designated representative. T3 CONTRACTORS recommends independent sampling and analysis. T3 CONTRACTORS also recommends that all abatement work that involves more than 160 sq. ft. or 260 ln. ft. of asbestos-containing material should define clearance in terms of air samples obtained and analyzed as per the AHERA protocol (40 CFR 763, subpart E, section 763.90),
  - a. Option A (PCM): a single, aggressive air sample, minimum sample volume = 3000 liters. The result must be less than 0.01 f/cc (by NIOSH 7400)
  - b. Option B (PCM): a single, aggressive air sample; minimum sample volume = 3000 liters. The result must be less than a 95% Upper Confidence Limit of 0.01 f/cc (by NIOSH 7400)
  - c. Option C (PCM): five, aggressive air samples; minimum sample volume = 3000 liters. The result of each sample must be less than 0.01 f/cc (by NIOSH 7400)
  - d. Option D (TEM): a single, aggressive air sample; minimum sample volume = 1200 liters. The result must be less than 0.01 f/cc, counting only fibers longer than 5 microns (by Yamate Level 1)
  - e. Option E (TEM): a single, aggressive air sample; minimum sample volume = 1200 liters. The result must be less than 0.01 f/cc, counting only fibers longer than 1 micron (by Yamate Level 1)
  - f. Option F (TEM): a single, aggressive sample; minimum sample volume = 1200 liters. The result must be less than 0.01 f/cc counting of all lengths with an aspect ratio of 3:1 or more (by Yamate Level 1, 2 or 3)
  - g. Option G (TEM): five aggressive air samples inside the work area, two field blanks, one lab blank, five samples taken at the same time, outside the work area; minimum sample volume = 1200 liters. The average result must be less than 0.02 structure/cc. (equivalent to 70 structures per grid opening; 4 X analytical sensitivity of 0.005 = 0.02 s/cc), counting only fibers longer than .5 microns, with an aspect ratio of 5:1 or more (by AHERA Protocol, otherwise compare with average result of outside samples with Z test to clear)

Air Sampling Terms/Monitoring Results

- OSHA has keyed restrictions to exposure above certain levels of fiber concentrations that employees may encounter in the construction industry. You should become familiar with the following terms:
  - A. 0.1 f/cc PEL Permissible Exposure Limit (8 hr. TWA)
  - B. 0.1 f/cc Action Level
  - C. .01 f/cc Clearance Level
  - D. 1 f/cc Excursion Limit (the excursion limit is measured over a 30 min. duration)
- The permissible exposure limit (PEL) establishes the exposure limits of employees to 0.2 fibers per cubic centimeter of air as an (8) hour time-weighted average (TWA). This is key to the type of respirator protection that will be required, the requirement for protective clothing and requires the employer to restrict and regulate the area. It also requires the employer to notify the employee of all test results regarding exposure in the work place. Notice is required immediately on receipt of these results. Results will be posted at the work place, or delivered individually, to each employee regardless of exposure levels found in work area; whether below, at, or above the PEL of 0.1 f/cc, or the excursion limit of 1 fiber per cc over 30 minute TWA.
- Exceeding the action level of 0.1 f/cc TWA, or the excursion limit of 1 f/cc over 30 minute TWA, requires the employer to provide medical surveillance to the employee, as outlined in appendix D of the OSHA asbestos standard. If the employee's exposure has been above the action level for 30 days per year, the examination is required within (10) days after the thirtieth day of such exposure. For employees who are to wear negative pressure respirators, medical surveillance is required prior to the use of such respirators. Personal daily monitoring is also required for employees exposed above the action level unless they are equipped with supplied air respirators.

#### **Employee Notification of Monitoring Results**

- The employer shall notify affected employees of the monitoring results that represent that employee's exposure as soon as possible following receipt of monitoring results. The employer shall notify affected employees of the results of monitoring representing the employee's exposure in writing either individually or by posting at a centrally located place that is accessible to affected employees.

#### **Observation of Monitoring**

- The employer shall provide affected employees or their designated representatives an opportunity to observe any monitoring of employee exposure to asbestos, tremolite, anthophylite or observer shall be provided with, and be required to use, such clothing and equipment and shall comply with all applicable safety and health procedures.

#### **Air Monitoring Revisions**

- Federal OSHA has recently revised standards governing occupation exposure to asbestos in both the industry and construction standard. The revised standard is amending the June 1986 standard to include an excursion limit of 1 f/cc average over a sampling period of 30 minutes. This new standard 929 CFR parts 1910 and 1926 became effective October 14, 1988.
- OSHA believes that imposing an excursion limit (EL) will further reduce the significant risk of asbestos related disease. T3 CONTRACTORS feels that the major impact to asbestos abatement contractors is that they will now be required to perform breathing zone sampling that is representative of the 30 minute short-term exposure of each employee as well as TWA exposures
- The 30 minute short-term employee exposure can be determined on the basis of one or more samples representing 30 minute exposures associated with operations that are most likely to produce exposures above the excursion limit for each shift for each job classification in each work area. Representative personal sampling for employees engaged in similar work and exposed to similar short-term asbestos levels can be achieved by measuring the exposure of that member of the exposed group who can reasonably be expected to have the highest exposure.
- T3 CONTRACTORS also feels that the introduction of the excursion limit will have a profound impact on asbestos related activities that previously required full compliance, for worker protection, only when exposures exceeded the PEL (0.1 f/cc) or the action level (0.1 f/cc).
- The excursion limit may be exceeded in a number of construction operations as well as routine maintenance and repair. New construction activities such as installing A/C pipe, sheeting, roofing felts and vinyl asbestos floor tile may expose workers above the new (EL).
- Exceeding the excursion limit will require compliance for worker protection in several areas. Exposure above the excursion level will require employers to provide the following:
  - A. Institute and employee training program
  - B. Establish a medical surveillance program
  - C. Establish a respiratory protection program
  - D. Provide protective work clothing
  - E. Provide hygiene facilities and ensure proper practices
  - F. Establish regulated areas, demarcate and limit access
  - G. Conduct personal monitoring

#### **Documentation of Sampling**

- It is extremely important that all aspects of air monitoring procedures be thoroughly documented. It might well occur that 30-40 years from now a lawsuit may be initiated because of an asbestos abatement project performed last month. Detailed and accurate monitoring records may prove to be the saving grace for the contractor, consultant or building owner involved. Total documentation would include:
  - A. All records, graphs, etc. regarding primary calibration of the sampling pumps
  - B. Logs on the hours of pump use and recharging procedures
  - C. The field data sheets with all pertinent sampling data

#### **Filter Cassettes**

The current recommended NIOSH Method 7400 analysis technique utilizes a 25 mm filter cassette. The filter media actually consists of two separate parts: the filter and the pad backing. The filter is made of a cellulose ester and has an effective pore size of 0.8 microns. The backing pad is a thick, fibrous disk which helps to evenly distribute the air flow across the face of the filter. It is possible to purchase sampling cassettes from suppliers both fully assembled and ready to use, as well as unassembled. Care should be taken when assembling the cassettes yourself that you are careful to remove all of the thin, wax-paper dividers that are inserted between the filters and the pads at the factory. Failure to do so will result in an invalid sample. Filter cartridge housing to be made from a "non conductive material."

- Only 25 mm cassettes are to be used. 37 mm cassettes may be used if necessary, but only when written justification for the need accompanies the sample results in accordance with 1926.58 Appendix 'A' (ORM).

#### Review

- Safety checks should be made prior to implementing the use of the sampling pump. After turning on the pump, place your finger over the intake nipple and check for leaks in the intake assembly. Listen for sluggish function, indicating the batteries are bad or need recharging. Finally, check to make sure that a filter media is inside the cassette.
- Personal sampling pumps are used for compliance with OSHA regulations to determine the quality of air at the immediate breathing zone, as well as determining the overall air quality within the work area. These pumps are low volume pumps and are calibrated between 0.5 2.5 liters of air per minute with total volume of 480 liters minimum. A sufficient air volume for each air sample shall be collected to yield between 100 and 1300 fibers per square millimeter on the membrane filter. 480 liters of air may or may not be sufficient.
- High volume pumps are used for pre-abatement samples to determine the quality of air before the work begins. They are also used for environmental samples outside the contaminated area, during the removal process, and for post abatement samples to determine the clearance level for re-occupancy. It is suggested to calibrate these pumps at 2 to 10 liters of air per minute, to detect the much smaller fibers. A minimum volume of 1000 liters of air should be collected for the NIOSH 7400 method.

#### **Air Sampling Instructions**

- Calibration
  - A. For each monitoring episode, each pump must be calibrated with a rotometer. Set up sampling train (pump, sampling cassette and rotometer in the above manner).
  - B. At a minimum, readings must be taken before and after the monitoring episode, each time cassette is changed and each time the pump is turned off. Calibrate more frequently for long sampling periods (>6 8 hours).
  - C. When calibrating, keep the rotometer in a level position. Read the center of the rotometer ball (not the top).

D. Be sure to record the flow readings on the Air Sample Data Sheet (ASDS) after Calibration Results. Average the readings (see calculations). Also record the pump and rotometer ID numbers.

#### **Personal Sampling**

- Personal sampling is initiated at the beginning of the work shift and lasts until the end of the shift. Ideally, we want monitoring to last the entire work shift so that we can calculate the full "8-hour time-weighted average" exposure of an employee. Monitor each activity and choose employees on a rotating basis. Such activities include actual removal of asbestos containing material, bagging wet material, decontamination of surfaces and encapsulation. Record the activity in the comments section of the ASDS.
- If asbestos or dust levels are expected to be heavy, conduct multiple samples for the work shift (i.e.: one cassette for morning work, new cassette for afternoon work). Periodically look inside the cassette and check for any discoloration on the filter paper that can signal an overload cassette. If discoloration is noted, the cassette will be sealed and a new cassette will be attached to the pump. Re-calibrate the pump with the new cassette and continue monitoring for the remainder of the work shift.
- Strap pump on waist with filter cassette attached to collar with open face pointing down. Flow rate should be between 0.5 – 2.5 lpm. Let the pump run a few minutes ensuring that the monitor is running properly before workers enter the area.
- Record employee's full name, social security number, actual start time, stop time and total sampling time for each sample on the ASDS.

#### Area Sampling

- Pre-abatement Sampling:
  - A. Often an air sample is obtained in an area prior to the start of abatement. If pre-abatement sampling is requested by the owner, at least one sample should be obtained in each discrete area where work will be performed.
  - B. Indoor samples should be taken in such a way that they are not influenced by unusual air circulation patterns. Avoid corners of the room, furnishings and other obstructions.
- During Abatement Sampling:
  - A. Sample in areas with greatest activities and/or most potential for exposure. Sample at breathing zone height. Record location and type of sampling.
- Post-abatement Sampling (Clearance):
  - A. Clearance (Post-abatement Sample) will be conducted in accordance with NIOSH 7400, P&CAM 239 or the TEM methodology as necessary (or requested by Certified Industrial Hygienist supervising the project. T3 CONTRACTORS uses the NIOSH 7400 protocol). Sample volumes are PCM adequate to establish a 95% reliable limit of detection less than 0.01 fibers/cc. Other release criteria can be specified by the owner.
  - B. All post-abatement sampling is "Worst Case", (i.e. Aggressive samples are obtained soon after clean-up and decontamination of the area has been completed). Although there are various ways of creating conditions appropriate for aggressive clearance samples (e.g. leaf blower, etc.) T3 CONTRACTORS relies on three foot wide, freestanding fans to create the necessary turbulence. Several fans may be necessary to adequately disturb all the surface areas in the work area.
  - C. Area sampling is normally done with a high volume pump at a flow rate of 12 16 lmp. Sample volume is typically 2000 3000 liters. Sample time is approximately 2 3 hours.

#### Filling in the Air Sample Date Sheet & Cassettes

- Preferably on the job sight, complete any missing information on the ASDS. Document anything happening
  in or around the work site that may affect the fiber count during sampling (i.e. new ceiling tiles being
  installed outside of decon. Record under comments). Records will be retained for 30 years; therefore all
  information must be complete and accurate as possible. Include job number, job name and address
- Each sample cassette is given a specific ID number. Follow this type of format each time: Sample ID 03068901THSM is defined as:

030689	-	is the sample date
01	-	is the first sample taken by H&S manager
THSM	-	is the H&S manager who took the sample

- Calculate and record the total sample time in minutes (see calculations).
- Calculate and record duration of sampling (see calculations).
- If atmospheric conditions vary beyond the following limits, flow rates will be corrected for rotometer error and atmospheric density effects.
  - A. Barometric pressure: 730 mmHg 790 mmHg (over 1000 ft above or below sea level).
  - B. Temperature: 55 degrees 85 degrees
- Sign and date the ASDS. Place fiber cassettes in a zip-lock plastic bag. Submit these together to the designated box in the Health and Safety Office.

#### **Issuing and Storage**

- All sampling pumps, rotometer, cassettes and chargers are stored and issued out of the Health and Safety Office. Contact the Health and Safety Manager if a pump is needed. Always return equipment after the job is completed.

#### **Users Responsibilities**

- The person who checks out the equipment is responsible for:
  - A. Charging the pumps prior to use. Remember to drain the pump's battery at least once a week if the pump is issued to the job longer than one week.
  - B. Ensuring that the pump is in good working condition. If you pump breaks down, do not attempt to repair it, return it to the Health and Safety Office as soon as possible. Do not leave a broken pump sitting on the job.
  - C. Keep the sampling pumps clean. Protect the pumps from water damage by placing them in a plastic baggy while inside the containment. All sample pumps returned to the Health and Safety Office must be in clean condition.
  - D. Calibrating pumps before and after running a sample with a rotometer.
  - E. Filling out the sample data sheets properly and completely.
  - F. Check all cassettes and labels. Make sure labels are readable, top and bottom plugs are in place.
  - G. Submit field blank cassettes for all samples.

#### Troubleshooting

- If the pump breaks down during a sampling period follow these guidelines:
- A. If you are aware of the exact time the pump shut down calculate the time the sample was run. Continue sampling on another sample pump and cassette if possible.
- B. If you're not sure when the pump stopped, the sample is void and should not be calculated or turned in.
- C. If the cassette filter falls out of the cassette or is damaged in any way, the cassette cannot be analyzed and must be discarded. On the ASDS write void across the sample's information.

#### Calculations

- Always calculate total time in minutes:
  - A. (sample time in hours) X (60 minutes) = total time in minutes
    - e.g.: (7 hours) X (60 minutes) = 420 minutes
- Calculate average flow rate:
  - A. (cal 1) + (cal 2) + (cal 3) + (cal 4) / # of calculations = average sample flow rate: e.g.: (2.0 lpm) + (2.0 lpm) + (1.8 lpm) + (1.6 lpm) / 4 = 1.85 lpm
- Calculate total sample volume:
  - A. (sample time) x (sample flow rate) = total sample volume e.g.: (420 minutes) x (1.85 lpm) = 777 liters

#### <u>Procedures for Containment Spot Removal in Occupied Buildings for the Purposes of Tenant</u> <u>Improvements</u>

Weekday, week-night project where air handling units are engaged during the course of the project.

#### Pre-job Start:

- File insurance with Administrative Assistant Sales/Estimating
- Asbestos Project Manager determines air sampling protocol with third party Industrial Hygienist noting all fixed air sampling locations on site plan. Copy of site plan is posted and an original is in the asbestos project file.
- Asbestos Project Manager forwards complete scope of work and schedule for asbestos work to personnel.
- Subcontractor workers file proper medical, training and respiratory fit testing records with Asbestos Project Manager. Only pre-approved workers can enter work area (under containment) and an approved list of these workers must be posted on-site.

#### Set-up:

- Below ceiling demolition can occur without containment or respiratory protection as long as ceiling grid is not disturbed or opened. General dust barriers should be utilized and housekeeping performed.
- Determine HVAC shut down schedule from building. HVAC must be shut down during any work in a containment area and remain shut down while working until all duct work is sealed off. If HVAC pressure is high, hard barriers may be required.
- Establish containment utilizing negative pressure and entry/exit air locks. Entry/exit air locks shall consist of one shower adjacent to a two stage equipment chamber. The shower shall be utilized during the ACM removal process and/or emergencies.
- Negative air must be established and exhaust air exhausted outside of the building. If stairwells are utilized instead of opening or removing and window, fire dept. approval is required.
- Containment shall include setting perimeter critical barriers above the ceiling line attachment between the top of perimeter wall and the structural deck. This is the most critical stage of the project; contamination of adjacent suites can occur if special care is not taken. Consult with T3 CONTRACTORS Industrial Hygienist if any questions exist on how to attach barrier to the decking. HVAC must be off while this work is performed.
- To set critical barrier above the ceiling, remove small portions of the ceiling tile adjacent to the barrier line. Remove tiles as the barrier installation progresses only.

#### Ceiling Demolition & ACM Spot Removal:

- After full containment is established, large scale ceiling tile demolition or removal can occur. If tiles are to be saved; vacuum wipe, stack, cover and seal. If tiles are to be disposed, check tiles to insure there is not bulk ACM contamination. Thoroughly encapsulate and dispose of non-hazardous waste. If tile is disposed as ACM waste follow proper ACM procedures.
- Once ceiling is removed or opened, perform required spot abatement. All workers must wear respirators and protective clothing once ceiling is opened and until all ACM removal is complete and Phase Air Clearance is achieved (workers may not wear street clothes under their protective clothing). Use ACM removal procedures as appropriate to remove ACM. Shower/Hudson sprayer to be utilized until all ACM removal is complete Phase Air Clearance is achieved.
- Once ACM removal is complete, clean area thoroughly using HEPA vacuum and wet methods as necessary and remove floor poly, leaving wall poly intact. Perform Phase Clearance; if the 95% upper confidence limit is less than 0.01 fibers/cc proceed to the next phase (aggressive sampling minimum volume 1200 L). Sampling to be performed by third party industrial hygienist.
- NOTE: The goal up to this point is to minimize outside subcontractor involvement except for marking spot removal locations. Generally only T3 CONTRACTORS workers have performed work up to this point.

#### **Post ACM Removal Construction:**

- Containment is still required since ACM is exposed. Disturbance to ACM and/or sheetrock dust, etc. can cause high fiber counts as determined by ongoing sampling. Should fiber counts reach 0.05 f/cc inside eth work area, all work is to be stopped. If fiber counts outside the containment elevate from ambient levels or exceed 0.01 f/cc, stop all work and clean the area.
- During this phase, complete showering is not required; however, two suits must be utilized with respirators. Workmen exiting the space should remove their suits and check their hands and feet for debris. A Hudson sprayer with water must be available for use to wash face and hands.
- The area is considered contaminated and must remain contained until the ceiling grid is fully installed.
- A T3 CONTRACTORS asbestos technician should police the area, picking up any debris and/or HEPA vacuuming the floor to insure the work area is kept clean.
- Once ceiling is fully installed, clean work area below and perform final (aggressive air) clearance sampling utilizing PCM (<0.01 f/cc 95% upper confidence limit, minimum volume 1200 L). (T3 CONTRACTORS Industrial Hygienist to determine number of samples required). A third party industrial hygienist must conduct air sampling (see below).</li>

#### **Post Final Clearance:**

- As a precaution, containment is left in place until all above ceiling work is complete including inspections, electrical work, etc. No carpeting can be installed until all above ceiling work is complete.
- When working above the ceiling grid, respiratory protection is enforced as a precaution only and full suits are required for workers working above the ceiling only. Showers are not required. This work can only be performed at night with HVAC off.
- Critical barriers above ceiling are removed at this time by T3 CONTRACTORS workers utilizing ACM procedures. (This should be performed at night while inspecting for debris, HVAC is off and after all ceiling penetrations are complete).
- Below ceiling work can proceed under non-containment conditions during day shifts.

#### Weekend Projects where all the Above Ceiling Work is Performed in One Weekend with HVAC Off

The Procedures are the same as #1 above, however if and only if HVAC is off during the entire weekend; critical barriers in the plenum are not required.

Final air clearance must be obtained prior to tenant reoccupation of the building or engaging HVAC system – NO EXCEPTIONS.

#### **Insurance for Procedures or Contractors Assistance Projects**

#### **Background to Project**

- Typically a General Contractor is involved or one of several trade subcontractors. These contractors have the need to access the plenum space where the fireproofing is located. Asbestos procedures are followed to prevent any contamination of contractors and the below ceiling tenant area.

#### Procedures

- Many buildings have different industrial hygiene programs, as well as different structural, mechanical and code specifications. Additionally, the type of asbestos, its percentage content in the fireproofing and the secondary fireproofing non-asbestos binders also vary.
- To accommodate requirements in our insurance policy and the different possible requirements of each building and associated owner; T3 CONTRACTORS utilizes a standard set of procedures as an absolute minimum on every contractor assist project as follows:
  - A. Horizontal surfaces are covered with poly.
  - B. All porous wall surfaces (cloth wallpaper, etc.) are covered with poly.
  - C. A decontamination chamber is utilized for entry/exit.
  - D. All occupants of the work area are required to wear protective clothing and respirators.
  - E. Mechanical systems to the floor being addressed and/or ducked supply and returns are sealed off with poly.
  - F. Noting that the purpose of the work is to penetrate the ceiling and access the plenum space, T3 CONTRACTORS removes ceiling tiles first by misting the top side of tiles with an encapsulant, surfactant and water mixture. Tiles are then vacuumed with a HEPA filtered vacuum until visually clean. Non-removed tiles adjacent to the opening are HEPA vacuumed.
  - G. The subcontractor personnel is allowed to access the opening to perform his work with a T3 CONTRACTORS employee by his side assisting in any asbestos related clean up or further requirements.
  - H. ACM removal, other than the HEPA vacuuming is not always encountered. If required, T3 CONTRACTORS removes small half dollar size spots of asbestos utilizing wet methods and assisted by a HEPA vacuum attachment to collect the minor amount of waste generated. The hangar or pin attachment is then shot into the decking utilizing a Hilti gun (or similar).

#### **Monitoring:**

- T3 CONTRACTORS requires that the owner retains an independent third party consultant to provide clearance sampling.
- Clearance criteria and containment specifications are provided by the Industrial Hygienist upon receiving the work scope with the general contractor and/or subcontractor. The acceptable minimum air clearance is 0.01 fiber/cc or equal to background samples prior to activity.

#### In Review:

- A contractors assist or procedures job requires minor asbestos removal and always incorporates a third party industrial hygienist. The work is never performed while the tenant space is occupied or the building mechanical is active. Clearance sampling is always conducted prior to re-occupancy by tenant.

#### <u>General</u>

All phase and final clearance sampling must be conducted by a third party industrial hygienist.

T3 CONTRACTORS will solicit pricing for services of industrial hygienist. Scheduling of industrial hygienist is the responsibility of Asbestos Project Manager. Sampling quantities can be confirmed by T3 CONTRACTORS from plans.

Work orders must be issued for all industrial hygienist work. Subcontracts are not required.

Base line samples must be collected prior to start of work. T3 CONTRACTORS can collect these samples. The Operations Manager shall designate locations. These locations are the same locations as the Phase and Final Clearance Sampling locations.

There must be one ambient sample for every Phase or Final Clearance Sample – NO EXCEPTIONS.

# N | V | 5

## Appendix B

**Daily Field Reports** 

Field Report			Page	of <u>2</u>		
	Project No.:	SMSD-21-10185 Project Name: Will Rogers ES H	IVAC Project			
ר N N	Project Add	Project Address: 2401 14 <sup>th</sup> Street, Santa Monica, CA				
	Date: 06/1	15/21 Arrival Time: 05:45 Departu	re Time: 15:30	,		
ALTA ENVIRONMENTAL	NV5 Personnel: Tom Jenkins, CSST					
Subcontractors on-site		T3 Contractors, AireMasters				
Client representative on-site		None				
Agency representative on-site		None				
Equipment on-site (NV5)		PPE, low-volume pumps, rotameter, microscope				
Equipment on-site (sub-contractors)		PPE, HEPA vacuums, glove bags, Hudson sprayers				

SUMMARY OF WORK PERFORMED

05:45: Tom Jenkins is on-site.

06:45: Tom meets with Juan Valdivia, Supervisor, with T3 Contractors. T3 has seven additional workers. Tom and Juan meet with AireMasters regarding the scope of work. T3, which awaiting delivery of equipment, will do clean demo of non-ACM roof flashings and remove other HVAC debris. Once equipment arrives, there are approximately 28 areas to abate surfacing from areas that are 3' x 1.5'. The surfacing does not have the same texture as stucco.

07:30: T3 has a safety meeting and then begins the clean demo work to remove the roof flashings. Removal of flashings begins.

09:00: Flashings removal continues. Cal-OSHA lead and SCAQMD notifications are verified. Training, medical, and fit test documents are verified for T3 workers and supervisor.

11:00: Crew breaks from lunch.

12:00: Crew returns from lunch. Begin set-up of glove-bags on the west side of Building E outside rooms 504 and 502. Each area consists of two, ~3' wide by 1' tall areas to remove texture on concrete; there is no stucco.

13:00: Glove-bag is set-up on the lower part of the Building E west wall outside room 504 (north area) and the lower part outside room 502 (south area). Air pumps are calibrated to 2.5L/minute and air monitoring begins OWA at upwind (south) and downwind (north).

13:15: Area is delineated with asbestos warning tape, there is poly on the ground, and the glove-bag is set-up; area passes visual inspection. Worker dons PPE and begins working using wet methods, HEPA vacuum, and hand tools on the lower area.

13:45: Glove-bags are set-up on Building F at the north end.

14:00: Behind the texture, which more results plaster, is plywood. Once all the texture is removed within the glove-bag and the glove-bag is removed, the workers will cut-out the plywood.

14:20: At the south area of Building E, the area has poly on the ground, asbestos warning tape around the area, and two glove bags (upper and lower) are set-up. Worker dons PPE and begins work on the lower area using the same practices.

Technician Name: Tom Jenkins, CSST

Technician Signature:

Tom Jenpins

**CONFIDENTIALITY:** The information herein is intended for the personal and confidential use of Alta Environmental's client. This may be an attorney-client communication and/or work product, and as such is privileged and confidential.

### **Field Report**

Page	of	2	

	Project No.: SMSD-21-10185	Project Name: Will Rogers ES H	/AC Project	
	Project Address: 2401 14th Street, Santa Monica, CA			
	Date: 06/15/21 Arrival T	ime: 05:45 Departure	e Time: 15:30	
ALTA ENVIRONMENTAL	NV5 Personnel: Tom Jenkins, C	SST		

SUMMARY OF WORK PERFORMED

15:15: Work concludes on the north endsof Building E. HEPA vacuum is used to clean debris from the abated area and then encapsulate is applied followed by a wet-wipe down. The glove bag and clean-up rags are placed in a #9 asbestos bag and goose-necked sealed. Bag will be stored in the locked T3 truck as the waste dumpster will arrive Thursday. The south area will be completed Ambient air monitoring ends. Air pumps are calibrated and at 2.5L/minute.

15:30 Tom and T3 are off-site.

Technician Name:

Tom Jenkins, CSST

Technician Signature:

Tom Jenpins

**CONFIDENTIALITY:** The information herein is intended for the personal and confidential use of Alta Environmental's client. This may be an attorney-client communication and/or work product, and as such is privileged and confidential.



1.4

Log Sheet

Project Name: V:	I Rogers HVAC P	voject	Date: 6- 16-	2021
Project Location: 2401 14 st, Sanla Mon. Tan Job No .: SMS D-21-10185				
Project/Area Descrip <u>Side of Bldg. t</u> <u>Bldg. G</u> Scope of Work: <u>In</u> <u>Holes being v</u> <u>doong clean</u> Type of Containmen Respiratory Protection Abatement Contractor Contractor Supervisor	Dion: Todays , West Side of mpacting Ext. WR made are gonna demo @ MPR. t: RWA + Glov- Dor: J2 face W Dor: T3 Dr: Jvan Val. Landy Florer Jim Byers ): OSY 5	Bildg.F Bildg.F be 1.5 e bag floo divia	sill be at t MPR Bldg &	e West passibly + met. soukers
Type of Sample	Number of Sample	es Taken	Highest (f/cc)	Lowest (f/cc)
Inside Work Area			ingricer (inde)	Lowest (#60)
Outside Work Area	2		-009	»07
Personal				
Clearance				
Background				
	neter Reading (Time re	eading was	taken/Actual Readin	q
NAVI				hà
	Other Contractors On-Site Contractor Activities			
	2			

۰,



Client: Snmuos

Page 1 of 7

Project Name: Pogers E.S. HVAC project

Alta Job No.: 5MSD-21-10185

TIME OF OBSERVATION	COMMENTS
~ 0545	NV5 Rep. Arrives on-site, work was'nt
	scheduled for 6 a.m.
~ 0645	
	workers.
~ 0700	R.F. checked worker certs while T3 set up.
~0-140	y workers were missing certs. only allowed
	certified workers to work until they
	provided Submital 5.
	-R.F. set up low flows (2)
	- workers donned p.p.e to start abatement
	workers are gome make Bx1.5' Holes in the
A-0	wall 4 per bldg.
~ 0800	workers started, only 4 with carts, the
	workers who haven't provided certs. continued setting up & also did clean demo of touvers
	CMPP Bidg.
~ 0900	MAYELA MARTINEZ FROM TO OFFICE SENT
	THE REST OF THE REQUIRED CERTS.
	ALL WORKERS ARE LERTIFIED & ABLE
~ 1100	Lynch, at this time workers finished (Bldg, E
	3 cuts of stanted @ Blog. Fafter lunch.
~ 1200	continued with removal. A couple of workers were
	setting up a containment on the roof of the
	MPR Bldg. for Ext. WALL LUTS. 2 workers also
	started setting up. Bldg. Gr.
	SMMUSD Kay arrived on site, R.F. walked
	Kay through site and gave a brief update. 1220 collected per to analyze.
/	+1220 collected per to analyze.
	Provided Attachment Map with completed areas.
M 1300	Aire Masters provided access to NUS R.F.
	so he can analyze Air samples.
-	WORKERS WERE Still setting up

For Bag-Out Shift Only

# of Bags	Manifest #

Alta Rep. Signature	N	$\sim$
Cert. Number:	17-6019	
Date: 6 · 16 - 20	121	



Client: Smmusp

Page 2 of 2

Project Name: ROGERS E.S. HVACPROJECT Alta Job No .: SMSJ-21-10185

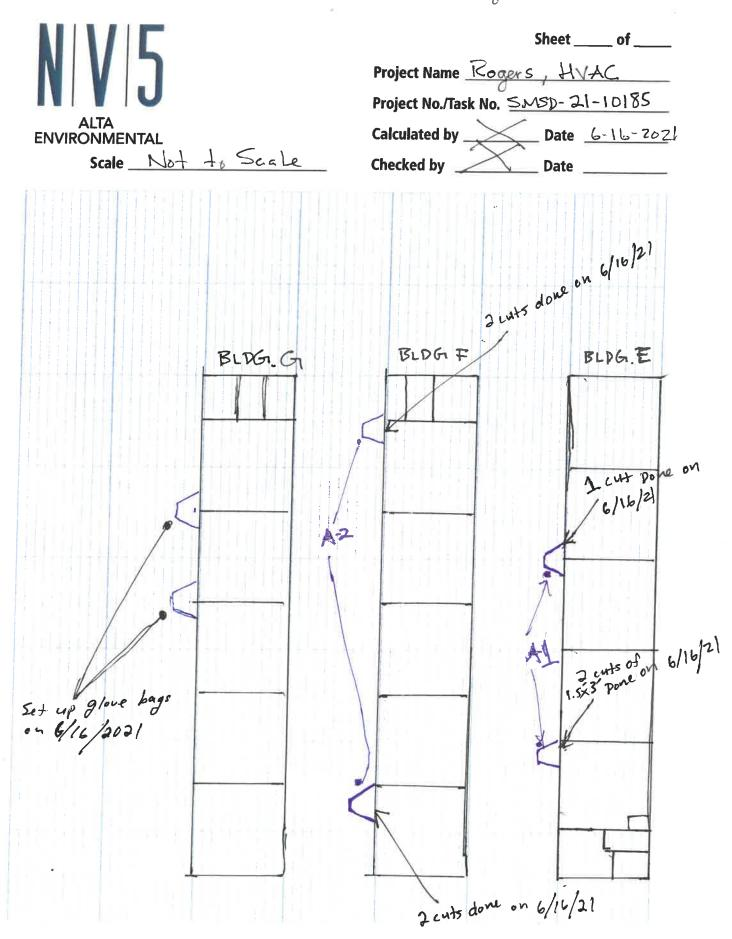
TIME OF OBSERVATION	COMMENTS
- [57;	Bldg. G on Foof. All greas were set up with tape (nobestes tap Drop poly & OWA sampler Methods used by 73 & equip - Glove bag wet wipe & Hepa vecuum as needed. Left site after visually inspecting all areas were clean & free of all dubri. I #9 Bags were collected (a) end of day
	7- #9 Bags were collected (a) end of day and stored in T3 Box truck until 40 yrd bin graines.

For Bag-Out Shift Only

# of Bags	Manifest #	

Alta Rep. Signature: M 2	
Cert. Number: 17-60/9	Ì
Date: 6-16-2021	

By : Randy Florer





±

Log Sheet

Project Name: Wi	11 Rogers Hvac 7	Project	Date: <u>6-17</u>	- 2021	
Project Location:	101 14th St. Santa	Moniza	Job No.: SMS	D-21-10185	
Project/Area Descri	ption: Todays W	ork wil	I be CF, C	MPR	
	V		. / .		
Coord of Martin F		1.0			
Scope of work:	xt. Wall cu	.75			
Type of Containmen	t: Glove bag	-			
Respiratory Protection	on: 1/2 Face	P/100			
Abatement Contract	1				
Contractor Supervise	or: Juan Val	divia			
	Pandy Flo				
	Jim Byers				
	y): <u>0730</u>			_	
Time Left (Military):		Sh	ift End Time:		
Type of Sample	Number of Sample	s Taken	Highest (f/cc)	Lowest (f/cc)	
Inside Work Area		$\wedge$			
Outside Work Area					
Personal	$ \ge $		X	X	
Clearance					
Background					
Manor	neter Reading (Time re	ading was	taken/Actual Readin	ig	
	/		/	1	
Other Contra	Other Contractors On-Site Contractor Activities				
		/			
/					

 $\mathbf{v}$ 



lient: <u>Smmu</u> roject Name: <u>Ro</u>	
TIME OF OBSERVATION	COMMENTS
~~~	of 30 RF arrived on site to very check
~ 0810	Randy Florer Verified workers Supervisor W7 workers - R.F. Left Site
	T3 started removal of ext styrcco wall
-	All work was being done in glove bug using hand tools and wet methods
~1200	Returned to site. for follow up

For Bag-Out	Shift Only
-------------	------------

1150

B

1

~ 1250 RF Did

G rs is f

hand

N

starting another cut

S/W

SN

leave site

by R.F. 3 cuts

tools 8

ic

inspected

0

da H

# of Bags	Manifest #

Alta Rep. Signature:	mi
Cert. Number:	
Date:	

complete visually clean d

methods

hishing up on

wet

@ N/w are complete

finished and worker is

1957

onewith



Log Sheet

Project Name:	Vill Rogers		Date: 6-7	18-21
0		Job No.:		
	tion: 1310ly J			
Scope of Work:	but bag cu	ts Or	ACM STC	(0
- Type of Containment	: Colore ba	9		
	n: Half-face		er isploof	ilters
Abatement Contracto	-	,		
Contractor Superviso	r: Juan Ualdiu	n		
Alta Rep. On-Site <u>:</u>	Carbany Bee	erril		
Project Manager <u>:</u>	Sim Byrer	ひ		
Time Arrived (Military):		Sł	nift Start Time:	
Time Left (Military): _	0840	Sł	nift End Time:	
Type of Sample	Number of Sample	s Taken	Highest (f/cc)	Lowest (f/cc)
Inside Work Area				
Outside Work Area				
Personal				
Clearance				
Background				
Manon	neter Reading (Time re	ading was	taken/Actual Readin	ng
/	/		1	1
Other Contractors On-Site			Contractor Activ	vities

NIVISONMENTAL ENVIRONMENTAL Client: <u>SMMUS</u> Project Name: <u>R</u>	
TIME OF OBSERVATION	COMMENTS
	Alta rep arrived to check in on Abalament Company TS inc. Supervisor June 4. Met up un the Alta rep and Dissussed Scope of Works for The day. Scope i Cileuc bag Cuts of 2'x4' on Exterior Stucco walls of Blog J per classroom in order to Later attach Exterior of Blog H 8 cuts in total. Alto same cuts in west Exterior of Blog H 8 cuts in total. Alta rep leaves Site at 0840, encl of Shift.

### For Bag-Out Shift Only

# of Bags	Manifest #		

Alta Rep. Signatur<u>e: Euhop</u> Cert. Number:\_\_\_\_\_ Date:\_\_\_\_\_77-21\_\_\_\_\_



1

Log Sheet

Project Name: W.W	me: Will Regers		Date: <u>7 - 20 - 21</u>		
Project Location:					
Project/Area Descrip					
Scope of Work: Pro	e Markel Stucio	uts/AL	M,		
		_			
	- la la gu	Dava F			
	t: Labre barg,	6			
Respiratory Protection	on: Half face, Pl	00 21120	2		
Abatement Contracte	or <u>: 73 <i>Env</i>.</u>				
Contractor Superviso	or: Jose Gutie	rrez			
Alta Rep. On-Site <u>:</u>	Carbany Berevril				
Project Manager:	Sin Bycres				
Time Arrived (Military):					
Time Left (Military):					
Type of Sample	Number of Sample	s Taken	Highest	(f/cc)	L₌owest (f/cc)
Inside Work Area					
Outside Work Area					
Personal					
Clearance					
Background					
Manometer Reading (Time read		eading was	taken/Actua	al Readin	g
/	1		/		1
Other Contractors On-Site			Contra	ctor Activ	rities

6



Client: <u>SMMUSD</u>

Project Name: Will Rogers

Alta Job No.:

Page / of <u></u>

	0
TIME OF OBSERVATION	COMMENTS
0730 -	Alla representative and T3 Env workers arrived at the site. T3 worker crew consists of
0800 -	Reyes; Sons Electrical Marked Varias army
•	on The West Exterior well of Bldg N, Feb 3 core Outs at the North Est wall of Bldg H Above
	The Arrende, 4 Core cuts at The Worth Licill of Bildy F Above Arrende, 3 (uts at The
North -0800-0830-	South Ext. Well of Bldg J above Arcede.
	was up todate. Workers bedin to set up The
	West Wall of Blog N, Attaching Obve beies and To Stucio wall. Also Drop Floor that is Secured
	with Duct Tape, becon and Caution type perimeter is addeed
0930 ~	Whater in gleve boy preats Stocco and cill of Stocio Debris is collected within The trave
5	bory. Glove borg is has a HEPA vore attached
1000 -	to it, and a Hudson sprayer. Alta rep does not see any visible dust leaving
	Flow bay and all Debris is being collected in the bay.
1100 - 1200	Lunch Break
1200 -	2) 1050 workers finished removing streed, at the West Ext. wall of Bldg N. After Lurch
	workers Mobilized to The North Arcade,
(	in The North wall of Bldg F, and Cuts in The
	Jorth wall of Bldg. J. FAIL Cots are Above
F	

#### For Bag-Out Shift Only

# of Bags	Manifest #

610.0	
Alta Rep. Signature:	
Cert. Number:	_
Date: 7-20-21	

N V 5	
ALTA ENVIRONMENTAL	
Sto	Page 2 of 2
Client:	Alta Job No.:
Project Name: <u>h</u>	1/11 Rocters ES Alta Job No.:
	COMMENTS
TIME OF OBSERVATION	
1230	Worker attaches clove and
1230-1300	Worker removing the Material Uses a connected
	runer, chuck the sponson woker hunder
	to it and a Husson sprayer. Cuts of Stuce thet wet during removal. Cuts of
	Stucio are 4"x4", v
1300-	
<u>.</u>	
ŀ	

For Bag-Out Shift Only

T of Bag out office offi									
# of Bags	Manifest #								
1	Physics -								

Alta Rep. Signature: Ekail	
Alta Rep. Signatur <u>e: Concert</u>	_
Cert Number:	_
Date: 7-20-21	_

# N | V | 5

## Appendix C

Perimeter and Clearance Air Sampling Data Sheets and Results



#### **Air Sampling Form**

Client:	SMMUSD	
Project No.:	5M 50-21-	-
Project Location:	ROGERS E.S. HUAC	•

Date: <u>6-16-20</u>2# Page: <u>1</u> of <u>1</u>

Sample #	Pump #	Sample Location	Туре	Activity in Progress	Start Time	Stop Time	LPM Start	LPM Stop	Volume	Fibers/ Fields	F/CC*
A-1	51604	Bidg. E (west)	ows	A.C.M Renewal	0740	1230	2.5	2.5	700	12.5/100	.009
A-2	102618.01	Bldg F (west)	6WA	1	0745	1225	2.5	2.5		10/100	007
		¥.	_								
			_								
			-								

Type: OWA = Outside Work Area; IWA = Inside Work Area; B = Background; P = Personal; C = Clearance

V

**Analytical Method:** 

PCM-Niosh 7400 V TEM-AHERA TEM-EPA Yamate NIOSH-7082/Pb

Sam			
Sam	nie	Med	12.
A CULLER	PIQ.	III GU	ru.

1

25 mm MCE 0.8 µg	V
25 mm MCE 0.45 µg	
37 mm MCE	

Sample Analysis: Alta On-site Outside Lab

Field Blank Sample # A - 3

Fiber/Fields 0/100

Lab Blank Sample # A- Y Fiber/Fields0/100 Microscopist: RANDY FLORES Microscope #: LEICA DM 500 Graticle field area (mm<sup>2</sup>): 0.00785 Filter area (mm<sup>2</sup>): 385 Q.C. slide readable: XeX Rotometer #:

Comments:

On-Site Technician: RANDY FLORES Signature: Man

Cert Number: 17-6019

Detection limit is 5.5 f/cc



Alta Environmental 3777 Long Beach Blvd. Long Beach CA 90807 Attn.: Jim Byers

Report Number 2145273

 Date Received
 07/21/2021

 Date Analyzed
 07/23/2021

 Date Reported
 07/23/2021

1508 East 33rd Street Signal Hill, CA 90755 Toll: 888-207-2022 Tel: 562-206-2770 Fax: 562-206-2773

Project Number Project Name Location PO Number WO Number	Will Rogers E.S.
Date Sampled Sampled By	07/20/2021 Carbany B.
Total Samples	5

Method of Anaylsis: NIOSH Method 7400

Test Report									
Lab ID / Customer ID	Description / Activity	Avg. Flow Rate (L/min)	Time (min.)	Volume (Liters)	Fibers Count	Fields Count	LOD (f/cc)	Results (f/mm2)	Results (f/cc)
<b>2145273-001</b> 0720-A1	North of Perimeter of West Ext. Wall of Bldg N	2.5	150	375	2.0	100	0.007	<7.0	<0.007
<b>2145273-002</b> 0720-A2	East End of North Arcade	2.5	120	300	0.0	100	0.009	<7.0	<0.009
<b>2145273-003</b> 0720-A3	West End of North Arcade	2.5	121	303	1.0	100	0.009	<7.0	<0.009
<b>2145273-004</b> 0720-A4	BLANK Field Blank				0.0	100	NA	<7.0	NA
<b>2145273-005</b> 0720-A5	BLANK Lab Blank				0.0	100	NA	<7.0	NA

\* All samples have been prepared and analyzed in accordance with the NIOSH 7400 method using "A" Counting Rules Issue 2, August 1994

\* OSHA PEL's are 1.0 f/cc for 30 minutes excursion and 0.1 f/cc for 8-hour Time Weighted Average (TWA).

\* Void 1= Overloaded with Fibers

\* Void 2= Overloaded with Particles

\* LOD= 5.5 fibers

\* Average Blank (f/field) = 0.000

Analyst - Justine Pablo

Approved Signatory - Cristina E. Tabatt

The limit of detection is 7 fibers/mm2. The laboratory is not responsible for data reported in fibers/cc as this data is dependent on volume collected by non-laboratory personnel. Results have been blank corrected using blanks submitted by customer or laboratory blank, as applicable. This report may not be reproduced except in full without written approval by AQ Environmental Laboratories LLC.



r

### **CHAIN OF CUSTODY**

1508 E. 33rd Street Signal Hill, CA 90755 562-206-2770 Tel 562-206-2773 Fax services@AQenvlabs.com

CUSTOMER INFORMATION       Turnaround Time       S         Company       Alta Environmental       Same Day       Fed         Address       3777 Long Beach Boulevard       1 Day       UPS         City/State/Zip       Long Beach, CA 90807       2 Day       USP         Contact       The second       3 Day       Drop         Contact       The second       3 Day       Drop         Cell       Same Day       Drop       Drop         Cell       Sold Age Second       Drop       Drop         Cell       Second       Othe       Drop         Fax       562/495-5877       Special Instructions:       CC (Carbarny)         Cell       Weekend       Othe       Othe         Fax       562/495-5877       Special Instructions:       CC (Carbarny)         Cell       Weekend       Othe       Othe         Fax       Social Instructions:       CC (Carbarny)       Verkorny         Project Name:       With Rogar ES       PO Number:       Vork Order No.:         Location:       Sampled By:       Sampled By:       Sampled By:       Sampled By:         PLM 400 Pt. Count (<0.25%)       NIOSH 7400A       Mold       Sample Lift       Bulk Sample	S Off Box r	I Wei Ema Fa: Verba Mai Pick up Pick up	ail 2 ai 2 ai 2 ai 2 p 2 (Pb) TTLC	/ia:
Address       3777 Long Beach Boulevard       1 Day       UPS         City/State/Zip       Long Beach, CA 90807       2 Day       UPS         Contact $\Im M$ $\Im M$ $\square$ $\square$ Office Phone       562/495-5777       5 Day       Drop         Cell       Weekend       Othe         Fax       562/495-5877       Special Instructions:         Email       CC : Carbony         PROJECT INFORMATION         Project Name:         Project Name: $\square$ Project Name: $\square$ $\square$ Project Number: $\square$ $\square$ Location:       Sampled By: $\square$ PLM       PCM       MOLD         Sampled By: $\square$ $\square$ PLM 400 Pt. Count (<0.25%)	S Off Box r Car Air Paint Wipe Soil Date	Verba Mai Pick up	eb	
City/State/Zip       Long Beach, CA 90807       2 Day       USP         Contact $\bigcirc in B \sqrt{ars}$ 3 Day $\square$ USP         Office Phone       562/495-5777       5 Day $\square$ $Drop         Cell       \bigcirc in B \sqrt{ars}       3 Day       \square Drop         Fax       562/495-5777       5 Day       \square Drop         Fax       562/495-5877       Special Instructions:       C \in (arbowy)         Project Name:       \bigcirc in Roger ES       PO Number:       Vork Order No.:         Project Number:       \bigcirc cation: \square Work Order No.:         Sampled By:       \square       NIOSH 7400A       \square         PLM       PCM       MOLD         Sampled By:       \square Work Order No.:         Sampled By:       \square \square \square         PLM 400 Pt. Count (<0.25%)$	S Off Box r Car Air Paint Wipe Soil Date	Fa: Verba Mai Pick up Pick up LEAD	ail pí al D al D p D P (Pb) TTLC	
Contact       Image: Second sec	Off Example of the second seco	Fa: Verba Mai Pick up Pick up LEAD	IX	
Office Phone       562/495-5777       5 Day       Drop         Cell       Weekend       Othe         Fax       562/495-5877       Special Instructions:         Email       CC: Carbony         PROJECT INFORMATION         Project Name:         With Roger ES       PO Number:         Project Name:       With Roger ES         Project Number:       Work Order No.:         Location:       Sampled By:         PLM       PCM         PLM 400 Pt. Count (<0.25%)	Box	Mai Pick up LEAD	al iil p p	
Cell       Weekend       Othe         Fax       562/495-5877       Special Instructions:         Email       CC 1 (arbony)         PROJECT INFORMATION         PROJECT INFORMATION         Project Name: $U(1)$ Rogar       ES       PO Number:         Project Name: $U(1)$ Rogar       ES       PO Number:         Project Number:       Work Order No.:       Sampled By:         Cocation:       Sampled By:       Spore Trap       Tape Lift         PLM EPA 600/M4-82-020       NIOSH 7400A       Spore Trap       Tape Lift         PLM 400 Pt. Count (<0.25%)	r	Pick up	P  (Pb)  TTLC	
Fax       562/ 495-5877       Special Instructions:         Email       CC: Carbony         PROJECT INFORMATION         Project Name:       With Roger ES         Project Number:       PO Number:         Location:       Work Order No.:         Sampled By:         PLM       PCM         PLM EPA 600/M4-82-020       NIOSH 7400A       MOLD         Spore Trap       D       Tape Lift       D         PLM 400 Pt. Count (<0.25%)       NIOSH 7400A       Mold         Sampled By:       VIOSH 7400A       Mold       Spore Trap       D         PLM 1000 Pt. Count (<0.25%)       NIOSH 7400A       Mold       Spore Trap       D         SAMPLE ID       SAMPLE TYPE       LOCATION         SAMPLE ID       SAMPLE TYPE       LOCATION         All Cost for of Revineter of Revine	Car Air Paint Wipe Soil Date	LEAD	5 ( <b>Pb)</b> TTLC	
Email       CC: Carbony         PROJECT INFORMATION         Project Name:       Will Rogar ES         Project Number:       Work Order No.:         Location:       Sampled By:         PLM       PCM         PLM 400 Pt. Count (<0.25%)	Air Paint Wipe Soil Date	LEAD	( <b>Pb)</b> TTLC	
PROJECT INFORMATION         Project Name:       Will Roger ES       PO Number:         Project Number:       Work Order No.:       Sampled By:         PLM       PCM       MOLD         PLM 400 Pt. Count (<0.25%)	Air Paint Wipe Soil Date	LEAD	( <b>Pb)</b> TTLC	
Project Name:       Will Roger ES       PO Number:         Project Number:       Work Order No.:       Sampled By:         PLM       PCM       MOLD         PLM EPA 600/M4-82-020       NIOSH 7400A       MolD         PLM 400 Pt. Count (<0.25%)	Air Paint Wipe Soil Date	LEAD	( <b>Pb)</b> TTLC	
Project Number:       Work Order No.:         Location:       Sampled By:         PLM       PCM         PLM EPA 600/M4-82-020       NIOSH 7400A         PLM 400 Pt. Count (<0.25%)	Air Paint Wipe Soil Date	LEAD	( <b>Pb)</b> TTLC	
Location: PLM PLM EPA 600/M4-82-020 PLM 400 Pt. Count (<0.25%) PLM 1000 Pt. Count (<0.1%) SAMPLE ID SAMPLE ID SAMPLE TYPE COCATION Morth of Perimeter of West Ext. Voll of Bldg N -A2 -A3 -A4 Field Blank Sample D	Air Paint Wipe Soil Date	LEAD	( <b>Pb)</b> TTLC	
PLM     PCM     MOLD       PLM EPA 600/M4-82-020     Inition Nitosh 7400A     Inition Spore Trap     Inition Trape Lift       PLM 400 Pt. Count (<0.25%)	Air Paint Wipe Soil Date	LEAD	( <b>Pb)</b> TTLC	
PLM EPA 600/M4-82-020 PLM 400 Pt. Count (<0.25%) PLM 1000 Pt. Count (<0.1%) SAMPLE ID SAMPLE TYPE LOCATION SAMPLE ID SAMPLE TYPE LOCATION 07720 - A1 PCM Air North of Perimeter of West Ext. Unil of Bldg N -A2 Eost End of North Arcade -A4 Field Blank -A4 Field Blank	Paint Wipe Soil Date	C	TTLC	
PLM EPA 600/M4-82-020 PLM 400 Pt. Count (<0.25%) PLM 1000 Pt. Count (<0.1%) SAMPLE ID SAMPLE TYPE SAMPLE ID SAMPLE TYPE SAMPLE ID SAMPLE TYPE LOCATION North of Perimeter of West Ext. Unil of Bldg N -AZ -AZ -AJ -AY Field Blank Subset End of North Arcede	Paint Wipe Soil Date	C	TTLC	
PLM 1000 Pt. Count (<0.1%) SAMPLE ID SAMPLE TYPE LOCATION 3720 - AI PCM Air North of Perimeter of West Ext. Unil of Bldg N -AZ East End of North Arcede -AJ Luest End of North Arcede -AY Field Blank	Wipe Soil Date	C Start Time	Avg	Volum
SAMPLE ID SAMPLE TYPE LOCATION D720-AI PCM Air North of Perimeter of West Ext. Vall of Bldg N -AZ East End of North Arcade -AJ L West End of North Arcade -AY Field Blank	Soil Date	Start Time	Avg	Volum
2720-AI PCM Air North of Perimeter of West Ext. Unil of Bldg N -AZ East End of North Arcede -AJ L West End of North Arcede -AY Field Blank /	Date	Start Time	Avg	Volum
1720-AI PCM Air North of Perimeter of West Ext. Wall of Bldg N -AZ East End of North Arceade -AJ West End of North Arceade -AY Field Blanks			J Avg	I VUIUII
-AZ West Ext. voll of Bldg N -AZ East End of North Arcode -AJ West End of North Arcode -AJ Field Blank /			Flow Rate	
-AZ East End of North Arcede -AJ west End of North Arcede -AY Field Blanks	7-20-21	00000	2.5	375
-Ay Field Blanks		1230	2.5	930
		1232	2.5	302.5
-AS Lab Riants	(		1935 195	
		66585555555		
		********		WILL'A MORA HIS
elinquished By: Curbany Becerril Received By:	Jn			
ate/Time: <u>7 - 21 - 21</u> Date/Time:	7/2	1/21 11:	:00	
Page_1 of_1			Lab Form Ver. 08241	



#### **Air Sampling Form**

Client: SMMUSD Project No.: Project Location: Uill Rogurg

Date: 7-20-21 Page: ( of )

Detection limit is 5.5 f/cc

Sample #	Pump #	Sample Location	Туре	Activity in	Start	Stop	LPM	LPM		Fibers/	
	#		Type	Progress	Time	Time	Start	Stop	Volume	Fields	F/CC*
0720-A1		North of Carloinnent incineter West of Tildo N East End of North Marcade	0LA	Abatement	0830	1100	2.5	2.5	375		
-A2		West End of South Arcude			1230	1430	2.5	2.5	300		
-43		that of South Arcide	1	ŀ	1232	1435	2.5	2.5	303		
							_				
						_				*	

Type: OWA = Outside Work Area; IWA = Inside Work Area; B = Background; P = Personal; C = Clearance

Analytical Method: Sample Analysis: PCM-Niosh 7400 Alta On-site **TEM-AHERA** Outside Lab TEM-EPA Yamate NIOSH-7082/Pb Field Blank Sample # Sample Media: Fiber/Fields 25 mm MCE 0.8 µg 25 mm MCE 0.45 µg 37 mm MCE

Microscopist: Microscope #: Graticle field area (mm<sup>2</sup>): Filter area (mm<sup>2</sup>): Q.C. slide readable: Rotometer #:

Lab Blank	
Sample #	
Fiber/Fields	

On-Site Technician: Curba هر: Signature Au Cert Number:

Comments:

\\server-lb-1\ctldata\alta documents\field forms\whs\air sampling form2011.doc

6 6 7

# N | V | 5

## Appendix D

**Employee Certifications** 

Certificate Of Completion Asbestos Building Inspector Refresher Course DOSH #:CA-015-06 Carbany Becerril ABIR0714210006N26992					
Course Start Date This course satisfies the education requirements for Department of Industr Nation 1100 Technology C	Michael W Training D 7/14/2021 Trse End Date Asbestos accreditation under the Toxic Substances Control ial Relations, Division of Occupational Safety and Health of t NATEC International, Inc. ASSOCIATION OF Training and Envi Tircle- Suite A, Anaheim, CA 92805 • www	Pirector          1       7/14/2022         ate       Expiration Date         Act, Title II. This course has been approved by the         he State of California         Tronmental Consulting         v.natecintl.com • 800-969-3228			
Important Industry Contacts CAL-OSHA: Ph# (916) 574-2993 (916) 483-0572 Fax Notification Web: www.dir.ca.gov or calosha.com CDPH/CLPPB:Ph# (510) 620-5600 Web: www.cdph.ca.gov/programs/CLPPB SCAQMD: Ph# (909) 396-3739 Fax#(909) 396-3342 BAAQMD: Ph# (415) 749-4762	NATEC International, Inc. National Association of Training and Environmental Consulting Anaheim, CA • Oakland, CA • Fresno, CA • Sacramento, CA A s b e s t o s • L e a d • M o l d • H A Z W O P E R P.O. Box 25205 Anaheim, CA 92825-5205 (714) 678-2750, (800) 969-3228, Fax (714) 678-2757 www.natecintl.com	NATEC International, Inc.         National Association of Training and Environmental Consulting         *Note: Card is not suitable substitute for certificate and is not accepted by SCAQMD as proof of certification         *Note: Card is not suitable substitute for certificate and is not accepted by SCAQMD as proof of certification         *Note: Card is not suitable substitute for certificate and is not accepted by SCAQMD as proof of Certification         *Note: Card is not suitable substitute for certificate and is not accepted by SCAQMD as proof of Certification         Michael Environmental Consulting         Michael Scapeted by SCAQMD as proof of Certification         Certification Eor         Asbestos Building Inspector Refresher Course         Expiration: 7/14/2022         7/14/2021         Michael W. Homer         Training Date         ABIR0714210006N26992         Training Director			

# State of California Division of Occupational Safety and Health Certified Site Surveillance Technician

# Randolph J Flores

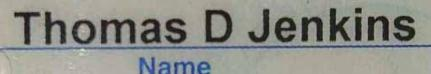


# Certification No. 17-6019 Expires on -09/12/22

This certification was issued by the Division of Occupational Safety and Health as authorized by Sections 7180 et seq. of the Business and Professions Code.

And a fully product of a second


# State of California Division of Occupational Safety and Health Certified Site Surveillance Technician



Certification No. 19-6698

# Expires on \_\_\_\_01/14/22

This certification was issued by the Division of Occupational Safety and Health as authorized by Sections 7180 et seq. of the Business and Professions Code.



# N | V | 5

# Appendix E

**Contractor Closeout Documents** 



State of California



**Department of Industrial Relations** 

DIVISION OF OCCUPATIONAL SAFETY AND HEALTH

# Certificate of Registration for Asbestos-related Work

Certificate No. \_\_\_\_\_1029

Expiration Date

9/20/2021

# **T3 Contractors Corp.**

#### (Name of Employer)

is duly registered by the Division of Occupational Safety and Health in accordance with the California Administrative Code, Title 8, Article 2.5 for asbestos-related work.

unati 9/20/2020 Effective Date 867365 Contractor's License No

This registration is valid only when the following requirements and conditions are met:

- 1. The registered employer shall safely perform asbestos-related work in compliance with relevant occupational safety and health regulations.
- 2. The registered employer shall notify the Division of changes in work locations or conditions as specified by Section 341.9 of Title 8 of the California Administrative Code.
- 3. The registered employer shall post a sign readable at 20 feet at the location of any asbestos-related work stating:

#### Danger - Asbestos May Cause Cancer - Causes Damage to Lungs Authorized Personnel Only

- 4. A copy of the registration shall be posted at the jobsite beside the Cal-OSHA poster.
- The registered employer shall provide a copy of this registration certificate to the prime contractor and any other employers at the site before the commencement of any asbestos-related work.
- 6. The registered employer shall conduct a safety conference prior to the commencement of any asbestos-related work as specified by Section 341.11 of Title 8 of the California Administrative Code.
- The registered employer acknowledges the Division's right to revoke or suspend this registration as provided by Section 341.14 of Title 8 of the California Administrative Code.



# **CERTIFICATE OF LIABILITY INSURANCE**

DATE (MM/DD/YYYY) 04/15/2021

THIS CERTIFICATE IS ISSUED AS A MATTER OF INFORMATION ONLY AND CONFERS NO RIGHTS UPON THE CERTIFICATE HOLDER. THIS CERTIFICATE DOES NOT AFFIRMATIVELY OR NEGATIVELY AMEND, EXTEND OR ALTER THE COVERAGE AFFORDED BY THE POLICIES BELOW. THIS CERTIFICATE OF INSURANCE DOES NOT CONSTITUTE A CONTRACT BETWEEN THE ISSUING INSURER(S), AUTHORIZED REPRESENTATIVE OR PRODUCER, AND THE CERTIFICATE HOLDER.										
IMPORTANT: If the certificate holder is if SUBROGATION IS WAIVED, subject t this certificate does not confer rights to	o the	term	s and conditions of the po	blicy, ce	rtain policies	DITIONAL II	NSURED provisio an endorsement	ons or be t. A state	endor: ement (	sed. on
PRODUCER	_			CONTA NAME:		lke				
Foundation Risk Partners dba Millennium Risk	Mgmt	& Ins	Services	PHONE (A/C, N E-MAIL	(818) 84	44-4118		FAX	(949) (	679-7240
License #0M93299	License #0M93299				SS: MHilke@r	ncsins.com		(A/C, No):	(=,	
550 N Brand Blvd #1100				ADDRE						
Glendale, CA 91203				INSURE	A1	Insurance Col			-	NAIC # 17370
INSURED					RB: Key Risk	Insurance Co	mpany			10885
T3 Contractors Corp					RC: Great Div					25224
17130 Van Buren Blvd Ste 53				INSURE						
Riverside, CA 92504				INSURE						
				INSURE	RF:				-	
			NUMBER: 21-22 GL AU				<b>REVISION NUME</b>	BER:		
INDICATED. NOTWITHSTANDING ANY REQU CERTIFICATE MAY BE ISSUED OR MAY PERT EXCLUSIONS AND CONDITIONS OF SUCH PO	THIS IS TO CERTIFY THAT THE POLICIES OF INSURANCE LISTED BELOW HAVE BEEN ISSUED TO THE INSURED NAMED ABOVE FOR THE POLICY PERIOD INDICATED. NOTWITHSTANDING ANY REQUIREMENT, TERM OR CONDITION OF ANY CONTRACT OR OTHER DOCUMENT WITH RESPECT TO WHICH THIS CERTIFICATE MAY BE ISSUED OR MAY PERTAIN, THE INSURANCE AFFORDED BY THE POLICIES DESCRIBED HEREIN IS SUBJECT TO ALL THE TERMS, EXCLUSIONS AND CONDITIONS OF SUCH POLICIES. LIMITS SHOWN MAY HAVE BEEN REDUCED BY PAID CLAIMS.									
INSR LTR TYPE OF INSURANCE		SUBR WVD	POLICY NUMBER		POLICY EFF (MM/DD/YYYY)	POLICY EXP (MM/DD/YYYY)		LIMITS	\$	
							EACH OCCURRENCE		<b>\$</b> 2,00	0,000
							DAMAGE TO RENTED PREMISES (Ea occurr	o rence)	<mark>\$</mark> 100,	000
A Pollution Liability Professional Liability (claims made)							MED EXP (Any one pe	erson)	\$ 5,00	0
	Y	Y	Y ECP2011069-17		03/01/2021	03/01/2022	PERSONAL & ADV IN	JURY	Ψ	0,000
							GENERAL AGGREGA			
							PRODUCTS - COMP/		\$ 2,00	0,000
AUTOMOBILE LIABILITY							COMBINED SINGLE L (Ea accident)	.IMIT	\$ 1,00	0,000
							BODILY INJURY (Per	person)	\$	
B OWNED SCHEDULED AUTOS ONLY	Y	Y	BAP2031351-11		03/01/2021 03	03/01/2022	BODILY INJURY (Per a	accident)	\$	
HIRED AUTOS ONLY NON-OWNED AUTOS ONLY				51			PROPERTY DAMAGE \$		\$	
							in or doordonic		\$	
UMBRELLA LIAB X OCCUR							EACH OCCURRENCE		\$ 5,00	0,000
A X EXCESS LIAB CLAIMS-MADE			FFX2014181-16		03/01/2021	02/01/2022	AGGREGATE		\$ 5,00	0,000
DED X RETENTION \$ 0							(over GL PL EO A	LED	\$	
WORKERS COMPENSATION AND EMPLOYERS' LIABILITY								OTH- ER	*	
C OFFICER/MEMBER EXCLUDED?	N/A	Y	WCA2011062-17		03/01/2021	03/01/2022			\$ 1,000	
(Mandatory In NH)		· ·			00/01/2021	00/01/2022	E.L. DISEASE - EA EM	PLOYEE	\$ 1,000	0,000
If yes, describe under DESCRIPTION OF OPERATIONS below							E.L. DISEASE - POLIC		\$ 1,000	
DESCRIPTION OF OPERATIONS / LOCATIONS / VEHICL	ES (AC	ORD 1	01, Additional Remarks Schedule,	may be a	ttached if more sp	ace is required)				
Re: Will Rogers ES, 2401 14th St., Santa Monio				-		· · · · · · · · · · · · · · · · · · ·				
Scorpio Enterprises dhe Aire Masters Air Candi			0							
Scorpio Enterprises dba Aire-Masters Air Condi written contract, are named as additional insure	d for (	g, me Gener	santa Monica-Malibu Unified	School : npleted	District, SMB M pps: Auto addI i	anagement So nsured: with w	ervices, when requir aivers for GL Auto	red by		
per forms attached. *30 day notice of cancellation	on wit	h 10 d	ays for non-pay.							
CERTIFICATE HOLDER				CANC	ELLATION				_	
Should any of the above described policies be cancelled before The Expiration Date Thereof, notice will be delivered in ACCORDANCE WITH THE POLICY PROVISIONS.					BEFORE					
				AUTHO	RIZED REPRESEN	TATIVE				
Santa Fe Springs CA 90670										

The ACORD name and logo are registered marks of ACORD

© 1988-2015 ACORD CORPORATION. All rights reserved.

# DESIGNATED CONSTRUCTION PROJECT(S) GENERAL AGGREGATE LIMIT – COVERAGE A & D – AUTOMATIC STATUS

Policy Number	Policy Effective Date	Policy Expiration Date	Endorsement Effective Date
ECP2011069-17	3/1/2021	3/1/2022	3/1/2021

This endorsement modifies insurance provided under the following:

### ENVIRONMENTAL COMBINED POLICY

**SECTION V – LIMITS OF INSURANCE** is amended by the addition of the following terms and conditions when you have agreed in writing in a contract or agreement, in effect during this **policy period**, with any person or organization for whom you are performing operations, that a per-project aggregate will apply:

- I. For all amounts which the **insured** becomes legally obligated to pay as damages caused by **occurrences** under **SECTION I COVERAGE A BODILY INJURY AND PROPERTY DAMAGE LIABILITY** and **Coverage D.1 Contractors Pollution Legal Liability** and **Coverage D.4 Microbial Substance Contractors Pollution Liability** which can be attributed only to **covered operations** at a single project:
  - 1. A separate Per-Project Aggregate Limit applies to each project, and that limit is equal to the lesser of:
    - a. The applicable General Aggregate Limit; or
    - **b.** \$2,000,000.
  - The Per-Project Aggregate Limit is the most we will pay for the sum of all damages under COVERAGE A BODILY INJURY AND PROPERTY DAMAGE LIABILITY and Coverage D.1 – Contractors Pollution Legal Liability and Coverage D.4 – Microbial Substance Contractors Pollution Liability except damages because of bodily injury or property damage included in the products-completed operations hazard, regardless of the number of: a. Insureds:
    - **b.** Claims made or suits brought; or
    - c. Persons or organizations making claims or bringing suits.
  - 3. Any payments made under COVERAGE A BODILY INJURY AND PROPERTY DAMAGE LIABILITY and Coverage D.1 Contractors Pollution Legal Liability and Coverage D.4 Microbial Substance Contractors Pollution Liability for damages shall reduce the Per-Project Aggregate Limit for that particular project. Such payments shall not reduce the applicable General Aggregate Limit nor shall they reduce any other Per-Project Aggregate Limit for any other project.
  - 4. The applicable limits for Each Occurrence, Damage To Premises Rented To You continue to apply. However, instead of being subject to the applicable General Aggregate Limit, such limits will be subject to the applicable Per-Project Aggregate Limit.
  - 5. Regardless of the number of projects covered under this policy, the most we will pay under the terms and conditions of this endorsement is \$5,000,000.
- II. For all amounts which the insured becomes legally obligated to pay as damages caused by occurrences under SECTION i COVERAGE A BODILY INJURY AND PROPERTY DAMAGE LIABILITY and Coverage D.1 Contractors Pollution Legal Liability and Coverage D.4 Microbial Substance Contractors Pollution Liability which cannot be attributed only to covered operations:
  - 1. Any payments made under SECTION I -COVERAGE A BODILY INJURY AND PROPERTY DAMAGE LIABILITY and Coverage D.1 Contractors Pollution Legal Liability and Coverage D.4 Microbial Substance Contractors Pollution Liability for damages shall reduce the amount available under the General Aggregate Limit or the Products Completed Operations Aggregate Limit, whichever is applicable; and
  - 2. Such payments shall not reduce any Per-Project Aggregate Limit.
- III. When coverage for liability arising out of the **products-completed operations hazard** is provided, any payments for damages because of **bodily injury** or **property damage** included in the **products-completed operations hazard** will reduce the Products-Completed Operations Aggregate Limit, and not reduce the General Aggregate Limit nor the Per-Project Aggregate Limit.

- IV. If the applicable project has been abandoned, delayed, or abandoned and then restarted, or if the authorized contracting parties deviate from plans, blueprints, designs, specifications or timetables, the particular project will still be deemed to be the same project.
- V. The provisions of SECTION V LIMITS OF INSURANCE not otherwise modified by this endorsement shall continue to apply as stipulated.
- VI. This endorsement does not apply to any Designated Construction Project(s) which has been specifically endorsed to this policy on a General Aggregate Limit endorsement showing the Designated Construction Project(s) in a SCHEDULE.

# ALL OTHER TERMS AND CONDITIONS OF THE POLICY SHALL APPLY AND REMAIN UNCHANGED.

# ADDITIONAL INSURED -- OWNERS, LESSEES OR CONTRACTORS AUTOMATIC STATUS - COMPLETED OPERATIONS - COVERAGE A, D.1 & D.4

Policy Number	Policy Effective Date	Policy Expiration Date	Endorsement Effective Date
ECP2011069-17	3/1/2021	3/1/2022	3/1/2021

This endorsement modifies insurance provided under the following:

### **ENVIRONMENTAL COMBINED POLICY**

- I. SECTION III WHO IS AN INSURED is amended to include as an additional insured:
  - 1. Any person or organization for whom you have performed operations when you and such person or organization have agreed in writing in a contract or agreement, in effect during this **policy period**, that such person or organization be added as an additional **insured** on this policy; and
  - 2. Any other person or organization you are explicitly required to add as an additional insured under the contract or agreement described in Paragraph 1. above.

Such contract or agreement must be executed and in effect prior to the performance of **your work** included in the **products-completed operations hazard** which is the subject of such contract or agreement.

Such person(s) or organization(s) is an additional **insured** only with respect to liability for **bodily injury** or **property damage** under **SECTION I** – **COVERAGE A** – **BODILY INJURY AND PROPERTY DAMAGE LIABILITY**, **Coverage D.1** – **Contractors Pollution Legal Liability** and **Coverage D.4** – **Microbial Substance Contractors Pollution Liability**, directly caused by **your work** performed for the additional **insured** described in Paragraph **1**. or **2**. above, and included in the **products-completed operations hazard**.

However, the insurance afforded to such additional insured described above:

- a. Only applies to the extent permitted by law; and
- b. Will not be broader than that which you are required by the contract or agreement to provide for such additional **insured**; and
- c. Will not extend beyond that which is provided to you in this policy.
- II. With respect to the insurance afforded to these additional insureds, the following additional exclusions apply:

This insurance does not apply to:

- a. Bodily injury or property damage arising out of the rendering of, or the failure to render, any professional architectural, engineering or surveying services, including:
  - (1) The preparing, approving, or failing to prepare or approve, maps, shop drawings, opinions, reports, surveys, field orders, change orders or drawings and specifications; or
  - (2) Supervisory, inspection, architectural or engineering activities.

This exclusion applies even if the **claims** against any **insured** allege negligence or other wrongdoing in the supervision, hiring, employment, training or monitoring of others by that **insured**, if the **occurrence** which caused the **bodily injury** or **property damage** involved the rendering of, or the failure to render any professional architectural, engineering or surveying services.

III. With respect to the insurance afforded to these additional insureds, the following is added to SECTION V – LIMITS OF INSURANCE:

The most we will pay on behalf of the additional insured is the amount of insurance:

- 1. Required by the contract or agreement described in Paragraph I.1.; or
- 2. Available under the applicable limits of insurance;

whichever is less.

This endorsement shall not increase the applicable limits of insurance.

IV. With respect to the insurance afforded to these additional insureds, the following is added to SECTION VI-

# **REPORTING, DEFENSE, SETTLEMENT & COOPERATION:**

## 1. Duties -- Additional Insured

An additional **insured** must see to it that:

- a. We are notified in writing as soon as practicable of an occurrence which may result in a claim or suit;
- b. We receive written notice of a claim or suit as soon as practicable; and
- c. A request for defense and indemnity of the claim or suit will promptly be brought against any policy issued by another insurer under which the additional insured may be an insured in any capacity. This provision does not apply to insurance on which the additional insured is a Named Insured, if the contract or agreement requires that this coverage be primary and noncontributory.
- V. SECTION VII CONDITION 10. Other Insurance is amended by the addition of the following which supersedes any provision to the contrary:

## **Primary And Noncontributory Insurance**

This insurance is primary to and will not seek contribution from any other insurance available to a person(s) or organization(s) included as an additional **insured** under this endorsement provided that:

- 1. The additional insured person(s) or organization(s) is a Named Insured under such other insurance; and
- 2. You have agreed in writing in a contract or agreement, in effect during this **policy period**, that this insurance would be primary and would not seek contribution from any other insurance available to the additional **insured** person(s) or organization(s). Such contract or agreement must be executed and in effect prior to the performance of **your** work included in the **products-completed operations hazard** which is the subject of such contract or agreement.

However, this provision does not apply if the other insurance available to the person(s) or organization(s) included as an additional **insured** is Owners and Contractors Protective Liability, Railroad Protective Liability, or similar project-specific, primary insurance.

VI. This endorsement does not apply to an additional insured which has been added to this policy by an endorsement showing the additional insured in a SCHEDULE of additional insureds, and which endorsement applies to that designated additional insured.

# ALL OTHER TERMS AND CONDITIONS OF THE POLICY SHALL APPLY AND REMAIN UNCHANGED.

# ADDITIONAL INSURED -- OWNERS, LESSEES OR CONTRACTORS AUTOMATIC STATUS -- ONGOING OPERATIONS -- COVERAGE A, B, D.1 & D.4

Policy Number	Policy Effective Date	Policy Expiration Date	Endorsement Effective Date
ECP2011069-17	3/1/2021	3/1/2022	3/1/2021

This endorsement modifies insurance provided under the following:

#### ENVIRONMENTAL COMBINED POLICY

- I. SECTION III WHO IS AN INSURED is amended to include as an additional insured:
  - 1. Any person or organization for whom you are performing operations when you and such person or organization have agreed in writing in a contract or agreement, in effect during this **policy period**, that such person or organization be added as an additional **insured** on this policy; and
  - 2. Any other person or organization you are explicitly required to add as an additional **insured** under the contract or agreement described in Paragraph 1. above.

Such contract or agreement must be executed and in effect prior to the performance of **your work** which is the subject of such contract or agreement.

Such person(s) or organization(s) is an additional **insured** only with respect to liability for **bodily injury** or **property damage** under SECTION I – COVERAGE A – BODILY INJURY AND PROPERTY DAMAGE LIABILITY, **Coverage D.1 – Contractors Pollution Legal Liability** and **Coverage D.4 – Microbial Substance Contractors Pollution Liability**, or personal injury or advertising injury under SECTION I - COVERAGE B – PERSONAL AND ADVERTISING INJURY LIABILITY directly caused by:

- a. Your acts or omissions; or
- b. The acts or omissions of those acting on your behalf;

in the performance of your ongoing operations for the additional insured described in Paragraph 1. or 2. above.

However, the insurance afforded to such additional **insured** described above:

- a. Only applies to the extent permitted by law; and
- b. Will not be broader than that which you are required by the contract or agreement to provide for such additional insured, and
- c. Will not extend beyond that which is provided to you in this policy.

A person's or organization's status as an additional **insured** under this endorsement ends when your operations for the person or organization described in Paragraph 1. above are completed.

II. With respect to the insurance afforded to these additional insureds, the following additional exclusions apply:

This insurance does not apply to:

- a. Bodily injury, property damage or personal and advertising injury arising out of the rendering of, or the failure to render, any professional architectural, engineering or surveying services, including:
  - (1) The preparing, approving, or failing to prepare or approve, maps, shop drawings, opinions, reports, surveys, field orders, change orders or drawings and specifications; or
  - (2) Supervisory, inspection, architectural or engineering activities.

This exclusion applies even if the **claims** against any **insured** allege negligence or other wrongdoing in the supervision, hiring, employment, training or monitoring of others by that **insured**, if the **occurrence** which caused the **bodily injury** or **property damage**, or the offense which caused the **personal and advertising injury**, involved the rendering of, or the failure to render any professional architectural, engineering or surveying services.

- b. Bodily injury or property damage occurring after:
  - (1) All work, including materials, parts or equipment furnished in connection with such work, on the project (other than service, maintenance or repairs) to be performed by or on behalf of the additional **insured**(s) at the location of the **covered operations** has been completed; or

- (2) That portion of **your work** out of which the injury or damage arises has been put to its intended use by any person or organization other than another contractor or subcontractor engaged in performing operations for a principal as a part of the same project.
- III. With respect to the insurance afforded to these additional insureds, the following is added to SECTION V LIMITS OF INSURANCE:

The most we will pay on behalf of the additional insured is the amount of insurance:

- 1. Required by the contract or agreement described in Paragraph I.1.; or
- 2. Available under the applicable limits of insurance;

whichever is less.

This endorsement shall not increase the applicable limits of insurance.

IV. With respect to the insurance afforded to these additional insureds, the following is added to SECTION VI – REPORTING, DEFENSE, SETTLEMENT & COOPERATION:

#### 1. Duties -- Additional Insured

An additional insured must see to it that:

- a. We are notified in writing as soon as practicable of an occurrence or offense which may result in a claim or suit;
- b. We receive written notice of a claim or suit as soon as practicable; and
- c. A request for defense and indemnity of the claim or suit will promptly be brought against any policy issued by another insurer under which the additional insured may be an insured in any capacity. This provision does not apply to insurance on which the additional insured is a Named Insured, if the contract or agreement requires that this coverage be primary and noncontributory.
- V. SECTION VII CONDITION 10. Other Insurance is amended by the addition of the following which supersedes any provision to the contrary:

## **Primary And Noncontributory Insurance**

This insurance is primary to and will not seek contribution from any other insurance available to a person(s) or organization(s) included as an additional **insured** under this endorsement provided that:

- 1. The additional insured person(s) or organization(s) is a Named Insured under such other insurance; and
- 2. You have agreed in writing in a contract or agreement, in effect during this **policy period**, that this insurance would be primary and would not seek contribution from any other insurance available to the additional **insured** person(s) or organization(s). Such contract or agreement must be executed and in effect prior to the performance of **your** work which is the subject of such contract or agreement.

However, this provision does not apply if the other insurance available to the person(s) or organization(s) included as an additional **insured** is Owners and Contractors Protective Liability, Railroad Protective Liability, or similar project-specific, primary insurance.

VI. This endorsement does not apply to an additional **insured** which has been added to this policy by an endorsement showing the additional **insured** in a **SCHEDULE** of additional **insureds**, and which endorsement applies to that designated additional **insured**.

ALL OTHER TERMS AND CONDITIONS OF THE POLICY SHALL APPLY AND REMAIN UNCHANGED.

# WAIVER OF SUBROGATION (TRANSFER OF RIGHTS OF RECOVERY AGAINST OTHERS TO US) AUTOMATIC STATUS – COVERAGE A, B & D

Policy Number	Policy Effective Date	Policy Expiration Date	Endorsement Effective Date	
ECP2011069-17	3/1/2021	3/1/2022	3/1/2021	

This endorsement modifies insurance provided under the following:

#### ENVIRONMENTAL COMBINED POLICY

I. The following is added to Paragraph 17. Subrogation of SECTION VII – CONDITIONS:

We waive any right of recovery against any person(s) or organization(s) because of payments we make under COVERAGE A – BODILY INJURY AND PROPERTY DAMAGE LIABILITY, COVERAGE B – PERSONAL AND ADVERTISING INJURY LIABILITY, and COVERAGE D – CONTRACTORS POLLUTION LIABILITY under this policy.

Such waiver by us applies only if:

- 1. The **insured** has agreed in writing in a contract or agreement with such person(s) or organization(s) to waive its right of recovery; and
- 2. The insured has waived its right of recovery against such person(s) or organization(s) prior to loss.

This waiver does not apply in any jurisdiction where such waiver is held to be illegal or against public policy or in any situation where the person(s) or organization(s) against whom subrogation is to be waived is found to be solely negligent.

This endorsement does not apply to any person(s) or organization(s) designated in a **SCHEDULE** of person(s) or organization(s) against whom rights of recovery have been waived.

# ALL OTHER TERMS AND CONDITIONS OF THE POLICY SHALL APPLY AND REMAIN UNCHANGED.

# WAIVER OF OUR RIGHT TO RECOVER FROM OTHERS ENDORSEMENT - CALIFORNIA

We have the right to recover our payments from anyone liable for an injury covered by this policy. We will not enforce our right against the person or organization named in the Schedule. (This agreement applies only to the extent that you perform work under a written contract that requires you to obtain this agreement from us.)

You must maintain payroll records accurately segregating the remuneration of your employees while engaged in the work described in the Schedule.

The additional premium for this endorsement shall be 0.00% of the California workers' compensation premium otherwise due on such remuneration.

Schedule

#### Person or Organization

Any Principal wherein such waiver has been included before loss as part of a contractual undertaking by the Named Insured.

This endorsement changes the policy to which it is attached and is effective on the date issued unless otherwise stated.

(The information below is required only when this endorsement is issued subsequent to preparation of the policy)

Endorsement Effective 03/01/2021 Insured T3 Contractors Corp. Insurance Company: Great Divide Insurance Company

Policy No. WCA2011062-17

Endorsement No.

Premium

Countersigned by

WC 04 03 06 04 84

1998 by the Workers' Compensation Insurance Rating Bureau of California. All rights reserved. From the WCIRB's California Workers' Compensation Insurance Forms Manual 2001.

Page 1 of 1

# **ENDORSEMENT**

This endorsement forms a part of the policy to which it is attached. Please read it carefully.

# BUSINESS AUTO - ADDITIONAL INSURED WHEN REQUIRED BY CONTRACT OR AGREEMENT

This endorsement modifies insurance provided under the following:

# **BUSINESS AUTO COVERAGE FORM**

Section II - Liability Coverage A. - Coverage, 1. Who is an Insured, is amended to add:

- **d.** Any person or organization to whom you become obligated to include as an additional insured under this policy, as a result of any contract or agreement you enter into, excluding contracts or agreements for professional services, which requires you to furnish insurance to that person or organization of the type provided by this policy, but only with respect to liability arising out of your operations or premises owned by or rented to you. However, the insurance provided will not exceed the lesser of:
  - 1. The coverage and/or limits of this policy; or
  - 2. The coverage and/or limits required by said contract or agreement.

# ALL OTHER TERMS AND CONDITIONS OF THE POLICY SHALL APPLY AND REMAIN UNCHANGED.

# PRIMARY AND NONCONTRIBUTORY -OTHER INSURANCE CONDITION

This endorsement modifies insurance provided under the following:

## AUTO DEALERS COVERAGE FORM BUSINESS AUTO COVERAGE FORM MOTOR CARRIER COVERAGE FORM

With respect to coverage provided by this endorsement, the provisions of the Coverage Form apply unless modified by the endorsement.

A. The following is added to the Other Insurance Condition in the Business Auto Coverage Form and the Other Insurance – Primary And Excess Insurance Provisions in the Motor Carrier Coverage Form and supersedes any provision to the contrary:

This Coverage Form's Covered Autos Liability Coverage is primary to and will not seek contribution from any other insurance available to an "insured" under your policy provided that:

- 1. Such "insured" is a Named Insured under such other insurance; and
- 2. You have agreed in writing in a contract or agreement that this insurance would be primary and would not seek contribution from any other insurance available to such "insured".

**B.** The following is added to the **Other Insurance** Condition in the Auto Dealers Coverage Form and supersedes any provision to the contrary:

This Coverage Form's Covered Autos Liability Coverage and General Liability Coverages are primary to and will not seek contribution from any other insurance available to an "insured" under your policy provided that:

- 1. Such "insured" is a Named Insured under such other insurance; and
- 2. You have agreed in writing in a contract or agreement that this insurance would be primary and would not seek contribution from any other insurance available to such "insured".

# WAIVER OF TRANSFER OF RIGHTS OF RECOVERY AGAINST OTHERS TO US (WAIVER OF SUBROGATION)

This endorsement modifies insurance provided under the following:

AUTO DEALERS COVERAGE FORM BUSINESS AUTO COVERAGE FORM MOTOR CARRIER COVERAGE FORM

With respect to coverage provided by this endorsement, the provisions of the Coverage Form apply unless modified by the endorsement.

This endorsement changes the policy effective on the inception date of the policy unless another date is indicated below.

Named Insured: T3 Contractors Corp. Endorsement Effective Date: 03/01/21

#### SCHEDULE

# Name(s) Of Person(s) Or Organization(s):

Any Principal wherein such waiver has been included before loss as part of a contractual undertaking by the Named Insured

Information required to complete this Schedule, if not shown above, will be shown in the Declarations.

The **Transfer Of Rights Of Recovery Against Others To Us** condition does not apply to the person(s) or organization(s) shown in the Schedule, but only to the extent that subrogation is waived prior to the "accident" or the "loss" under a contract with that person or organization.

South Coast Air Quality Management District 21865 Copley Drive, Diamond Bar, CA 91765-4182 Phone: (909) 396-2336 www.aqmd.gov	Facility ID <b>169265</b>	Notification Number 656371
Rule 1403 Notification of Procedure 1 3 Asbestos Removal		
Please maintain a copy of this Notification at the job site, either electronic or paper.		

Project Type			
Project Type	Asbestos Removal	Project Urgency	Routine
Origin Date	6/1/2021 5:03:26 PM		
Completed By	Jaime Thompson	Phone Number	(951) 977-8370
User Email	jaime@t3contractors.com		
Contractor Information			
Company Name	T3 CONTRACTORS, INC	Address	17130 VAN BUREN BLVD
City	RIVERSIDE	State	CA
Zip	92504		
CSLB License #	867365	OSHA REG #	01029
Supervisor #1	Ramon Aguilar	Phone	(909) 206-3970
Supervisor #2	Sean McMullen	Phone	(951) 243-4954
Supervisor #3	Jorge Lopez	Phone	(951) 570-9341
Supervisor #4	Oscar Quintanilla	Phone	(714) 727-9436
Supervisor #5	Juan Valdivia	Phone	(323) 921-4582
Supervisor #6	Jose Gutierrez	Phone	(951) 710-7335
Site Information			
Site Name	Will Rogers Elem HVAC	Project #	2021-04-001
Site Street #	2401	Street Name	14TH ST
Cross Street		Site County	LOS ANGELES
City	SANTA MONICA	State	CA
Zip	90405		
Contact Name	Taylor Dean	Contact Phone	(562)458-9483
Site Owner	Santa Monica Unified School District	Owner Address	1651 16th Street
City	Santa Monica	State	CA
Zip	90404		
Project Start Date	6/15/2021	Project End Date	6/25/2021
Project Work Shift(s)	Day	Building Size in Sq.ft	40000
Number of Floors	1	Building Age (years)	71
Number of Building/Dwelling Units	8	Building Prior Use	School
Asbestos Survey	Yes	Asbestos Found	Yes
Asbestos Removed	No	Building to be Demolished	No
Describe Work	Removal of mastic, stucco, roofing debris, texture coat	Describe Work Location	Building A,B,D,L,M,N,K,P

#### **Project Information**

## Asbestos Information

Amount of Asbestos in each type in Sq.Ft

Acoustic Ceiling	0	Linoleum	0	Insulation	0	Fire Proofing	0
Ducting	0	Dry Wall	0	HEPA Vacuum & wet wipe	0	Mastic (Non-friable)	960
Floor Tiles (Non-friable)	0	Transite	0	Roofing	2000	Stucco	2500
Plaster	0	Other (Friable)	0	Coal Tar Wrap	0	Mastic (Friable)	0
Floor Tile (Friable)	0	Other (Non-friable)	1000	Contaminated Soil	0		

## Asbestos Amount to be Removed in Sq.Ft

CLASS I     6460       CLASS II     0       Total     6460       Asbestos Removal From     Surfaces       Asbestos Detection Procedures     Suryey	FRIABLE	0		
Total     6460       Asbestos Removal From     Surfaces       Control Procedures     1,3	CLASS I	6460		
Asbestos Removal From Surfaces Control Procedures 1, 3	CLASS II	0		
control house 1,5	Total	6460		
	Asbestos Removal From	Surfaces	Contral Deservices	
Asbestos Detection Procedure(s) Survey		Juitards	Control Procedures	1,3
	Asbestos Detection Procedure(s)	Survey		

#### Survey Information

Certified Asbestos Inspector Nam	e James Byers	Certification Expiration Date	3/9/2021 12:00:00 AM
Survey Plan Date	1/13/2020 12:00:00 AM	Phone Number	(562)495-5777
Email	jim.byers@nv5.com		

#### **Waste Information**

Waste Transporter	ECTI		
Address	953 WEST REECE STREET	City	SAN BERNARDINO
State	CA	Zip	92411
Landfill	La Paz County Landfill		
Address	26999 Highway 95, Mile Post 128	City	Parker
State	AZ	Zip	95344

#### Fee Payment

#### **CPI Increase**

• Due to COVID-19, the South Coast AQMD Governing Board voted to credit back the FY 2020-21 CPI-based increase of

2.8%.
The amount due reflects this credit and shows FY 2019-20 rates.

Total Amount of Asbestos to be Removed in sq.ft	6460
Tracking Number	3820908
Project Size Fee	466,14
Additional Fee	0
Total Fee	\$ 466.14
Payment Made	\$ 466.14

#### Balance Due

By clicking the Sign & Submit button, I certify that an individual trained in the provisions of SCAQMD Rule 1403 and the Asbestos NESHAP (CFR Title 40, Part 61, Subpart M) will be onsite during the demolition or renovation and evidence that the required training has been accomplished by this person will be available for inspection during normal business hours. In addition, I certify that all of the information contained herein and information submitted with this Notification is true and correct.

# **TEMPORARY JOBSITE NOTIFICATION** ASBESTOS RELATED WORK TO DOSH DISTRICT COMPLIANCE OFFICE

COMPANY NAME:	T3 Contractors, Inc.
CONTRACTORS STATE LICENSE BOARD CERTIFICATION NUMBER:	867365
DOSH ASBESTOS REGISTRATION NUMBER:	1029
NAME OF EMPLOYER:	Santa Monica Unified School District
ADDRESS:	1651 16th Street Santa Monica, CA 90404
ADDRESS AND PRECISE LOCATION OF TEMPORARY JOBSITE:	2401 14th Street Santa Monica, CA 90404
NEAREST INTERSECTION:	
TYPE OF BUSINESS AT SITE:	School
NAME OF CERTIFIED SUPERVISOR:	Juan Valdivia
NAME OF QUALIFIED PERSON IN CHARGE OF MONITORING LABORATORY WORK AND RESPIRATORS:	Juan Valdivia
PROJECTED JOB STARTING DATE:	6/15/2021
PROJECTED JOB COMPLETION DATE:	6/25/2021
DESCRIBE SCOPE OF WORK PRACTICES:	Removal and disposal of asbestos containing materials, isloate work area with plastic sheeting, negative air filtration. Wet method removal of asbestos materials. Containerize waste. All spills will be wet down, covered with plastic and recontainerized.
EVALUATION OF POTENTIAL EXPOSURE:	Low
ESTIMATED # OF EMPLOYESS ON JOB:	5
ACCORDING TO TITLE 8 CCR SECTION DISTRICT COMPLIANCE OFFICE (SEL	ONS 341.9 AND 1529(r) PROVIDE THIS COMPLETED NOTICE TO THE NEAREST ATTACHED LISTING) - NOT TO DOSH HEADQUARTERS - PRIOR TO

COMMENCEMENT OF ANY SUCH WORK ACTIVITY.

ANY CHANGE IN THE INFORMATION PROVIDED TO THE DIVISION BY THE WRITTEN NOTICE SHALL BE REPORTED THE DIVISION WITHIN 24 HOURS OF SUCH CHANGE.

.

	Addressee	Start Ti	lme Time	Prints	Result	Note			
357	67461	06-11 11:	40 00:00:22	001/001	OK				
6	TMR:Timer TX, DPG:Page Separ FWD:Forward, P FCODE:F-Code, IPADR:IP Addre	POL:POllir ation TX, CIPC-FAX, RTX:RE-TX, SS Fax, I-	ng, OAG:Origin MIX:Mixed Ori BND:Double-Si ALY!Relay, M FAX:Internet	864 87047	etting, CALL:Na ng Direc entiol, (	ME:Frame_Erase_IX, Nual TX, CSAD:ISAC, 1007, SP:Special Original, 30L:Bulletin, SIP:SIP Fax,			
ult	OK: Communicat TEL: RX from T Refues: Receiving DOM:RECEIVING DEN:COMPULSORY DEL:COMPULSORY	ion OK, S- EL, NG; OK C Refused, page Over se Error, Memory Dc	OK: Stop Comm Amer Error, Co Busy: Busy. FIL:File Er PRINT:Compuls OCUMENT Delete	upication nt: Conti M-Full:Me Tor, DC:D Ory Memor , SEND:Co	, PW-OFF nue, No ( nory Fui Scode Eri y Documa y Documa puisory	: Power Switch OFF, Ans. No Answer, L. Love Asswer, and length Over, fr. Mon Response Error, t. Print, Non Response Error, Nemory Document Send.			
		-	TEMPORARY ASBES TO DOSH DIS	<b>STOS RELAT</b>	ED WORK				
	COMPANY NAME:		T3 Contract	ors, Inc.					
	CONTRACTORS ST BOARD CERTIFICA	TATE LICENS	E ER: <b>867365</b>						
	DOSH ASBESTOS   NUMBER:	REGISTRATIC	DN 1029						
	NAME OF EMPLOYER: ADDRESS:	Santa Monic	Santa Monica Unified School District						
		1651 16th Str	et Santa Mon	ca, CA 9040	4				
	ADDRESS AND PRI OF TEMPORARY JO	ECISE LOCAT OBSITE:	FION 2401 14th Stre	et Santa Mon	ca, CA 9040	1			
	NEAREST INTERSE	ECTION:							
	TYPE OF BUSINES	S AT SITE:	School						
	NAME OF CERTIFIE	D SUPERVIS	OR: Juan Valdivi	8					
	NAME OF QUALIFIE CHARGE OF MONIT LABORATORY WOF RESPIRATORS:	TORING	N Juan Vaidivis	8					
	PROJECTED JOB S	TARTING DA	TE: 6/15/2021						
	PROJECTED JOB C DATE:	OMPLETION	6/25/2021						
	DESCRIBE SCOPE ( PRACTICES:	OF WORK	wint hissic s	ntainerize w	ative air fill	ontaining materials, isloats work area ration. Wat method removal of asbestos ils will be wet down, covered with			
	EVALUATION OF PC EXPOSURE:	TENTIAL				Low			

ANY CHANGE IN THE INFORMATION PROVIDED TO THE DIVISION BY THE WRITTEN NOTICE SHALL BE REPORTED THE DIVISION WITHIN 24 HOURS OF SUCH CHANGE.

		RS	1		Pr	ct Nun roject I OREM	lame: 📉	OZI JAU I UAN	O2 Nog	ers Eni	DI E.:	
empl	DATE: 061	15	12	1	_(		MON THE	S WED TH	urs fri	SAT SUN	-	
	NAME		TYPE	OF W				LUNCH	LUNCH		70711	
	(Print Name)	LEAD	ASB	APPR	DEMO	SWF	TIME IN AM	OUT	AM	TIME OUT PM	TOTAL HOURS	EMPLÒYEE INITIAL
1	JUAN VALOIVIA		1				700	11:00	11 30	3.30	8	JV
2 5	lose JImenez		1				7:00	11:00	11 30	3:30	8	11
35	: mon Sanchu Jim	ng	1				7:00	11:00	11:30	3:30	8	5.5
4 6	Jonar Carton		1				7:00	11:00	11:30	3:30	8	101
5 7	osc G Mappyilles		1				7:00	11:00	11:30	3:30	8	Jam
6	Snanda Gifierrez		1				700	/	/	100	4	BG
7	ALFNEDO Jolis		1				700	11:00	11:30	3:30	8	AS
8 ]	uis Cardona		/				700	11:00	11 30	3:30	8	LC
9												
10												
11												
12												
		,			S	afety	Meeting					

5

Topic:

NONAPRUS

51

Name (Printed) and Signature of Employees Present:

bestos Personal

Towe

Protec-

205

fon

Dalis Actutoo Solis 7 1/ 7 2 8 9 8 all Carleson 35 mon Sanchel Jimon 3 9 10 10 11 5 7 11 5 roull's N 12 6 12 brianta Prve) 21 FORMAN SIGNATURE: DATE:

JOB	SIT	re d	AI	YF	REP	ORT / S	SAFET	Y ME	ETINO	3	
	23	_	/	Proj F	iect Nur Project FOREN	nber: <u>7</u> Name: V IAN:	Jell -	HOC Koc V	-OC	)] //A	
DATE: 064	110	2/1	21		-	MON TUE	S WED TH	URS FR	SAT SUN	-	
NAME		TYP	e of v	VORK				1			1
(Print Name )	LEAD	ASB	APPR	DEMO	SWF	TIME IN	LUNCH	LUNCH	TIME OUT	TOTAL HOURS	EMPLÒYEI Initial
		7	4	a	00	AM	AM	AM	PM	-	
AGENEDO Solis	-	1/	-	-	+	100	1100	1130	350	8	JU
Jase G Marovilles	>	V	-	-	-	7:00	11 00	130	320	8	15
Jose JIMENEZ	-	1	-			7:00	11 00	11 20	2 20	69 69	JGM
Omar Castu		1/		1	1	7:00	100	11 20	3:30	08	1.1
Simo, Suncher Jin		1				7:00	11 00	11 30	3:30	8	<u>OA</u>
Briando Generrez		1				7.00	11 00	11:30	3:30	8	BA
Luis Cardona		V				7:00	11:00	11:30	3:30	8	10
								1.00	0.00		~
		. /			Safety	Meeting					,
inducted by:	M	VA	h	<u>IV</u>	<u>A</u>		n of Meet		15	Mer	utes.
Topic: (pronav	IVU	St	Ye	2KJ	ON	1 6	rotec	tion	1, 4	add	lers,
Asbertoc	4	Hc	Ma	1	<u> an</u>	2 PC	W.es	1	2/s	Sa	fety
/	N	ame (F	Printe	d) and	l Signa	ature of Em	iployees P	resent:	it.		1
UAN VADIVIA 1	1 (1)	/An	(A	hn	IV IA	7 /	runte	a	× 7 <b>7</b>	K /	. /
	G	es ?	90			8/11	is (uvdo	ua	8 Q	14 pm	in fa
HIGHEDOSO/15 3		nk	21	de	Æ	9 10			9		
550 Timona A		71.	1	V	-	10			10		
mar Comencia	i de	1	Z	2-		11			11	and the second se	
amor Carro B		2	7	2		11 12			11 12		
Omer Carro		20	7	1.	_	the second se			Manual Street of		

the second se	SIT	re d	AIL	Y R	EP	ORT / S	SAFET	YME	ETING	)	
TO	19				et Nun			Q4-	00(		
	7			P	roject	Name:	1)]9(1	609	ers	E.S	5.
CONTRACTO	/ss	1		F	OREN	AN: 10	JAN	VAL	OIVI		
DATE: 06/	17	17	1		. `	MON TUE	S WED TH	URS FRI	SAT SUN		
MPLOYEE HOURS		TVD	EOFW	IOBY		r	$\sim$				
NAME	9	1	-		44	TIME IN	LUNCH	LUNCH	TIME OUT	TOTAL	EMPLÒYE
(Print Name )	LEAD	ASB	APPR	DEMO	SWF	AM	OUT	AU	PM	HOURS	INITIAL
LUAN VALDIVIA		1				700	11 00	11:30	3 30	8	11/
2 Jose & Maravillas		V				7:00	11 00	11:30	3:30	8	JGM
Jase Jimenez		V.				7:00	11 00	11 30	3:30	8	1.X
4 Omer Costre		V				2:00	11.00	11:30	3:30	8	00
A fre Do Solis		1				7:00	11:00	11.30	320	8	AS
B Simon Sanchee Jimen 2		1				7:00	11:00	11 30	3:30	8	5.5
Bijanta Glierrez		1				7:00	11:00	11 30	3:30	8	Al.
8 LUIS Cardona		V				7:00	1100	11 30	3 30	8	15
B Charles Charles							11.00	11 N	0.00		
0											
1						-					
2											
				S	afet	<b>Meeting</b>					
L	,	1	-	-		mooring					
	N										
Conducted by: (UA	10	ALI	2 N	(A		Duratio	n of Meet	ina:	15 h	len	ites
n	10	AL	$\cap$	(A	<u> </u>	$\cap$	k oz	6	1	โรกป	ites.
Topic: Coronav	10 700	ALI S,	$\cap$		<u> </u>	$\cap$	k oz	6	1	1	ites.
Topic: Coronav	-	10	Pe		<u>na</u>	$\cap$	k oz	6	11	1	in L
n	-	10	Pe		na 2	$\cap$	k oz	6	11	1	1
Topic: Coronav	To	c) e	Pe t	K50	12	$\cap$	tect	ion, she	11	1	in L
Topic: Coronav	To	c) e	Pe t	K50	12	l Pra	tect	ion, she	11	1	in L
Topic: Coronav POWEr WANVASIVA	708 N 1 1	) AA	Pe t	K50	12	<u>l</u> Pra <u>levs</u> ature of En	Hect Apployees P	tori be	11	1	in L
Topic: Coronav Power WAN VANIVIA	708 N 1 1	c) e	Pe t	K50	12	<u>l</u> Pra <u>levs</u> ature of En	tect	tori be	11	1	in L
Topic: Coronav PONEr VAN VANIVIA Jose G Marovills Jose Jimeniz	TO8 N 1 ( 2 G 3 4	) AA	Pe t	K50	12	$\frac{1}{10} \frac{1}{10} \frac$	Hect Apployees P	tori be	Han tos	1	in L
Topic: Coronav POWEr UAN VANIVIA IJESC G Marokills Content Jose Jimeniz Aufmeno Solis	TO8 N 1 ( 2 G 3 4 5	) AA	Pe t	K50	12	$\frac{1}{1}$	Hect Apployees P	tori be	Han 105 10 11	1	in L
Topic: Coronav PONEr VAN VANIVIA Jose G Marovills Jose Jimeniz	TO8 N 1 ( 2 G 3 4	) AA	Pe t	K50	12	$\frac{1}{10} \frac{1}{10} \frac$	Hect Apployees P	tori be	Han tos 7 9 10	1	in L
Topic: Coronav POWEr UAN VANIVIA Jose & Marowills Constant Jose Jimeniz Aufriebo Solis	TO8 N 1 ( 2 G 3 4 5	) AA	Pe t	K50	12	$\frac{1}{1}$	Hect Apployees P	tori the tresent:	Han 105 10 11	1	in L

	-				ect Nun		021-	OL	ETING		
TISS					roject i		IPIT	De	dove		
CONTRACTO	RS		,		OREM	$\rightarrow \forall$		TIC	MCC -		1.5
DATE: 06	112	3/	7.	(			S WED TH	JRS FRI		VIR	
EMPLOYEE HOURS								6			
NAME	0		OF W		1.	TINE IN	LUNCH	LUNCH		TOTAL	EMPLOYE
(Print Name)	LEAD	ASB	APPR	DEMO	SWF	AM	AU	AN	TIME OUT PM	HOURS	INITIAL
+ UAN VADIVIA		1				7:00	11.00	11 20	3 20	8	11/
2 Jose G Maravilla		1				7.00	11-00	11 30	3 20	8	500
3 Jose Jimenez		1				700	11 00	11 20	3.30	8	JGM
4 Omar Castro		1				7:00	100	11 30	3:30	8	11
5 Augnoso Solis		1				7:00	11 00	11 20	3:30	8	Dec.
6 Simon Sunch endimen		1				7:00	11 00	11 20	3:30	8	<u>AS</u> 5.5
7/415 Cardona		V				7.00	11 00	11 30	3 30	8	11
8						100		11.20	200	0	<u> </u>
9											
10											
11											
12											
	-	i		5	afety	Meeting	of Mosti			10	ites.
Conducted by:	the all	JA	P	<u>)IV</u>	(A)	Duration				1	ILS.
Conducted by: Topic: Coronal	Tol	0/.	57	As	sbe	al Pr estos	otee Ab	hun atei		nd.	and
	Tol	0/.	57	As	sbe		otee Ab	hun atei	Hai	nd.	and
	Tol	0/.	S-/-	A < d) and	<u>sbe</u> Signa	al Pr estes ature of Em	o tee Ab	hun ater esent:	Hai	nd.	and
Topic: Coronal M Power T LUAN VANIVA Jose G. Maravilla	Na 1 (1) 2 G g	me (P	S-/-	As	<u>sbe</u> Signa	$\frac{2}{2} \frac{P_{y}}{P_{y}}$	otee Ab	hun ater esent:	Hai	nd.	and
Topic: Coronality Hower T	Na 1 (1)	me (P	S-/-	A < d) and	<u>sbe</u> Signa	$\frac{21 P_{r}}{25 + 25}$ $\frac{1}{25 + 25}$	o tee Ab	hun ater esent:	Hai Men- 7 8 9	nd.	and
Topic: Coronal A Power T LUAN VADIVIA Jose G. Moravilla Jose Timence	Na 1 (1) 2 G g	me (P	S-/-	A < d) and	<u>sbe</u> Signa	$\frac{2}{8}$	o tee Ab	hun ater esent:	Han Men- 7 8 9 10	nd.	and
Topic: Coronalla Power Jose G. Maravilla Jose G. Maravilla Jose Jimenie Jose Jimenie Augura Solis	Na 1 (, ) 2 G g 3 d	me (P	S-/-	A < d) and	<u>sbe</u> Signa	$\frac{21 P_{r}}{25 + 25}$ $\frac{1}{25 + 25}$	o tee Ab	hun ater esent:	Han Ment 7 8 9 10 11	nd.	and
Topic: Coronal/ Power Jose G. Maravillas Jose G. Maravillas Jose Jimenie Autor Solis	Na 1 (1) 2 G G G 3 G 4 G 5 G	me (P	S-/-	A < d) and	<u>sbe</u> Signa	$\frac{2}{8}$	o tee Ab	kvn ater esent:	Han Men- 7 8 9 10	nd i	and

ſ



# ASB/LEAD ABATEMENT DAILY FORM

CON	ITRACTORS	PROJECT #:	7071-	OU-	00	1		DAT		)G/1	0/->	/
	PR	OJECT NAME:	WIT B	Daer				FORMA		010	DIC	1-
			VVIII PI	gger-	-2 '	C	2	PORMA	N.	UAN	Varo	4V/A
REG	ULATED ENT	RY LOG		0								
1) 2) 3) 4) 5)	J VAL Tose G Jose JI Jona C	ME DIVIA Maraville Maraville Maraville Maraville Maraville Maraville	8:02 8:04 7:26	10: 2 10: 5 10: 7 10: 7	52	12	2 / 8	2:	55	TOT HRS	DGU DGU AA Q.C.	r er
6) 7) 8) 9)	Simon San	Do Jolls Inche 2 Jimes Kdoma	_1_22 _7: 49	10. s	54	12:	50	3	20		DS 5 40	
10) 11) 12)			READ AND AM FAMILIAR WITH TH									
-	WORK SITE E BARRIER TAF WARNING SIG AREA HEATIN FLOOR COVE WALLS COVE ALL EDGES S PENETRATIO ENTRY CURT	BARRIER CONTAI PE AROUND WOR GNS POSTED AT I NG/VENTILATION ERED (WHERE AP ERED SEALED	NMENT KAREA ENTRANCE SYSTEM OFF PLICABLE)		TERUNG THE	WORK PR HEPA VAC WORK AR WORKER: DEPARTU NO SMOK CONTAINI PERSONN	REAREA AND THE CUUM USE EA CLEAN S DECONT RE ING, EATIMENT IEL PROTI EXAMINAT	CONTINUE D ED AT EN AMINATIO NG OR DR	TRAINED IN THE D OF SHIF N AT EAC INKING IN	PROPER USE OF TH		
193.	AIR FILTERIN OPERATION DIFFERENTIA RECORDING	IG DEVICES IN CO AL PRESSURE AC MANOMETER IN (	NSTANT HIEVED DPERATION			PERSONA AND POS DISPOSAL TORN DIS PROMPTL APPROPR	L AIR SAM TED BLE CLOTH POSABLE Y RIATE REPI	HING WOR CLOTHING IRATOR IN	IN CORREC	CTLY Ed		
IV.	WORKERS PI GROUND FAU IN USE WORK PRAC	ult circuit inte T <b>ices</b>	IST LIVE VOLTAGE RRUPTERS		<b>v</b> ı.	HARD HAT EYE PROT	NED DAIL TS WORN TECTION V MINATION S ON-SITE	CORRECT	RECTLY			
	REMOVED M BAGS PROPE SEALED					PROPERL ADEQUAT ALL WOR WATER F		ND TOWEI WERING ( I SYSTEM	LS AVAILAI CORRECTL IN OPERA	Y		
F	OREMAN SIGN		-WAN	VA	0	IV/A			ATE: D	6/18	5/21	r

DATE: 06	DRS	12	2/			/	DOZI UOIT LUAN ES WED T	1XA		2	S.
NAME		TYP	E OF V	VORK			1	1	Г		
( Print Name )	LEAD	ASB	APPR	DEMO	SWF	TIMEIN	LUNCH OUT	LUNCH	TIME OUT	TOTAL HOURS	EMPLOYE
1 JUAN VADIVIA		V	1			AM 7:00	AM	AM	PM		INITIAL
2 Jose Jimenes		V			-	7:00	11:00	11:30	1.00	9	JV
3 Dasc G Maschilles		V				7:00	1 00	11:30	1.201	9	1.1
4 Alfnovo Solis		V				7:00	11 00	111 - 1	4:30	9	Jan
5						1-00	11.00	11.30	4:30	9	15
6											
7											
8											
9											
10											
11											
12											
Conducted by: WANK Topic: Covona V? Hand an	JA VU	LDI S,	VII Pe		DNG	/ /	1	ng: 4	IO N Sca	linu Ho	<u>tes.</u> Id.
range an	ot Nam	40/ le (Prir	al <del>(</del> nted) (	and Si		20(S <sub>1</sub> ire of Empl	Sh	arp_	Met	al	Safe
		1	1	~ 1	in a	7		sent,	7	f	MS4
UAN VALOIVIA 1 TOSE TIMINE 2 Aufrene Solves 4	101	N (	1An	210	(1)	8			7 8 9		

F	PROJEC PROJECT NAJ REGULATED ENTRY LOG		150	-04 Bog	- 0 ex.s	OI E.	5.	DA FORM/	TE: C	UAN (	1/2/ ADI
	NAME	IN	OUT	IN	Ουτ	IN	OUT	IN	017	1	
	1) 2)							IN	TUO	TOT HRS	INITIAL
- 11-	3)										
4	4)										
6	5)				t	1/-					
	6)					1/1					
	7)			1 /1	$\forall \neg$	KA-					
8						14					
9, 10					/	1					
11					l						
			1								
12 [ DA	BY SIGNING ABOVE, I ACKNOWLEDGE THAT I PROCEDURES. ALSO BY SIGNING, I AGREE THAT AILY CHECKLIST I. WORK SITE BARRIER CONT BARRIER TAPE AROUND WARNING SIGNS POSTED A AREA HEATING/VENTILATIO	<b>AINMENT</b> DRK AREA T ENTRANCE		IE POSTED REGUL	IV.	WORK PRA HEPA VACI WORK ARE	ACTICES CO JUM USED A CLEANED	ONTINUED		NTRWEAT AND EMER COPER USE OF THE F	RGENCY YERSONAL
DA	BY SIGNING ABOVE, I ACRINOWLEDGE THAT I PROCEDURES, ALSO BY SIGNING, I AGREE THA AILLY CHECKLIST I. WORK SITE BARRIER CONT BARRIER TAPE AROUND WA WARNING SIGNS POSTED A AREA HEATING/VENTILATION FLOOR COVERED (WHERE A WALLS COVERED ALL EDGES SEALED PENETRATIONS SEALED PENETRATIONS SEALED ENTRY CURTAINS ERECT AN DIFFERENTIAL PRESSURE ( AIR FILTERING DEVICES IN C OPERATION DIFFERENTIAL PRESSURE A RECORDING MANOMETER IN	AINMENT DRK AREA T ENTRANCE N SYSTEM OI NPPLICABLE) ID OPERABLE ONTAINMENT ONSTANT CHIEVED OPERATION		Y N Y N Y N Y N	IV. P	WORK PRA HEPA VACI WORK ARE WORKERS DEPARTUR NO SMOKIN CONTAINM ERSONAL ERSONAL ERSONAL SONDUCTE ERSONAL SONDUCTE ERSONAL SONDUCTE ERSONAL SONDUCTE ERSONAL SONDUCTE ERSONAL SONDUCTE ERSONAL SONDUCTE ERSONAL SONDUCTE ERSONAL SONDUCTE ERSONAL SONDUCTE ERSONAL SONDUCTE ERSONAL SONDUCTE ERSONAL SONDUCTE ERSONAL SONDUCTE ERSONAL SONDUCTE ERSONAL SONDUCTE ERSONAL SONDUCTE ERSONAL SONDUCTE ERSONAL SONDUCTE ERSONAL SONDUCTE ERSONAL SONDUCTE ERSONAL SONDUCTE ERSONAL SONDUCTE ERSONAL SONDUCTE ERSONAL SONDUCTE ERSONAL SONDUCTE ERSONAL SONDUCTE ERSONAL SONDUCTE ERSONAL SONDUCTE ERSONAL SONDUCTE ERSONAL SONDUCTE ERSONAL SONDUCTE ERSONAL SONDUCTE ERSONAL SONDUCTE ERSONAL SONDUCTE ERSONAL SONDUCTE ERSONAL SONDUCTE ERSONAL SONDUCTE ERSONAL SONDUCTE ERSONAL SONDUCTE ERSONAL SONDUCTE ERSONAL SONDUCTE ERSONAL SONDUCTE ERSONAL SONDUCTE ERSONAL SONDUCTE ERSONAL SONDUCTE ERSONAL SONDUCTE ERSONAL SONDUCTE ERSONAL SONDUCTE ERSONAL SONDUCTE ERSONAL SONDUCTE ERSONAL SONDUCTE ERSONAL SONDUCTE ERSONAL SONDUCTE ERSONAL SONDUCTE ERSONAL SONDUCTE ERSONAL SONDUCTE ERSONAL SONDUCTE ERSONAL SONDUCTE ERSONAL SONDUCTE ERSONAL SONDUCTE ERSONAL SONDUCTE ERSONAL SONDUCTE ERSONAL SONDUCTE ERSONAL SONDUCTE ERSONAL SONDUCTE ERSONAL SONDUCTE ERSONAL SONDUCTE ERSONAL SONDUCTE ERSONAL SONDUCTE ERSONAL SONDUCTE ERSONAL SONDUCTE ERSONAL SONDUCTE ERSONAL SONDUCTE ERSONAL SONDUCTE ERSONAL SONDUCTE ERSONAL SONDUCTE ERSONAL SONDUCTE ERSONAL SONDUCTE ERSONAL SONDUCTE ERSONAL SONDUCTE ERSONAL SONDUCTE ERSONAL SONDUCTE ERSONAL SONDUCTE ERSONAL SONDUCTE ERSONAL SONDUCTE ERSONAL SONDUCTE ERSONAL SONDUCTE ERSONAL SONDUCTE ERSONAL SONDUCTE ERSONAL SONDUCTE ERSONAL SONDUCTE ERSONAL SONDUCTE ERSONAL SONDUCTE ERSONAL SONDUCTE ERSONAL SONDUCTE ERSONAL SONDUCTE ERSONAL SONDUCTE ERSONAL SONDUCTE ERSONAL SONDUCTE ERSONAL SONDUCTE ERSONAL SONDUCTE ERSONAL SONDUCTE ERSONAL SONDUCTE ERSONAL SONDUCTE ERSONAL SONDUCTE ERSONAL SONDUCTE ERSONAL SONDUCTE ERSONAL SONDUCTE ERSONAL SONDUCTE ERSONAL SONDUCTE ERSONAL SONDUCTE ERSONDUCTE ERSONAL SONDUCTE ERSONAL SONDUCTE ERSONDUCTE ERSONA	ACTICES CC JUM USED A CLEANED DECONTAN E IG, EATING ENT L PROTECT (AMINATION D AIR SAMPLI D E CLOTHING DSABLE CLO TE REPIRAT	ONTINUED OAT END ( INATION ) OR DRINH NAND TR/ ING COND G WORN ( DTHING RI TOR INSPE	OF SHIFT AT EACH KING IN AINING NUCTED CORRECTL EPLACED ECTED		Y N

# TEMPORARY JOBSITE NOTIFICATION ASBESTOS RELATED WORK TO DOSH DISTRICT COMPLIANCE OFFICE

COMPANY NAME:	T3 Contractors, Inc.
CONTRACTORS STATE LICENSE BOARD CERTIFICATION NUMBER:	867365
DOSH ASBESTOS REGISTRATION NUMBER:	1029
NAME OF EMPLOYER:	Santa Monica Unified School District
ADDRESS:	1651 16th Street Santa Moncia, CA 90404
ADDRESS AND PRECISE LOCATION OF TEMPORARY JOBSITE:	2401 14th Street Santa Monica, CA 90404
NEAREST INTERSECTION:	
TYPE OF BUSINESS AT SITE:	School
NAME OF CERTIFIED SUPERVISOR:	Jose Gutierrez
NAME OF QUALIFIED PERSON IN CHARGE OF MONITORING LABORATORY WORK AND RESPIRATORS:	Jose Gutierrez
PROJECTED JOB STARTING DATE:	7/20/2021
PROJECTED JOB COMPLETION DATE:	7/21/2021
DESCRIBE SCOPE OF WORK PRACTICES:	Removal and disposal of asbestos containing materials, isloate work area with plastic sheeting, negative air filtration. Wet method removal of asbestos materials. Containerize waste. All spills will be wet down, covered with plastic and recontainerized.
EVALUATION OF POTENTIAL EXPOSURE:	Low
ESTIMATED # OF EMPLOYESS ON JOB:	2
ACCORDING TO TITLE 8 CCR SECTION DISTRICT COMPLIANCE OFFICE (SEI	ONS 341.9 AND 1529(r) PROVIDE THIS COMPLETED NOTICE TO THE NEAREST E ATTACHED LISTING) - NOT TO DOSH HEADQUARTERS - PRIOR TO

COMMENCEMENT OF ANY SUCH WORK ACTIVITY.

ANY CHANGE IN THE INFORMATION PROVIDED TO THE DIVISION BY THE WRITTEN NOTICE SHALL BE REPORTED THE DIVISION WITHIN 24 HOURS OF SUCH CHANGE.

_	Addressee	Start Time	Tine	Prints	Result	Note	
357	67461	07~19 13:59	00:00:25	001/001	OK		
9	TMR:Timer TX, DPG:Page Separ FWD:Forward, P FCODE:F-Code, IPADR:IP Addre	POL:POlling, ation TX, MIX C:PC-FAX, BND RTX:RE-TX, RL SE Fax, I-FAX	ORG:Origin :Mixed Ori Double-Si YIRclay, M :Incernet	al Size S Dinal TX, ded Bindi BX;Confid Fax	etting, F CALLIMan ng Direct Ential, B	ME:Frame Eras Wal TX, CSRC: Jon, SP:Speci OL:Bulletin,	e TX, CSRC, al Driginal, SIP'SIP Fax,
lit	OK: Communicat TEL: HX from T Refuse: Receiving DOWN RECEIVINg DOWN RECEIVINg DOWN RECEIVINg DOWN RECEIVING DEL Compulsory	page Quer, F	Stop Comm Stror, Co Sy: Busy, IL:File Fr NT:Compuls ent Delete	Unication nt: Conti A-Full:Me Full:Me C:D Ory Memor , SEND:Con	, PW-OFF: nue, No A nory Full Scode Err y Documen npulsory	Power Switch Ins: No Answer . LOUR Heceiu pr. MDN: NDN R C Print, Memory Docume	ing length over esponse Error,
			IPORARY ASBES TO DOSH DIST	TOS RELATI	ED WORK		
	COMPANY NAME:		T3 Contracto	rs, inc.			
	CONTRACTORS ST BOARD CERTIFICA	ATE LICENSE	867365				
	DOSH ASBESTOS F NUMBER:	REGISTRATION	1029				
	NAME OF EMPLOY	ER:	Santa Monici	a Unified Sci	ool District		
	ADDRESS:		1651 16th Stre	et Santa Monc	la, CA 90404		
	ADDRESS AND PRE OF TEMPORARY JC	CISE LOCATION	2401 14th Stre	et Santa Moni	ca, CA 90404		
	NEAREST INTERSE	CTION:					
	TYPE OF BUSINESS	AT SITE:	School				
	NAME OF CERTIFIE	D SUPERVISOR:	Jose Gutlerre	z			
	NAME OF QUALIFIE CHARGE OF MONIT LABORATORY WOR RESPIRATORS:	'ORING RK AND	Jose Gutierre	Z			
	PROJECTED JOB ST	TARTING DATE:	7/20/2021				
	PROJECTED JOB CO DATE:		7/21/2021				
	DESCRIBE SCOPE ( PRACTICES:		waru bissuc si	neeung, nega Italnerize wa	ative air filtn iste, All soll	ntaining materials ation. Wet method is will be wet dow	, isloate work area removal of asbestos n, covered with
	EVALUATION OF PO EXPOSURE:	TENTIAL	Pressio Bild 18	Containerize		ow	

ANY CHANGE IN THE INFORMATION PROVIDED TO THE DIVISION BY THE WRITTEN NOTICE SHALL BE REPORTED THE DIVISION WITHIN 24 HOURS OF SUCH CHANGE.

J	OB SI	TE	DAI	LYI	REF	ORT	SAFE	TV			
A T3			,	Pro	ject Nu	mber:	2021 -	OY.		G	-
CONTRAC	TORS					Name: U	JII I	Rogi	lrs		
					FORE	VAN:	Se 6	stier	MN7.		
EMPLOYEE HOURS	DATE: 7-20-21 MON TUES WED THURS FRI SAT SUN										
NAME		EOFW	NORK			T	T				
(Print Name)	LEAD	ASB	APPR	DEMO	SWF	TIME IN	LUNCH	LUNCH IN	TIME OUT	TOTAL	EMPLOYEE INITIAL
2 Christin Acos	n	P				630	10 30	1(130	21.00	G	-
3 ACOST		×				6:20		11-30	3:00		15
4			_					1.20	2:00	8	CA
5					_						
6			-+	_	_						
7			-+								
8			-+		-+						
9			-+		-+						
2		-	-		+						
			+		-						
12											
			-	Sa	fety I	leeting					
Conducted by: JSL	GA	ior	0			D					
Topic: Stan							of Meetin		Smi	2	
topic. starp	nych	val	ed	PI	De.	CH	- CAL	tim	0 C		bes ite.
0	1			T		- Chal	0/11 -	TANK	les 1	on la	bsite.
			-	-		and the second second					
	Nam	e (Prin	ited) a	<b>ind Si</b> g	gnatu	re of Empl	oyees Pres	ent:			
d'h an	1										
Christian Acost	2/	>				7 8			7		
	3		-			9		-	8 9		
	5		-			10			10		
	6		-	-		11	>		11		
DRMAN SIGNATURE:						6/			12		
An	n		~		1	Z		DAT	7-	20-	21
. V					X				-town		



# ASB/LEAD ABATEMENT DAILY FORM

PROJECT #: 2021 - 04-001 PROJECT NAME: Will Rogery ~

DATE: 7-20-21 FORMAN: JOSE Bothemer

# REGULATED ENTRY LOG

aho?	and the second	IN		I INI							
			OUT	IN	OUT	IN	OUT	IN	OUT	TOT HRS	INITIA
	Ha Acit	7:39	19.11	-							-
	the mar	7-39	9:40	10:59	12:45						
											C 1
		1									
	1										
									-		
		_									
-											
BY SKININ	ABONE LACENCIN PROF										
PROCEDURI	YƏ ABOVE, I ACKNOWLEDBE THAT I ES. ALSO BY SKNING, I AGREE THA	HAVE READ AND AM FA	MILIAR WITH THE	EPOSTED REGUL	ATIONS, PERSO	NAL AND PROTEC	TION REQUIREM	ENTIS, INCLUDING	WORKAREA		
			P	ROTECTIVE EQUI	PMENT THAT IA	egulated work M Donning,	KAREA AND THAT	HAVE BEEN TRA	WED IN THE PRO	PER USE OF THE P	RGENCY Ersonal
	ECKLIST	and the second division of the second		-				-	-		
ALL EL PENET	LOOR COVERED (WHERE APPLICABLE)       WORKERS DECONTAMINATION AT E         ALLS COVERED       DEPARTURE         ALLS COVERED       DEPARTURE         ALL EDGES SEALED       NO SMOKING, EATING OR DRINKING         ENETRATIONS SEALED       CONTAINMENT         VITRY CURTAINS ERECT AND OPERABLE       V.         FFERENTIAL PRESSURE CONTAINMENT       Y         R FILTERING DEVICES IN CONSTANT       PERSONAL AIR SAMPLING CONDUCTED         PERATION       FFERENTIAL PRESSURE ACHIEVED         CORDING MANOMETER IN OPERATION       DISPOSABLE CLOTHING WORN CORD         TORN DISPOSABLE CLOTHING REPL       PROMPTLY         APPROPRIATE REPIRATOR INSPECTION       APPROPRIATE REPIRATOR INSPECTION							ing in	4		
AIR FIL OPERA DIFFEF RECOR	LTERING DEVICES IN ( ATION RENTIAL PRESSURE A RDING MANOMETER IN <b>RICAL</b> RING CHECKED FOR I	CONSTANT CHIEVED OPERATION			M C P A D T C P A	Edical E) Onductei Ersonal / ND Postei Sposable Sposable ORN Dispo Romptly Propriat	(AMINATIO D AIR SAMPL D E CLOTHIN DSABLE CLI TE REPIRA	N AND TRA ING COND G WORN C OTHING RE	UCTED ORRECTLY EPLACED		
AIR FIL OPERA DIFFER RECOR	LIERING DEVICES IN ( ATTON RENTIAL PRESSURE A ROING MANOMETER IN RICAL RING CHECKED FOR L ERS PROTECTED AGA ID FAULT CIRCUIT INT	CONSTANT CHIEVED OPERATION 			M C P A D T C P A A A H	EDICAL EX ONDUCTE ERSONAL / ND POSTE SPOSABLE DRN DISPC ROMPTLY PROPRIAT ID CLEANE ARD HATS	(AMINATIO D AIR SAMPL D E CLOTHIN DSABLE CLI TE REPIRA	N AND TRA ING COND G WORN C DTHING RE TOR INSPE	UCTED ORRECTLY EPLACED ECTED		
AIR FIL OPERA DIFFER RECOR ELECTI ALL WII WORKE GROUN IN USE	LIERING DEVICES IN ( ATTON RENTIAL PRESSURE A ROING MANOMETER IN RICAL RING CHECKED FOR L ERS PROTECTED AGA ID FAULT CIRCUIT INT	CONSTANT CHIEVED OPERATION 			VI. DE	EDICAL EX ONDUCTEI ERSONAL / ND POSTEI SPOSABLE DRN DISPO ROMPTLY PROPRIATION CLEANE ARD HATS E PROTEO	Kaminatio D Air Sampl D E Clothin DSABLE Cli TE REPIRA ED DAILY WORN COF CTION WOR NATION	N AND TRA ING COND G WORN C OTHING RE TOR INSPE RRECTLY IN CORREC	UCTED ORRECTLY EPLACED CTED		
AIR FIL OPERA DIFFER RECOR ELECTI ALL WII WORKE GROUN IN USE WORK I ASBEST	TERING DEVICES IN C ATTON RENTIAL PRESSURE A ROING MANOMETER IN RICAL RING CHECKED FOR L ERS PROTECTED AGA ID FAULT CIRCUIT INT PRACTICES TOS MATERIALS WOR	CONSTANT CHIEVED OPERATION IVE VOLTAGE INST LIVE VOL INST LIVE VOL ERRUPTERS			N C P A D T P A D T P A A P A T V I <b>D</b> E Y S H	EDICAL EX ONDUCTEI ERSONAL / ND POSTEI SPOSABLE SPOSABLE ORN DISPO PROPRIAT ID CLEANE ID CLEANE RD HATS TE PROTEC	Kaminatio D Air Sampl D E Clothin DSABLE Cli TE REPIRA ED DAILY WORN COF CTION WOR NATION	N AND TRA ING COND G WORN C OTHING RE TOR INSPE RRECTLY IN CORREC	UCTED ORRECTLY EPLACED CTED		
AIR FIL OPERA DIFFER RECOR ELECTI ALL WII WORKE GROUN IN USE WORK I ASBEST REMOVI	TERING DEVICES IN C ATTON RENTIAL PRESSURE A ROING MANOMETER IN RICAL RING CHECKED FOR L ERS PROTECTED AGA D FAULT CIRCUIT INT PRACTICES TOS MATERIALS WORL ED MATERIALS WORL	CONSTANT CHIEVED OPERATION .IVE VOLTAGE INST LIVE VOL ERRUPTERS	TAGE		N C P A D T P P A A P A H J V I. DE S F P R	EDICAL EX ONDUCTEI ERSONAL / ND POSTEI SPOSABLE SPOSABLE ORN DISPO ROMPTLY PROPRIAT ID CLEANE ID CLEANE RD HATS TE PROTEC CONTAMII OWERS OF	Kaminatio D Air Sampl D E Clothini DSABLE Cli TE REPIRA ED DAILY WORN COF CTION WOR NATION N-SITE ANI	n and tra Ing cond G worn c Othing re Tor inspe Rrectly R correc D functio	UCTED ORRECTLY EPLACED CTED CTLY		
AIK FIL OPERA DIFFEF RECOR ELECTI ALL WI WORKE GROUN IN USE WORK I ASBEST REMOVI BAGS PI	TERING DEVICES IN C ATION RENTIAL PRESSURE A ROING MANOMETER IN RICAL RING CHECKED FOR L ERS PROTECTED AGA ID FAULT CIRCUIT INT PRACTICES TOS MATERIALS WORK ED MATERIAL PROMP ROPERLY LABELED A	CONSTANT CHIEVED OPERATION .IVE VOLTAGE INST LIVE VOL ERRUPTERS	TAGE		N C P A D T P P A D T P P A D S F P R A D	EDICAL EX ONDUCTEI ERSONAL / ND POSTEI SPOSABLE SPOSABLE ORN DISPO ROMPTLY PROPRIAT ID CLEANE ID CLEANE RD HATS TE PROTEC CONTAMII IOWERS OF OPERLY EQUATE S	(AMINATIO D AIR SAMPL D E CLOTHIN SABLE CLI TE REPIRA ED DAILY WORN COF CTION WOR NATION N-SITE ANI SOAP AND 1	N AND TRA ING COND G WORN C OTHING RE TOR INSPE RRECTLY IN CORREC D FUNCTIO	UCTED ORRECTLY EPLACED CTED CTLY NING		
AIR FIL OPERA DIFFER RECOR ELECTI ALL WII WORKE GROUN IN USE WORK I ASBEST REMOVI	TERING DEVICES IN C ATION RENTIAL PRESSURE A ROING MANOMETER IN RICAL RING CHECKED FOR L ERS PROTECTED AGA ID FAULT CIRCUIT INT PRACTICES TOS MATERIALS WORK ED MATERIAL PROMP ROPERLY LABELED A	CONSTANT CHIEVED OPERATION .IVE VOLTAGE INST LIVE VOL ERRUPTERS	TAGE		VI. DE AD VI. DE AD AD AD AD AD AD	EDICAL EX ONDUCTEI ERSONAL / ND POSTEI SPOSABLE SPOSABLE ORN DISPO ROMPTLY PROPRIAT ID CLEANE ID CLEANE RD HATS TE PROTEC CONTAMII IOWERS OF OPERLY EQUATE S L WORKER	(aminatio) D Air Sampl D E Clothini DSABLE Cli TE REPIRA ED DAILY WORN COP CTION WOR NATION N-SITE AND SOAP AND T RS SHOWER	N AND TRA ING COND G WORN C OTHING RE TOR INSPE RECTLY IN CORREC D FUNCTIO	UCTED ORRECTLY EPLACED CTED CTLY NING VAILABLE	Y	
AIK FIL OPERA DIFFEF RECOR ELECTI ALL WI WORKE GROUN IN USE WORK I ASBEST REMOVI BAGS PI	TERING DEVICES IN C ATION RENTIAL PRESSURE A ROING MANOMETER IN RICAL RING CHECKED FOR L ERS PROTECTED AGA ID FAULT CIRCUIT INT PRACTICES TOS MATERIALS WORK ED MATERIAL PROMP ROPERLY LABELED A	CONSTANT CHIEVED OPERATION .IVE VOLTAGE INST LIVE VOL ERRUPTERS	TAGE		VI. DE AD VI. DE AD AD AD AD AD AD	EDICAL EX ONDUCTEI ERSONAL / ND POSTEI SPOSABLE SPOSABLE ORN DISPO ROMPTLY PROPRIAT ID CLEANE ID CLEANE RD HATS TE PROTEC CONTAMII IOWERS OF OPERLY EQUATE S L WORKER	(AMINATIO D AIR SAMPL D E CLOTHIN SABLE CLI TE REPIRA ED DAILY WORN COF CTION WOR NATION N-SITE ANI SOAP AND 1	N AND TRA ING COND G WORN C OTHING RE TOR INSPE RECTLY IN CORREC D FUNCTIO	UCTED ORRECTLY EPLACED CTED CTLY NING VAILABLE	Y	
AIK FIL OPERA DIFFER RECOR ELECTI ALL WII WORKE GROUN IN USE WORK I ASBEST REMOVI BAGS PI SEALED	TERING DEVICES IN C ATTON RENTIAL PRESSURE A ROING MANOMETER IN RICAL RING CHECKED FOR L ERS PROTECTED AGA ID FAULT CIRCUIT INT PRACTICES TOS MATERIALS WORI ED MATERIAL PROMP ROPERLY LABELED A	CONSTANT CHIEVED OPERATION .IVE VOLTAGE INST LIVE VOL ERRUPTERS	TAGE		VI. DE AD VI. DE AD AD AD AD AD AD	EDICAL EX ONDUCTEI ERSONAL / ND POSTEI SPOSABLE SPOSABLE ORN DISPO ROMPTLY PROPRIAT ID CLEANE ID CLEANE RD HATS TE PROTEC CONTAMII IOWERS OF OPERLY EQUATE S L WORKER	(aminatio) D Air Sampl D E Clothini DSABLE Cli TE REPIRA ED DAILY WORN COP CTION WOR NATION N-SITE AND SOAP AND T RS SHOWER	N AND TRA ING COND G WORN C OTHING RE TOR INSPE RECTLY IN CORREC D FUNCTIO	UCTED ORRECTLY EPLACED CTED CTLY NING VAILABLE	Y	
AIK FIL OPERA DIFFER RECOR ELECTI ALL WII WORKE GROUN IN USE WORK I ASBEST REMOVI BAGS PI SEALED	TERING DEVICES IN C ATION RENTIAL PRESSURE A ROING MANOMETER IN RICAL RING CHECKED FOR L ERS PROTECTED AGA ID FAULT CIRCUIT INT PRACTICES TOS MATERIALS WORK ED MATERIAL PROMP ROPERLY LABELED A	CONSTANT CHIEVED OPERATION .IVE VOLTAGE INST LIVE VOL ERRUPTERS	TAGE		VI. DE AD VI. DE AD AD AD AD AD AD	EDICAL EX ONDUCTEI ERSONAL / ND POSTEI SPOSABLE SPOSABLE ORN DISPO ROMPTLY PROPRIAT ID CLEANE ID CLEANE RD HATS TE PROTEC CONTAMII IOWERS OF OPERLY EQUATE S L WORKER	(aminatio) D Air Sampl D E Clothini DSABLE Cli TE REPIRA ED DAILY WORN COP CTION WOR NATION N-SITE AND SOAP AND T RS SHOWER	N AND TRA ING COND G WORN C OTHING RE TOR INSPE RECTLY IN CORREC D FUNCTIO	UCTED ORRECTLY EPLACED CTLY NING VAILABLE RECTLY PERATION	Y	

La Refresher Course		Merhell W Home	V. Horner	1 2/20/2022 ate Expiration Date Act, Title II. This course has been approved of the State of California	ronmental Consulting	te A, Anaheim, CA 92805 • www.natecintl.com • 800-969-3228	National Association of Training and Environmental Consulting Wational Association of Training and Environmental Consulting the substitute for certificate and is not suitable substitute for certificate and substitute for certification For Training Construction This Card Acknowledges That         Note: Card is not suitable substitute for certificate and is not suitable substitute for certification For Training Consulting Consulting Date ASPO2202100100127065
Certificate Of Completion Asbestos Contractor/Supervisor Refresher Course	JUAN VAIGIVIA Last 4 digits of SSN: 2849 ASR0220210010N27065	Mult	Michael W. Horner Training Director	2/20/2021     2/20/2021     2/20/2021     2/20/2021     2/20/2022       ourse Start Date     Exam Date     Exam Date     Expiration Date       ourse Start Date     This course satisfies the education requirements for Asbestos accreditation under the Toxic Substances Control Act, Title II. This course has been approved by the Department of Industrial Relations, Division of Occupational Safety and Health of the State of California     Expiration Date	NATEC International, Inc. National Association of Training and Environmental Consulting		NATEC International, Inc. National Association of Training and Environmental Consulting Anaheim, CA • Oakland, CA • Fresno, CA • Sacramento, CA As bestos • Lead • Mold • HAZWOPER P.O. Box 25205 Anaheim, CA 92825-5205 (714) 678-2750, (800) 969-3228, Fax (714) 678-2757 www.natecintl.com
Certific Asbestos Co		Rodney Stansfield	Principal Instructor	2/20/2021 2/ Course Start Date This course satisfies the education requirements by the Department of Ind	Nationa	1100 Technology Circle- Sui	Important Industry Contacts CAL-OSHA: Ph# (916) 574-2993 (916) 483-0572 Fax Notification Web: www.dir.ca.gov or calosha.com CDPH/CLPPB:Ph# (510) 620-5600 Web: www.cdph.ca.gov/programs/CLPPB SCAQMD: Ph# (909) 396-3739 Fax#(909) 396-3742 BAAQMD: Ph# (415) 749-4762

학 동 가장 같은 것			ಂ ೇಷ್ ಇ
an bhair an an tair an an tair an tair An tair an tair			5 S 483.57 ¥
Patient: Valdivia, Juan F2849	DOB: 01/27/1972		Service Date: 08/22/2020
	Concentra Occupational Med (	Ctrs-CA	
	1313 W 8th St Ste 100 Los Angeles		
	Phone: (213) 401-1970 Fax: (213)		
e and ke - n			(f)
	Withow Madical Oninian for I	Deservation	
and the second	Vritten Medical Opinion for I (Provide a copy to employee and employe		:
ى دەرەرىيى ئىلغان مىرىدىغان ھىچىدى ۋاغۇرا ئىلارىيىيى 1930-يىلى بىلىمىمىرى دەختىلىلى مىغىلىلى مۇساقىر	(Frovide a copy to employee and employe	er, store ni churt)	
Medical evaluation for respirator us	e was completed in accordance with 29	CFR 1910.134.	ļ
ta evaluación médica y opinión para el uso de	e respiradores se completó de acuerdo con 29 CFR	1910.134)	
upon the workplace conditions in additional/new types of respirator(s que el empleado puedo usar el tipo (s) de resp	may wear the type(s) of respirator(s) of which the respirator will be used unless are utilized in the future, a new respi- leador (cs) que se muestra a continuación. No hay e se indique la contrario en la sección Comentario ón médica para respiradores.)	less remarked in <i>Comme</i> rator medical clearance is Imitaciones recomendadas sobr	ents section. Please note: required. (Esta evaluación ind a las condiciones del lucar de traba
and the second	99 or 100 filtering face piece (Desectable )		•
[] Half face respirator with	particulate gas/vapor cartridges (Respired	plēza faciai filtrante)	n an the second s
1 Full face respirator with	particulate gas/vapor cartridges (Respirad	cor de meois cars con carcuchos	de particulas de gas / vapor}
Self-contained breathing	apparatus (SCBA) (Un equipo de respiración a	антоколо) от на сапа соприета сол сепсеси	va de gas ( vapor de particulas)
	(Aire suministrado (ajuste suelto))		
35.0		•	
	äs <b>pirator.</b> (El empleado no puede usar un respir	rador.)	
Employee must schedule a medi	cal examination prior to respirator appr		
(Programar un éxamen médico antes de l		vy e Rina ydry i i i i G	i de la sec
The following restrictions or limi	itations are indicated (Se indican las siguiente	as restricciones o limitaciones):	
A A A A A A A A A A A A A A A A A A A			4
	ifying respirator (PAPR) (Respirador purificat esponse or immediately dangerous to li	dor de aire positivo)	ć
	esponse or mimediately dangerous to il uesta de emergencia o pelígro inmediato para la vi		
[] Other (etro):	dera da emergenca o bentro jumeo arto bara la vi	na y la salud	
			2 - C C.
🖯 宁 examination or treatment and ti	d of the results of this evaluation and an hey were provided with a copy of this w der condición médica que requiera un examen o tr	ritten statement: (El emple:	ado ha sido informado de los
[] In person (En pers	ong)		
[] in writing (Questi	ionnaire review only, without the employee p	present)	
(esc	rito solo una revisión del Cuestionario, empleado r	no presente)	
This medical evaluation expires o	OR (Esta evaluación médica expira el):	126.22.2021	
-	difficulties in respirator use or change in	health status to their supe	
licensed health care provider.	(Los empleados deben informar cualquiar dificuito	ad en el uso del respirador o cam	iblo en el estado de selud.)
			21
	sion kit needed. (Se necesita un kit de conversi	ión de gafas.)	
Comments: (Comentarios) []] Eyewear convers	to be shaved to assure a tight seal on t	ight fitting masks.	
[ ] Eyewear convers [ ] Facial hair needs	to be survey to assure a right real ou r	damage about the b	
[ ] Eyewear convers [ ] Facial hair needs (El vello facial debe al	faitarse para asegurar un clerre hermético en las m	nascaras ajuscadas,)	
[ ] Eyewear convers [ ] Facial hair needs	feitarse para asegurar un clerre hermético en las m	nascaras ajustadas.)	
[ ] Eyewear convers [ ] Facial hair needs (El vello fadal debe al [ ] Other (otro):	feitarse para asegura <i>r</i> un clerre hermético en las m		
[ ] Eyewear convers [ ] Facial hair needs (El vello facial debe al	feitarse para asegura <i>r</i> un clerre hermético en las m		Date:
[] Eyewear convers [] Facial hair needs (El vello facial debe at [] Other (otro):	feitarse para asegurar un clerre hermético en las m	N	 

Juan Valdivia							
XXX - XX - 2849							
North 7700 Series, Large							
AL FILTER COMBINATION OTHER							
<ol> <li>Respirator is donned and straps adjusted to correct fit.</li> <li>Visual check is made to ensure tight fit around facial contours.</li> <li>Exhalation / Inhalation and simulated mouth movement test are performed.</li> <li>Irritant smoke is used to check fit.</li> </ol>							
DATE: October 3, 2020							
X Annually Re-issuance							

2487 E OrangeMoo Ge Ave	May 08, 2021 Completion Date	AHERA ASBESTOS		TRAINING INSTITUTE	Manual Contraction of the second
Ecologics Training Institute Fullemm, CA 92831 Ph (T14) 632 6100 Fax (714) 632 6111	UNDER TSCA 206, FOR PURPOSES OF COMPLIANCE WITH 29 CFR 1926, 1101 AND TITLE 8 CCR 1529 AND TITLE 8 CCR 5208. E050821SWR 050821 CLASS NUMBER / STARTING DATE	Has Completed the Course of Ahera Asbestos abatement worker 8 hr. refresher course (Spanish) ca-014-12	This is to Certify that JOSE JIMENEZ	n 2 2	Certificate of Attendance
Ife 1) 632-81 17 . www.ecologicsonline.com	ARMANDO DUCOING DIRECTOR May 08, 2022 CERTIFICATE EXPIRES	E (SPANISH) CA-014-12		. It	CERTIFICATE NUMBER 94763

1 

28/3 José Jimenez

#### BELLA MEDICAL GROUP INC 9914-16 SAN JUAN AVE, SOUTH GATE, CA 90280 <u>TEL (323)564-1100 FAX (323) 564-1133</u> FITNESS FOR DUTY FORM

DATE OF EXAM: 06/01/2021

NAME: JOSE JIMENEZ DOB:10/05/1969 AGE:51 YEARS OLD SSN: XXX-XX-XXXX

TYPE OF EXAMINATION: (X) Pre-Employment (X) Periodic () DOT Overseas () Return to Work (X) Pulmonary Function (X) Asbestos () others\_\_\_\_\_

#### **RECOMMENDATIONS:**

The following medical recommendation are based on a review of the health history examination finding related tests or studies and the specific physical capacities required for the position applied for or currently held by the examine.

(X) The examination indicates no significant pathological condition. Can be assigned to any work consistent with skills training.

() The examination indicates no-occupational pathological conditions. Can be28/1966 followed by the personal physical. Can be assigned to any work consistent with skills and training.

() The examination indicates non- occupational pathological conditions, to be followed by the personal physician. Acceptable for work, but should not be assigned without a review from Medical Department.

() The examination indicates that a pathological condition exist which work assigned as follows:

(X) Medically qualified w/no restrictions / no x-ray needed

() Lifting over	(
() Walking	2
() Climbing	- 2
() Bending	~ ~ ~ ~ ~ ~ ~ ~ ~ ~ ~ ~ ~ ~ ~ ~ ~ ~ ~ ~
() Driving	2
() Temp Limits	Z
() others	```

() Eligible for expatriate assignment or overseas ravel.

() Results of audiometric exam indicates significant threshold shift since baseline audiogram. Advised to wear hearing protection. Audiogram () to be () not to be repeated

() Results of audiometric exam indicated moderate hearing loss.

Advised to wear hearing protection

() Does not meet criteria for employment at this time

#### **CERTIFICATION:**

(X)Approved for work with hazardous material

(X) Approved for use of respirators

(X) Approved for use of personal protective equipment

(X) Medical qualified test completed.

() Audiometric test completed.

() Mechanical visual screening completed.

(X) No pathological condition has been detected in the above named individual that place him at risk material impairment form exposure to: \_\_\_\_\_\_

(X) The patient has been informed of this physical examination

buladum no

) Use of hearing protection devices
) Use of correction lenses
) Work above ground
) Shift/Overtime work
) Operating machinery
) Operating machinery

Bella Madical Group 9916 San Juan Ave South Gate CA 90280 (323) 564-1100 Parla Lourdes De Leon M.D. Sargio Sandoval PA-C

MARIA LOURDES C. DE LEON M D

## BELLA MEDICAL GROUP

• • (2)

Test Oate 06/01/2021 Name JIMENEZ JOSE	13:25	BTPS 1.092	NHANES
Birth Date 10/05/1969 Age 51 Height in Origin Mexican-America PRE File N° 3097		*ID 3103* Weight 15 210 Predicted NHANES	Gender ð

•• •

					•	• •		
		FLOW	-VOLUM	E & VOL	.UME-TIM	1E curu	24	
	(+)FLOW (L/s	5)						
				:	:	•	TIME.	(s)
	12							2
				1		1 <u>1</u>	•••••	F 2
	10			ł				Ι,
	-1 N					7.82	•• •••••• •	4
	8	\						6
	6							
		Ň	N.		••••	1.50		. 8
	4 m		· · · · · · · · · · · · · · · · · · ·					
	1 L	4				• • • • • • • • •	· · · · · · · · · · · ·	10
	2	~~	~		1			
		1	J		× 1		··· ····	.12
	0		, Y	~				14
(-)		2		, LUME(L)		5	7	,

PRE#2 Pred. ....

FEV6         L         4.90         3.47           FEV1         L         4.03         2.81           FEV1/FEV6         X         81.6         81.0           PEF         L/6         10.12         4.40           FEF25-75         L/s         3.88         2.72           FVC         L         5.08         3.47           FEV1/FVC         Z         78.9         81.0	71 79 99 43 70 68 183

INTERPRETATION:

a,

Possible Mild Restriction QUALITY CONTROL GRADE:D

Made by spirolab Ver 4.6

Bella Medical Group 9916 San Juan Ave South Gate CA 90280 (323) 564-1100 "a Lourdes De Leons M.D. Stain Sandoval PA-C

MARIA LOURDES C. DE LEON M D

NAME OF INDIVIDUAL TESTED:	Jose Jimenez
SOCIAL SECURITY NUMBER:	XXX - XX - 2813
MAKE, MODEL, SIZE OF RESPIRATOR:	North 7700 Series, Large
TYPE OF CARTRIDGE:	
X HEPA CHARCOA	AL FILTER COMBINATION OTHER
DESCRIPTION OF TEST:	
<ol> <li>Respirator is donned and straps adjusted to</li> <li>Visual check is made to ensure tight fit arous</li> <li>Exhalation / Inhalation and simulated mouth</li> <li>Irritant smoke is used to check fit.</li> </ol>	und facial contours.
SIGNATURE OF TESTING OPERATOR:	
*Jaemo Enmyper	DATE: June 14, 2021
Original Issuance	X Annually Re-issuance

er Course (Sp)	Michael W. Horner Training Director	1 116/2022 the troid Act, Title II. This course has been approved. of the State of California	ronmental Consulting	te A, Anaheim, CA 92805 • www.natecintl.com • 800-969-3228	NATEC International, Inc. National Association of Training and Environmental Consulting New: Carlis not substants for certificate and s not accepted by scothon as proof of the Carl is not substants for certificate and s not accepted by scothon as proof of simon Sanchez Jimenez	Aspestos Worker Refresher Course (Sp) Explication: 1/16/2022 1/16/2021 Mickael W Homer Training Date AvvRSP0116210003N2725 Training Director
A digits of SSN: 7635 WRSP0116210003N272	Michael W. Horner Training Director	1/16/2021       1/16/2021       1/16/2021       1/16/2021       1/16/2021         Ourse Start Date       Exam Date       Exam Date         This course satisfies the education requirements for Asbestos accreditation under the Toxic Substances Control Act, Title II. This course has been approved by the Department of Industrial Relations, Division of Occupational Safety and Health of the State of California	National Association of Training and Environmental Consulting	100 Technology Circle- Suite A, Anaheim, CA 92805 • www.natecintl.com • 800-969-3228	NATEC International, Inc. National Association of Training and Environmental Consulting Anaheim, CA • Oakland. CA • Fresno. CA • Sacramento. CA	Asbestos • Lead • Mold • HAZWOPER P.O. Box 25205 Anaheim, CA 92825-5205 (714) 678-2750, (800) 969-3228, Fax (714) 678-2757 www.natecintl.com
Certificate Aspestos wo Simon	Agustin Castillo	1/16/2021 1/16/2021 1/1 Course Start Date Court This course satisfies the education requirements by the Department of Indu	Nationa	1100 Technology G	<pre>important Industry Contacts CAL-OSHA: Ph# (916) 574-2993 (916) 483-0572 Fax Notification Web: vNW.dir.ca.gov or calosha.com</pre>	сыги, сыгар, сар. сар. сар. сар. сар. сар. сар. сар.

	ಸ	14. 1		1	
			12	1	
Patient Senchez, Simon	-7(-35 DOB: 10/28/1968		H	Se	vice Date: 11/27/2020
Tablife during of other		11	11	FI	
	Concentra Occupational Med Ctrs-CA				-
	3430 Garfield Ave Commerce, CA 90040		11		-
	Phone: (323) 722-8481 Fax: (323) 721-2236	[]]]		8	
				÷.	
	·			ľ.	
	Written Medical Opinion for Respirator	Use			
		Kae I			
	(Provide a copy to employee and employer, store in chart)			ŀ;	1
				1	
Medical evaluation for r	espirator use was completed in accordance with 29 CFR 1910.134.				
(La avaluación médica y opinto	n para el uso de respiradores se completó de acuerdo con 29 CFR 1910.134)	11 1	6-		
This evaluation indicate	employee may wear the type(s) of respirator(s) checked below.	there ar	-     ,	5 I B	ommended limitations
upon the workplace co	nditions in which the respirator will be used unless remarked	h Com	ner	13 15	ection, Please note: If
additional/new types of	respiratoris) are utilized in the future, a new respirator medical of	learance	in i	equ	ired. (Esta evaluación Indica
ove el empleado puede usar el	tigo (s) de respirador (es) que se muestra a continuación. No hay limitaciones recom	bhdaidas so	bre!	as'ce	indiciones del lugar de trabajo
	or, a manos que se indique lo contrario en la sección Comentarios. Tenza en cuent	Si én él fi	1167 115 1	58	utilizan más / nuevos tipos de
respiredores, se requeira una i	ueva autorización médica para respiradores.)			ł	
Disposable	, P or R. 95, 99 or 100 filtering face place (Desectable plaza facial filtranta	51	II.	1 i	
Half face res	nirator with particulate gas/vapor cartridges (Respirador de media cara d	on cartuch		e per	ticulas de gas / vapor}
A Full face res	irator with particulate gas/vapor cartridges (Respirador de cara complet	con carte	cho	de	as / vapor de partículas)
	d breathing apparatus (SCBA) (Un equipo de respiración autónomo)				
	(loose fitting) (Aire suministrado (ajuste suelto))				
8	frank and the second seco				
The employee <u>may</u>	not wear a respirator. (El empleado no puede usar un respirador.)			Sur.	
Employee must tch	dule a medical examination prior to respirator approval and usage			1	
(Programar un somman n	édico entes de la aprobación del respirador)			1	
				1	
The following restric	ctions or limitations <u>are</u> indicated (Se indican las siguientes restricciones o li	nitaciones			
[] Po	tive air purifying respirator (PAPR) (Respirador purificador de aire positivo			H.	
	amergency response or immediately dangerous to life and health (				
	trabajo sin respuesta de emergencie o peligro inmediato para la vida y la salud		H.		
	ranajo sin respuesta de antergancia o parigio nanedato para la viva y la santa Bl' (otro):				
The sumploying has a	een informed of the results of this evaluation and any medical con	i itione u	1	L.	wiles further
	tment and they were provided with a copy of this written stateme				
resultados de esta avalu	ción y de cualquier condición médica que requiere un exemen o tratemiento adición	al y se les p	tope	rdo	ó una copia de esta
declaración por escrito:)	• • • •	1 1			
			1, 1		
	erson (En persona)		di l		
[] In V	riting (Questionnaire review only, without the employee present)				
	(escrito solo una ravisión del Cuestionario, empleado no presente)	1			
This medical evaluation	tion expires on (Esta evaluación médica expira el):	621	胀し	R	
	report any difficulties in respirator use or change in health status t	their el		E	r physician or
	are provider. (Los empleados deben informar cualquier dificuitad en el uso del re				
Recition Flatin	the broaterer free subjacers assaulting that an educe antenion on a me and o	1	161		
Comments: (Comente	rics)				
[]Eve	wear conversion kit needed. (Se necesite un kit de conversión de gatas.)				
	al hair needs to be shaved to assure a tight seal on tight fitting ma	ila.			
	illo facial deba afeitarse para asegurar un clarre hermético en las márcaras ejustadas				
T DALLOU	M.KALMAN, M.D.	<u>.</u> 1	H.	1	-1-7
LEARIE	VILLALIVIAN, MILL	1	<u>II I</u>		-ulasta \
	021039		L	1	() () () () () () () () () () () () () (
Clinician Name:	Clinician Signature:		il P	D	re-to the
	V	RE	S	PC	LEARWMO -1
	le in in				
				-	
					10 2
		-#	Hea.	時期の	

NAME OF INDIVIDUAL TESTED:	Simon Sanchez Jimenez					
SOCIAL SECURITY NUMBER:	XXX - XX - 7635					
MAKE, MODEL, SIZE OF RESPIRATOR:	North 7700 Series, Large					
TYPE OF CARTRIDGE:	AL FILTER COMBINATION OTHER					
DESCRIPTION OF TEST:						
<ol> <li>Respirator is donned and straps adjusted to</li> <li>Visual check is made to ensure tight fit arout</li> <li>Exhalation / Inhalation and simulated mouth</li> <li>Irritant smoke is used to check fit.</li> </ol>	und facial contours.					
SIGNATURE OF TESTING OPERATOR:						
* Junie Minypan	DATE: June 14, 2021					
Original Issuance	X Annually Re-issuance					

CERTIFICATE OF Completion Asbestos Worker Refresher Course (Sp) DOSH #:CA-015-12 DOSH #:CA-015-12 Last 4 digits of SSN: 142 Last 4 digits of SSN: 142 Last 4 digits of SSN: 142	Michael W. Horner Training Director	6/5/2021 Exam Date Exam Date Is, Division of Occupational Safety and Health of the State of California	NATEC International, Inc. National Association of Training and Environmental Consulting 1100 Technology Circle- Suite A, Anaheim, CA 92805 • www.natecintl.com • 800-969-3228	NATEC International, Inc.           National Association of Training and Environmental Consulting National Association of Training and Environmental Consulting Note: Code on webe subment for certification for Philo Card Aggrowiedges That This Card Aggrowiedges That           CA         Holds Training Certification For Asbestos Worker Refresher Course (Sp)           R         Holds Training Certification For Asbestos Worker Refresher Course (Sp)           R         6/5/2021           Training Date AWRSPD005210008N27235         Michael W. Homer Training Director
ALE OF CAPITIE CO DOSH #:CA-015-12 DOSH #:CA-015-12 DOBIN #:CA-015-12 Last 4 digits of SSN: 1452 Last 4 digits of SSN: 1452 AWRSP0605210008N27235		6/5/2021 Course End Date e education requirements for Asbestos accreditation under the Toxic Substances Control Act, Title II. This cou by the Department of Industrial Relations, Division of Occupational Safety and Health of the State of California	NATEC International, Inc. National Association of Training and Environmental Consulting 1100 Technology Circle- Suite A, Anaheim, CA 92805 • www.natecintl.com • 800-969-3228	NATEC International. Inc. National Association of Training and Environmental Consulting Anaheim, CA • Oakland, CA • Fresho, CA • Sacramento, CA As bestos • Lead • Mold • HAZWOPER P.O. Box 25205 Anaheim, CA 92825-5205 (714) 678-2750, (800) 969-3228, Fax (714) 678-2757 www.natecIntl.com
Certifica Asbestos	Jose Al Rodriguez	6/5/2021 6/5/2021 6/5/2021 Course Start Date This course satisfies the education requirements for Asbestos by the Department of Industrial Relatio	Nation: 1100 Technology C	Important Industry Contacts         CAL-OSHA:       Ph# (916) 574-2993         CAL-OSHA:       Ph# (916) 574-2993         (916)       483-0572 Fax Notification         web:       www.dir.ca.gov or calosha.com         CDPH/CLPPB:       Ph# (510) 620-5600         web:       www.cdph.ca.gov/programs/CLPPB         SCAQMD:       Ph# (909) 396-3739         Fax#(909)       396-3732         BAAQWD:       Ph# (415) 749-4762

Patient Castro, Omar. 1452

DOB: 07/19/1979

Concentra Occupational Med Ctrs-CA

1313 W 8th St Ste 100 Los Angeles, CA 90017 Phone: (213) 401-1970 Fax: (213) 401-1980

## Written Medical Opinion for Respirator Use

(Provide a copy to employee and employer, store in chart)

Medical evaluation for respirator use was completed in accordance with 29 CFR 1910.134. (La evaluación médica y opinión para el uso de respiradores se completó de acuerdo con 29 CFR 1910.134)

This evaluation indicates employee <u>may</u> wear the type(s) of respirator(s) checked below. There are no recommended limitations upon the workplace conditions in which the respirator will be used unless remarked in *Comments* section. Please note: If additional/new types of respirator(s) are utilized in the future, a new respirator medical clearance is required. (Esta evaluación indica que el empleado puede usar el tipo (s) de respirador (es) que se muestra e continuación. No hay limitaciones recomendadas sobre las condiciones del lugar de trabajo en las que se usará el respirador, a menos que se indique lo contrario en la sección Comentarios. Tenga en cuenta: Si en el futuro se utilizan más / nuevos tipos de respiradores, se requiere una nueva autorización médica para respiradores.)

Disposable N, P or R. 95, 99 or 100 filtering face piece (Desechable pieza facial filtrante)

Half face respirator with particulate gas/vapor cartridges (Respirador de media cara con cartuchos de partículas de gas / vapor)

/Full face respirator with particulate gas/vapor cartridges (Respirador de cara completa con cartuchos de gas / vapor de particulas)

[] Self-contained breathing apparatus (SCBA) (Un equipo de respiración autónomo)

[] Supplied air (loose fitting) (Alre suministrado (ajuste suelto))

\_\_\_\_ The employee may not wear a respirator. (Elempleado no puede usar un respirador.)

Employee must schedule a medical examination prior to respirator approval and usage. (Programar un examen médico antes de la aprobación del respirador)

The following restrictions or limitations are indicated (Se indican las siguientes restrictiones o limitaciones):

[] Positive air purifying respirator (PAPR) (Respirador purificador de aire positivo)

[] No emergency response or immediately dangerous to life and health (IDLH) work

(Trabajo sin respuesta de emergencia o pelígro inmediato para la vida y la salud

[] Other (otro): \_\_\_\_

The employee has been informed of the results of this evaluation and any medical conditions which require further examination or treatment and they were provided with a copy of this written statement: {El empleado ha sido informado de los resultados de esta evaluación y de cualquier condición médica que requiera un examen o tratamiento adicional y se les proporcionó una copia de esta declaración por escrito:)

In person (En persona)

[] In writing (Questionnaire review only, without the employee present) (escrito solo una revisión del Cuestionario, empleado no presente)

This medical evaluation expires on (Esta evaluación médica expira el):\_\_\_\_\_

1452

Employees are to report any difficulties in respirator use or change in health status to their supervisor, physician or licensed health care provider. (Los empleados deben informar cualquier dificultad en el uso del respirador o cambio en el estado de salud.)

<u>Comments:</u> (Comentarios)

[] Eyewear conversion kit needed. (Se necesita un kit de conversión de gafas.)

- [] Facial hair needs to be shaved to assure a tight seal on tight fitting masks.
- (El vello facial debe afeitarse para asegurar un cierre hermético en las máscares ajustadas.)
- [] Other (otro):

Clinician Name: GOANSMEL (448) Clinician Signature:

NAME OF INDIVIDUAL TESTED:	Omar Castro		
SOCIAL SECURITY NUMBER:	XXX - XX - 1452		
MAKE, MODEL, SIZE OF RESPIRATOR:	North 7700 Series, N	<i>l</i> ledium	
TYPE OF CARTRIDGE:	AL FILTER	_ COMBINATION	OTHER
DESCRIPTION OF TEST:			
<ol> <li>Respirator is donned and straps adjusted to</li> <li>Visual check is made to ensure tight fit arout</li> <li>Exhalation / Inhalation and simulated mouth</li> <li>Irritant smoke is used to check fit.</li> </ol>	und facial contours.	performed.	
SIGNATURE OF TESTING OPERATOR:			
Jaime thmpan	DATE:	June 8, 2021	
Original Issuance	X	_Annually Re-issuance	
70.00			

Attendance 85198	certify that	RAVILLAS	the Course of	EMENT WORKER 8 HR. REFRESHER COURSE (SPANISH) CA-014-12	D THILE & CFR 1926,1101 AND D THILE & CCR 5208. ARMANDO DUCOING	71021SWR 071021 July 10, 2022 Class Number / Starting Date Certificate Expires	ning Institute
Certificate of Attendance	This is to Certify that	JOSE G. MARAVILLAS	Has Completed the Course of	TOS ABATEMENT WORKER 8 HI	UNDER TSCA 206, FOR PURPOSES OF COMPLIANCE WITH 29 CFR 1926.1101 AND THILE 8 CCR 1529 AND THILE 8 CCR 5208.	E0	Ecologics Training Institute
	9 <u>.</u>			AHERA ASBESTOS ABAT		July 10, 2021 COMPLETION DATE	•

. ł

and the second sec

Ŧ

#### BELLA MEDICAL GROUP INC 9916 SAN JUAN AVE. SOUTH GATE, CA 90280 <u>TEL (323)564-1100 FAX (323) 564-1133</u> FITNESS FOR DUTY FORM

#### DATE OF EXAM: 08/09/2021

# NAME: MARAVILLAS JOSE DOB:10/30/1977 AGE: 43 YEARS OLD SSN: XXX-XX-XXXX

TYPE OF EXAMINATION: (X) Pre-Employment (X) Periodic () DOT Overseas () Return to Work (X) Pulmonary Function (X) Asbestos () others\_\_\_\_\_

### **RECOMMENDATIONS:**

The following medical recommendation are based on a review of the health history examination finding related tests or studies and the specific physical capacities required for the position applied for or currently held by the examine.

(X) The examination indicates no significant pathological condition. Can be assigned to any work consistent with skills training.

() The examination indicates no-occupational pathological conditions. Can be followed by the personal physical. Can be assigned to any work consistent with skills and training.

() The examination indicates non- occupational pathological conditions, to be followed by the personal physician. Acceptable for work, but should not be assigned without a review from Medical Department.

() The examination indicates that a pathological condition exist which work assigned as follows:

(X) Medically qualified w/no restrictions / no x-ray needed

() Lifting over	() Use of hearing protection devices
() Walking	() Use of correction lenses
() Climbing	() Work above ground
() Bending	() Shift/Overtime work
() Driving	() Operating machinery
() Temp Limits	() Operating machinery
() others	

() Eligible for expatriate assignment or overseas travel.

() Results of audiometric exam indicates significant threshold shift since baseline audiogram. Advised to wear hearing protection. Audiogram () to be () not to be repeated

() Results of audiometric exam indicated moderate hearing loss.

Advised to wear hearing protection

() Does not meet criteria for employment at this time

#### **CERTIFICATION:**

(X)Approved for work with hazardous material

(X) Approved for use of respirators

(X) Approved for use of personal protective equipment

(X) Medical qualified test completed.

() Audiometric test completed.

() Mechanical visual screening completed.

9915 San Juan Ave South Cate CA 99280 (323) 564-1100 Maria Lourasa De Leon M.L. Sergio Sandoval PA-C

and an en all server

(X) No pathological condition has been detected in the above name individual that place him at risk material impairment form exposure to:

(X) The patient has been informed of this physical examination

bulación no

MARIA LOURDES C. DE LEON M D

ose Maravillas	
XX - XX - O981	
orth 7700 Series, Medium	
FILTER COMBINATION	OTHER
orrect fit. facial contours. ovement test are performed.	
DATE; <u>April 1, 2021</u>	-,
X Annually Re-issuance	
	CX - XX - O981         rth 7700 Series, Medium         SILTER COMBINATION         rrect fit.         facial contours.         ovement test are performed.         DATE;       April 1, 2021

r Refresher Course Munguia	Mechael W Horner Training Director	1 3/19/2022 ate Expiration Date Triol Act, Title II. This course has been approved to filternia	ronmental Consulting	te A, Anaheim, CA 92805 • www.natecintl.com • 800-969-3228	NATEC International, Inc. National Association of Training and Environmental Consulting News: Cards and substants for testificate and a for scored by Schomp as provid the Card Acknowledges. That Brianda Gutternez Mungula	Asbestos Contractor/Supervisor Refresher Course Expiration: 3/19/2022 3/19/2021 Training Date ASR0319210019N27069 Training Ditector
Certificate Of Completion Asbestos Contractor/Supervisor Refresher Course DOSH#:CA-015-04 Brianda Guiterrez Munguia Last 4 digits of SSN: 0246	ASKUST9210019N27069 Michael W. Horner Training Director	3/19/2021     3/19/2021     3/19/2021     3/19/2022       ourse Start Date     Course End Date     Expiration Date     Exam Date       This course satisfies the education requirements for Asbestos accreditation under the Toxic Substances Control Act, Title II. This course has been approved by the Department of Industrial Relations, Division of Occupational Safety and Health of the State of California     Expiration Date	NATEC International, Inc. National Association of Training and Environmental Consulting	100 Technology Circle- Suite A, Anaheim, CA 92805 • www.natecintl.com • 800-969-3228	NATEC International, Inc. National Association of Training and Environmental Consulting Anabeim, CA • Oakland, CA • Fresno. CA • Sacramento, CA	As best os • Le a d • Mold • H A Z W O PE R P.O. Box 25205 Anaheim, CA 92825-5205 (714) 678-2750, (800) 969-3228, Fax (714) 678-2757 www.natecintl.com
Certifi Asbestos Co Bri	Robert Cisneros	3/19/2021 3/19/2021 3/19/2021 Course Start Date This course satisfies the education requirements by the Department of Ind	Nation	1100 Technology C	Important Industry Contacts CAL-OSHA: Ph# (916) 574-2993 (916) 483-0572 Fax Notification Web: www.dir.ca.gov or calosha.com CD2H/CLPPB:Ph# (510) 620-5600	www.cupn.ca.gov/programs/LLPPB SCARWD: Ph# (909) 396-3739 Fax#(909) 396-3742 BAAQMD: Ph# (415) 749-4762

	······································	in 1995 and 1995 and 1997 and			······································
ಕ್ರಾಮಿ ಆಕ್ರೋಚಿಸು ಇದು ಸಂಕ	1 694 1 C 725		ર સ્વ		
Patient: Gutierr	ez, Brianda - 0246	DOB: 08/07/1990		Service Date: 10/02/2020	
×	ана андиона Селон (	Concentra Occupational	Med Ctrs-CA		-
8 an 48		130 Garfield Ave Comme		ani n	(a)
		e:_(323)_722-8481Fax:			
น ไปนิยม			,,		
- R a - 110				S.*	
and the second	Writte	en Medical Opinion	for Respirator Use		
	Press (Pre	ovide a copy to employee and a	employer, store in chart)		
Fridgende Leide Bitaglian Leiden	a a adarente totan terreta de la compositiva. Nome dinas secondones de la compositiva	- V #			
(La evaluación médi	<b>tion for respirator use was</b> c Ra y òpinion para el uso de respira	completed in accordance w dores se completó de ecuerdo cor	<b>1th 29 CFR 1910.134.</b> 1 29 CFR 1910.134)		.5
upon the work additional/new que el emplaado pu en las que se usarà respiradores, se req	(place conditions in which types of respirator(s) are u lede usar el tipo (s) de respirador (e el respirador, a menos que se indi ulere una nueva autorización médi	<ul> <li>the respirator will be us stilized in the future, a new as) que se muestra a continuación, que lo contrario en la sección Con ca para respiradores.)</li> </ul>	ed unless remarked in <i>Co</i> <b>/ respirator medical cleara</b> No hay limitaciones recomended mentarios. Tenga en cuenta: Si en	e are no recommended limitations omments section. Please note: If nce is required. (Esta evaluación Indica as sobre las condiciones del lugar de trabajo el futuro se utilizan más / nuevos tipos de	-
	osable N, P or R. 95, 99 or 1	100 filtering face piece (Oesi	chable pleza facial filtrante)		
PHalf	race respirator with partici	ulate gas/vapor cartridges (	Respirador de media cara con car	tuchos de partículas de gas / vapor)	а <sup>6</sup>
J Full	race respirator with particu	late gas/vapor cartridges (F	Respirador de cara completa con o	artuchos de gas / vapor de particulas)	
Al-Sen	contained breathing appara	<b>atus (SCBA)</b> (Un equipo de resp	iración autónomo)	•	
All sub	plied air (loose fitting) (Aires	uministrado (ajuste suelto))	21 24	DC 7 25	
The employ	ee <u>may no</u> t wear a respirat	or. (El empleado no puede usar i	un respirador.)		
Vislam rivers	nust schedule a medical exa		4 8	ă.	
(Programar un	examén médico antas da la aproba	ación del respirador)		ಟ್ ಕಲ್ ಸೋವ್ರ ಕ್ಷೇತ್ರ ಪ್ರತಿಗಳು ತಾಂಕಿ	
The followi	ng restrictions or limitation	a are indicated in the set		the second approximate	
	B restretions of infiledciality	a <u>are</u> mancaceo (se indican ias :	siguiantes restricciones o limitació	nes);	P• .
200-110 - 110 - 110 - 110 - 110 - 110 - 110 - 110 - 110 - 110 - 110 - 110 - 110 - 110 - 110 - 110 - 110 - 110 -	[] No emergency response	espirator (PAPR) (Respirador se or immediately dangero	us to life and health (IDLH)	work	
ω.	(Trabajo sin respuesta de [ ] <b>Other</b> (otro):	emergencia o peligro inmediato p	xara ja vida y la salud		
		·····			
S The omniou	on has been informed after	, . 	je se assi name e terretore		
🗠 examinatio	esta evaluación y de cualquier cond	re provided with a copy of	this written statement: (s)	ampleado ha eldo informiado do los	
723 <sup>- 7</sup> - Pi		e review only, without the emp			
	(escrito solo	una revisión del Cuestionario, em	ioyae present) pleado no presente).	. n.	
	l evaluation expires on (Esta	evaluación médica exete alla	10/2/200	1	
	es are to report any difficult		-10/2/202		
licensed	health care provider. (Los em	ipleados deben informar cualquiar	dificultad en el uso del respirado	supervisor, physician or	
Comments:	(Comentarios)			n a	24
2		: needed. (Se necesita un kit de	conversión de gafas,)	4 a	-
а Ж	[] Facial hair needs to be :	shaved to assure a tight se	al on tight fitting masks,	ा इ.स.	;
		para asegurar un cierre hermético	en las máscaras ajustadas.)		
ie.	] Other (otro): TESLIEM.K	ALMAN, M.D	÷ \$7	/	a) .
	G2	1059	TID	- nth	
Clinician Name:		Clinician Signature:	( A		
	man anticenter construction	currician signarune: _	Vin		3
controlori (correct	3		v .		
annaari terna.				RESPCLEARWMO -1	· .

NAME OF INDIVIDUAL TESTED:	Brianda Gutierrez Munguia
SOCIAL SECURITY NUMBER:	XXX - XX - O246
MAKE, MODEL, SIZE OF RESPIRATOR:	North 7700 Series, Medium
TYPE OF CARTRIDGE:	AL FILTER COMBINATION OTHER
DESCRIPTION OF TEST:	
<ol> <li>Respirator is donned and straps adjusted to</li> <li>Visual check is made to ensure tight fit arout</li> <li>Exhalation / Inhalation and simulated mouth</li> <li>Irritant smoke is used to check fit.</li> </ol>	und facial contours.
SIGNATURE OF TESTING OPERATOR:	
Jainie Grompan	DATE: June 14, 2021
Original Issuance	X Annually Re-issuance

ompletion course (Sp)	Michael W. Horner	21 5/22/2022 Date Expiration Date Ontrol Act, Title II. This course has been approved in of the State of California	ironmental Consulting	te A, Anaheim, CA 92805 • www.natecintl.com • 800-969-3228	NATEC International, Inc. National Association of Training and Environmental Consulting "Note Card in not subart substanting and Environmental Consulting "Internation" This Card Action when december and in the Card Action when the Card Action when the constituent of the constitu	Asbestos Worker Refresher Course (Sp) Expiration: 5/2/2022 5/22/2021 Michael W. Homer Training Date AvvRSP0522210013N27234 Training Director Certificate No.
tte Off C Worker Refresher Dosh #:CA-015-12 Dosh #:CA-015-12 Last 4 digits of SSN: 1324 Last 4 digits of SSN: 1324 AWRSP0522210013N27234	Michael W. Horn Training Director	5/22/2021       5/22/2021       5/22/2021       5/22/2021       5/22/2021       5/22/2021         ourse Start Date       Course End Date       Exam Date       Exam Date       Exam Date       Exam Date         This course satisfies the education requirements for Asbestos accreditation under the Toxic Substances Control Act, Title II. This course has been approved by the Department of Industrial Relations, Division of Occupational Safety and Health of the State of California       Expiration Date	National Association of Training and Environmental Consulting	1100 Technology Circle- Suite A, Anaheim, CA 92805 • www.natecintl.com • 800-969-3228	NATEC International, Inc. National Association of Training and Environmental Consulting Anaheim, CA • Oakland, CA • Fresno, CA • Sacramento, CA	Asbestos • Lead • Mold • HAZWOPER P.O. Box 25205 Anaheim, CA 92825-5205 (714) 678-2750, (800) 969-3228, Fax (714) 678-2757 www.natecintl.com
Certifica Asbestos	Agustin Castillo	5/22/2021 5/2 Course Start Date Course Start Date Course This course satisfies the education requirements by the Department of Indu	Nationa	1100 Technology Circle- Sui	Important industry Contacts CAL-05HA: Ph# (916) 574-2993 (916) 483-0572 Fax Notification Web: www.dir.ca.gov or calosha.com CDPH/CLPPB:Ph# (510) 620-5600	web: www.cdph.ca.gov/programs/CLPP8 .SCAQMD: Pin# (909) 396-3739 Fax#(909) 396-3742 вААQMD: Ph# (415) 749-4762

Patient Solis, Alfredo -

DOB: 09/02/1965

Service Date: 06/07/2021

## Concentra Occupational Med Ctrs-CA

2171 S Grove Ave Ste A Ontario, CA 91761 Phone: (909) 923-4080 Fax: (909) 930-0704

## Written Medical Opinion for Respirator Use

(Provide a copy to employee and employer, store in chart)

Medical evaluation for respirator use was completed in accordance with 29 CFR 1910.134. (La evaluación médica y opinión para el uso de respiradores se completó de ecuerdo con 29 CFR 1910,134)

This evaluation indicates employee may wear the type(s) of respirator(s) checked below. There are no recommended limitations upon the workplace conditions in which the respirator will be used unless remarked in Comments section. Please note: If additional/new types of respirator(s) are utilized in the future, a new respirator medical clearance is required. (Esta evaluación indica que el empleado puede usar el tipo (s) de respirador (es) que se muestra a continuación. No hay limitaciones recomendadas sobre las condiciones del lugar de trabajo en las que se usará el respirador, a menos que se indique lo contrario en la sección Comentarios. Tenga en cuenta: Si en el futuro se utilizan más / nuevos tipos de respiradores, se requiere una nueva autorización médica pára respiradores.)

Disposable N, P or R. 95, 99 or 100 filtering face piece (Desechable pleza facial filtrante)

]] Half face respirator with particulate gas/vapor cartridges (Respirador de media cara con cartuchos de partículas de gas / vapor)

Full face respirator with particulate gas/vapor cartridges (Respirador de cara completa con cartuchos de gas / vapor de particulas)

[] Self-contained breathing apparatus (SCBA) (Un equipo de respiración autónomo)

[] Supplied air (loose fitting) (Aire suministrado (ajuste suelto))

The employee may not wear a respirator. (El empleado no puede usar un respirador.)

Employee must schedule a medical examination prior to respirator approval and usage. (Programar un examen médico antes de la aprobación del respirador)

The following restrictions or limitations are indicated (Se indican las siguientes restrictiones o limitaciones):

[] Positive air purifying respirator (PAPR) (Respirador purificador de aire positivo)

[] No emergency response or immediately dangerous to life and health (IDLH) work

(Trabajo sin respuesta de emèrgenda o peligro inmediato para la vida y la salud

[] Other (otro):

he employee has been informed of the results of this evaluation and any medical conditions which require further examination or treatment and they were provided with a copy of this written statement: (Elempleado ha sido informado de los resultados de esta evaluación y de cualquier condición médica que requiera un examen o tratamiento adicional y se les proporcionó una copia de esta declaración por escrito:)

(In person (En persona)

[] In writing (Questionnaire review only, without the employee present) (escrito solo una revisión del Cuestionario, empleado no presente)

This medical evaluation expires on (Esta evaluación médica expira el): 6/7/2022

Employees are to report any difficulties in respirator use or change in health status to their supervisor, physician or llcensed health care provider. (Los empleados deben informar cualquier dificultad en al uso del respirador o cambio en el estado de salud.)

Comments: (Comentarios)

[] Evewear conversion kit needed. (Se necesita un kit de conversión de gafas.)

[] Facial hair needs to be shaved to assure a tight seal on tight fitting masks.

(El vello facial debe afeitarse para asegurar un clerre hermético en las máscaras ajustadas.)

Other (otro):

	Alabert G, Bolawn MD, MPH LIC# A45945
Clinician Name:	L1C# A45945

splan Clinician Signature:

RESPCLEARWMO

Alfredo Solis		
XXX - XX - 1321		
North 7700 Series, La	arge	
AL FILTER	COMBINATION	OTHER
o correct fit. und facial contours. h movement test are p	erformed.	
DATE:	June 14, 2021	
X	_Annually Re-issuance	
j)	XXX - XX - 1321 North 7700 Series, Li AL FILTER o correct fit. und facial contours. h movement test are p DATE:	XXX - XX - 1321         North 7700 Series, Large         AL FILTER         COMBINATION         o correct fit.         und facial contours.         h movement test are performed.         DATE:       June 14, 2021

2487 E Orangethorpe Ave . Fullerton, CA 92831 . Ph (714) 632-8100 . Fax (714) 632-8111 . www.ecologicsonline.com

0
0
>
Ö.
2
2
cologics
-*
け
rai
Nin.
ing
õ
11
_
3
5
2
Institute
2
ite

(

May 22, 2021 E052221SWR 052221 Director May 22, 2021 May 22, 2022	Canal Contro Explore	Dimit		
DIRECTOR DIRECTOR	May 22, 2022	052221	E052221SWR	May 22, 2021
ARMANDO DUCOIN	DIRECTOR			
1 march 1 April 1 march 1	ARMANDO DUCOIN	1 mits		

AHERA ASBESTOS ABATEMENT WORKER 8 HR. REFRESHER COURSE (SPANISH) CA-014-12

Has Completed the Course of

# LUIS CARDONA

This is to Certify that



Certificate of Attendance

CERTIFICATE NUMBER 70849

#### **Concentra Occupational Med Ctrs-CA**

9405 Fairway View Place Rancho Cucamonga, CA 9173 rvice Data: 05/29/2021 Phone: (909) 481-7345 Fax: (909) 484-8661

#### WRITTEN MEDICAL OPINION (SINGLE OR MULTI-EXPOSURE)

To be maintained in patient's medical chart with copy to employer and patient.

EMPLOYEE NAME: Cardona, Luis F.	EMPLOYER NAME: LIUNA Local 300-Los Angeles
DOB; 01/02/1998	EMPLOYER CONTACT:
Last 4 SSN: XXX-XX-1179	CONTACT PHONE:

JOB TITLE:

MOTES:

This document does not replace mandated state forms where applicable.

Employer form shall not be substituted for this written medical opinion that is determined to be OSHA syd/or EPA compliant for listed exposures. If requested or preferred by employer, exposure specific WMO forms available to print on MyConcentre may be used alternatively.

29 CFR 1926 Construction \_\_\_\_\_ 29 CFR 1910 General & Maritime Other\_\_

#### Check applicable exposure(s) for Written Opinion: (check all that apply)

This form does not replace Silice or Servitium Written Medical Opinions or Reports that print from Concentre OccuSource at registration for these

I Pesticides	D Cadmium	Ci Lead	E Hazwoper/Hazmat
🛛 Benzêne	D Manganese	C Zinc Oxide	I Inorganic Mercury
🛛 Diesel Exhaust	🗆 Ethylene Öxide	D Formaldehyde	Chioride
CI 1,3-Butadiene	Chromium	C Xylene/Toluene	Metal Working     Fluid
	Benzene     Diesel Exhaust	Benzehe     Manganese       Diesel Exhaust     Ethylene Öxide       1.3- Sutadiene     Hexavalent	Image: Benzene     Imangenese     Imangenese     Imangenese       Image: Diesel Exhaust     Image: Bithylene Oxide     Image: Bithylene Oxide       Image: Diesel Exhaust     Image: Bithylene Oxide     Image: Bithylene Oxide       Image: Diesel Exhaust     Image: Bithylene Oxide     Image: Bithylene Oxide       Image: Diesel Exhaust     Image: Bithylene Oxide     Image: Bithylene Oxide       Image: Diesel Exhaust     Image: Bithylene Oxide     Image: Bithylene Oxide       Image: Diesel Exhaust     Image: Bithylene Oxide     Image: Bithylene Oxide       Image: Diesel Exhaust     Image: Bithylene Oxide     Image: Bithylene Oxide       Image: Diesel Exhaust     Image: Bithylene Oxide     Image: Bithylene Oxide       Image: Diesel Exhaust     Image: Bithylene Oxide     Image: Bithylene Oxide       Image: Diesel Exhaust     Image: Bithylene Oxide     Image: Bithylene Oxide       Image: Diesel Exhaust     Image: Bithylene Oxide     Image: Bithylene Oxide       Image: Diesel Exhaust     Image: Bithylene Oxide     Image: Bithylene Oxide       Image: Diesel Exhaust     Image: Bithylene Oxide     Image: Bithylene Oxide       Image: Diesel Exhaust     Image: Bithylene Oxide     Image: Bithylene Oxide       Image: Diesel Exhaust     Image: Bithylene Oxide     Image: Bithylene Oxide       Image: Diesel Exhaust     Image: Bithylene Oxide     Image: Bithyl

#### The following were performed: (check all that apply)

I Medical examination, including a medical and work history with special amphasis on body symptoms related to the above marked exposure(s).

- [] Completion and review of the OSHA questionnaire(s) (asbestos, benzene, cadmium, formaldehyde, methylene chloride, cotton dust, and 1,3 -butadiene, vinyl chloride).
- [ ] Pulmonary function test, including forced vital capacity (FVC) and forced expiratory volume at one second (FEV1) in accordance with NIOSH and ATS standards. Monitor for 10-15% decline in FEV1.

#### [] 1 view PA chest x-rey. (8 read using ILO standards required for asbestos)

Periodic chest x-ray schedules: Arsenic-annually; Cadmium-baseline and clinician's discretion;

Years since first exposure	Age 15-35	Age 36-45	Age 45+
0 to 10	Every 5 years	Every 5 years	Every 5 years
10+	Every 5 years	Every 2 years	Every 1 year

[] All medical examinations and procedures were performed by or under the supervision of a licensed physician.

- [ ] The employee has been informed of the results of the medical examination and/or biologic monitoring and any medical conditions which require further examination or treatment.
- [] The employee has been informed of the increased risk of lung cancer attributable to the combined effect of smoking and asbestos exposure if indicated.

The content of medical examination was determined by the physician or licensed health care provider (PLHCP) based on the following information provided by the employer (check only items available or provided):

- [] Description of employee's duties
- [] Information from previous medical examinations dated \_\_\_\_\_\_\_not performed at Concentra
- [] Description of personal protective equipment used or to be used
- [] Employee's exposure levels or anticipated levels

#### Concentra Occupational Med Ctrs-CA

9405 Fairway View Place Rancho Cucamonga, CA 9172 Protect Date: 05/29/2021 Phone: (909) 481-7345 Fax: (909) 484-8661

#### WRITTEN MEDICAL OPINION (SINGLE OR MULTI-EXPOSURE)

To be maintained in patient's medical chart with copy to employer and patient.

EMPLOYEE NAME: Cardona, Luis F.	EMPLOYER NAME: LIUNA Local 300-Los Angeles	3
DOB: 01/02/1998	EMPLOYER CONTACT:	_
Last 4 SSN: XXX-XX-1179	CONTACT PHONE:	

#### **Biologic Monitoring:**

Blood Lead Level/ZPPI	I Was performed and results are normal         I Was not done         I Results indicate:         I Reevaluation date:	
Urine Mercury Testing <sup>®</sup> Benzens CBC Testing <sup>®</sup> Other	Was performed and results are normal     Was not done     Results indicate:     Results indicate:	
Cadmium <sup>N</sup>	[] Was performed and results are normal         [] Was not done         [] Results indicate:         [] Resvaluation date:	
Acetylcholinesterese(RBC and plasme)*	[] Was performed and results are normal         [] Was not done         [] Results Indicate:         [] Results Indicate:         [] Revaluation date:	
Other Labs:		

## This medical monitoring evaluation indicates (check all that apply):

- There are no detected medical conditions which would place the employee at an increased risk of material health impairment from exposure to the marked exposures.
- [] There is/are detacted medical condition(s) which would place the employee at an increased risk of material health impairment from exposure to the above marked exposures.
- [ ] There are no limitations upon the employee's use of personal protective clothing or equipment, including respirators. For methylene chloride, this includes the use of a supplied-air respirator in the negative-pressure made, or a gas mask with an organic-vapor canister for emergency escape.

[] The following restrictions	or limitations are Indicated: (do not include prin	
Keith Wreach,	MD	: 5/29/
Clinician's Name (printed)	Signature of Examining Clinician	; Date

Physician signature cosign:

OSHA:# BLL <40, every 5 months; if >40, <50 repeat every 2 months, until less than 40 for 2 draws; >60 ( Repeat in 2 weeks to confirm) or if avg of lest 3 samples is >50 mandatory removal until testing <40. ACCEM/Concentra: BLL > 10 no exposure if pregnant; BLL >20 x2 or >30 no exposure. See Concentra's Land Exposure Clarkel Guidence

Date:

ł

Single or Multi-Exposure Written Medical Opinion Letter E2018 Concentre Operating Corporation All Rights Reserved. Revision Data: 3/16/2018 Page 2 of 2

<sup>&</sup>lt;sup>6</sup> Every 6 months if <PEL, every 3 months if >PEL; test, weakly if total mercary level > 0.200 mg of mercury/liter of urine, or 0.02 mg of elemental mercury/liter of urine, if not decreasing in 2-4 weeks, edvice specialist consult.

<sup>&</sup>quot;Required report at 2 week if H/H and Pintelet count 20% of prior testing or abnormal, WSC 4,000 mm3 or abn diff

<sup>&</sup>quot;Bets 2 microglobulis, cadmium blood and random urins with creatinins. See Concentra's Cadmium ESPS for bib monitoring frequency

<sup>&</sup>lt;sup>v</sup> Baseline prior to handling pesticides (2 separate draws). Follow-up testing within 3 days for pesticide use >6 days in any 30 day period beginning on the first day of handling, for total of times consecutive qualifying periods. Follow-up testing at 60 day intervals after three qualifying periods, unless otherwise specified. Beseline values every 2 years. CAL-OSHA, EPA.

NAME OF INDIVIDUAL TESTED:	Luis Cardona
SOCIAL SECURITY NUMBER:	XXX - XX - 1179
MAKE, MODEL, SIZE OF RESPIRATOR:	North 7700 Series, Large
TYPE OF CARTRIDGE:	-
X HEPA CHARCOA	AL FILTER COMBINATION OTHER
DESCRIPTION OF TEST:	
<ol> <li>Respirator is donned and straps adjusted to</li> <li>Visual check is made to ensure tight fit arout</li> <li>Exhalation / Inhalation and simulated mouth</li> <li>Irritant smoke is used to check fit.</li> </ol>	und facial contours.
SIGNATURE OF TESTING OPERATOR:	
Jaeme Ehmpou	DATE: <u>May 23, 2021</u>
Original Issuance	X Annually Re-issuance

2487 E Orangethorpe Ave . Fullerton, CA 92831 . Ph (714) 632-8100 . Fax (714) 632-8111 . www.ecologicsonline.com

	COMPLETION DATE	June 19, 2021		AHERA ASBESTOS				
Ecologics Training Institute	CLASS NUMBER / STARTING DATE	E061921SWR 061921	TITLE 8 CCR 1529 AND TITLE 8 CCR 5208.	AHERA ASBESTOS ABATEMENT WORKER 8 HR. REFRESHER COURS UNDER TSCA 206, FOR PURPOSES OF COMPLIANCE WITH 29 CFR 1926.1101 AND	Has Completed the Course of	CHRISTIAN ACOSTA	This is to Certify that	
	CERTIFICATE EXPIRES	June 19, 2022		OURSE (SPANISH) CA-014-12				<i>#</i>



TRAINING INSTITUT

**GC** 



CERTIFICATE NUMBER



# **RESPIRATOR-MEDICAL CLEARANCE-CERTIFICATE**

Before employees are permitted to use a respirator, they must have medical clearance for use.

The following conditions will preclude the use of a respirator.

- (A) CHRONIC CARDIAC DISEASE
- (B) CHRONIC PULMONARY DISEASE
- (C) REPEAT EPISODE OF PNEUMOTHORAX
- (D) STRUCTURAL FACIAL ABNORMALITIES MITIGATING AGAINST GOOD RESPIRATOR FIT.
- (E) EMOTIONAL STATES WHERE RESPIRATORY MAY HEIGHTEN ANXIETY.
- (F) EXCESS FACIAL HAIR MITIGATING AGAINST GOOD RESPIRATOR FIT.

A licensed physician must perform the medical evaluation. Employees must be certified for respirator use, N95 & P100.

Using the above guidelines this certifies that <u>Christian Vaughn Acosta</u> was examined and can be certified to use a respirator.

<u>Chellupuyle</u>. J. melle Physician Signature

8-14-20 Data

"Keeping You on Your Job is Our Job"

1300 N. Kraemer Blvd., Anaheim, CA 92806 Telephone: (714) 630-6363 ~ Fax: (714) 630-6318 www.mdmedicalclinics.com

NAME OF INDIVIDUAL TESTED:	Christian Acosta	
SOCIAL SECURITY NUMBER:	XXX - XX - 5110	
MAKE, MODEL, SIZE OF RESPIRATOR:	North 7700 Series, Medium	
TYPE OF CARTRIDGE:	AL FILTER COMBINATION OTHER	२
DESCRIPTION OF TEST:		
<ol> <li>Respirator is donned and straps adjusted to</li> <li>Visual check is made to ensure tight fit arout</li> <li>Exhalation / Inhalation and simulated mouth</li> <li>Irritant smoke is used to check fit.</li> </ol>	ound facial contours.	
SIGNATURE OF TESTING OPERATOR:		
Jacmé Chomper	DATE: August 14, 2020	
Original Issuance	X Annually Re-issuance	
Т3 СО	NTRACTORS. INC.	

17130 VAN BUREN BLVD. #53, RIVERSIDE, CA 92504 PHONE (951) 943-4000 FAX (951) 943-4403

Ompletion Refresher Course	Meherl W Home	Michael W. Horner Training Director	8/22/2021 Exam Date Exam Date Expiration Date Expiration Date Expiration Date Expiration Date Date Of Occupational Safety and Health of the State of California	vironmental Consulting	e A, Anaheim, CA 92805 • www.natecintl.com • 800-969-3228	NATEC International, Inc. National Association of Training and Environmental Consulting "Note: Card is not suitable substitute for certificate and is not accepted by SCAQMD as proof of certification This Card Acknowledges That Jose A. Gutterrez	Holds Training Certification For Asbestos Contractor/Supervisor Refresher Course Expiration: 8/22/2021 Training Date 8/22/2020 Michael W. Homer Certificate No. ASR0822200009N22696 Training Director
Contraction of the second s	Last 4 digits of SSN: 2849 ASR0822200009N22696 Muc	Michael	8/22/2020 Course End Date a education requirements for Asbestos accreditation under the Toxic Substances Control Act, Title II. This cour by the Department of Industrial Relations, Division of Occupational Safety and Health of the State of California	NATEC International, Inc. National Association of Training and Environmental Consulting	Suit	NATEC International, Inc. National Association of Training and Environmental Consulting Anaheim, CA • Oakland, CA • Fresno, CA • Sacramento, CA	Asbestos • Lead • Mold • HAZWOPER P.O. Box 25205 Anaheim, CA 92825-5205 (714) 678-2750, (800) 969-3228, Fax (714) 678-2757 www.natecintl.com
Certificati Asbestos Contract	Edwin Velasco	Principal Instructor	8/22/2020 8/22/2020 Course Start Date This course satisfies the education requirements for Asbestos by the Department of Industrial Relatio	Nation	1100 Technology Circle-	Important Industry Contacts CAL-OSHA: Ph# (916) 574-2993 (916) 483-0572 Fax Notification Web: www.dir.ca.gov or calosha.com CDPH/CLPPB:Ph# (510) 620-5600	web. www.cupii.ca.gov/programs/CLPPB SCAQMD: Ph# (909) 396-3739 Fax#(909) 396-3342 BAAQMD: Ph# (415) 749-4762

ō
4. est.
0
T
9
100
2
0
D.
0

Job description was provided by the employer and has been reviewed by the examining provider.         Job description not available. Determination is based solely upon description of duties provided by the pattent/applicant.         Examination       Examination is based solely upon description of duties provided by the value.         Examination       Examination is based solely upon description of duties provided by the pattent/applicant.         Examination       Medical Survelliance         May work without limitations/restrictions.       Medical Survelliance         May work only <u>with</u> the following limitations/restrictions:       Medical Survelliance         Unable to meet physical requirements of the job.       Unable to meet physical requirements of the job.         Determination evaluation must be completed within 45 days.       Remarks. *No protected health information required. Requested information and/or additional evaluation must be completed within 45 days.         Remarks. *No protected health information pending, please document status after review of additional record/resting.         May work only with the following limitations/restrictions.         May work only
-------------------------------------------------------------------------------------------------------------------------------------------------------------------------------------------------------------------------------------------------------------------------------------------------------------------------------------------------------------------------------------------------------------------------------------------------------------------------------------------------------------------------------------------------------------------------------------------------------------------------------------------------------------------------------------------------------------------------------------------------------------------------------------------------------------------------------------------------------------------------------------------------------------------------------------------------------------------------------------------------------------------------------------------------------------------------------------------------------------------------------------------------------------------------------------------------------------------------------------------------------------------------------------------------------------------------------------------------------------------------------------------------------------------------------------------------------------------------------------------------------------------------------------------------------------------------------------------------------

NAME OF INDIVIDUAL TESTED:	Jose Gutierrez				
SOCIAL SECURITY NUMBER:	XXX - XX - 2849				
MAKE, MODEL, SIZE OF RESPIRATOR:	North 7700 Series, Medium				
TYPE OF CARTRIDGE:					
X HEPA CHARCOA	AL FILTER COMBINATION OTHER				
DESCRIPTION OF TEST:					
<ol> <li>Respirator is donned and straps adjusted to</li> <li>Visual check is made to ensure tight fit arou</li> <li>Exhalation / Inhalation and simulated mouth</li> <li>Irritant smoke is used to check fit.</li> </ol>	ind facial contours				
SIGNATURE OF TESTING OPERATOR:					
Jaime Chompson	DATE: July 8, 2021				
Original Issuance	X Annually Re-issuance				

NO	N-HAZARDOUS 1. Generator US EF	PAID NA	477CM,	Fax (9	109) 884-7 109) 884-3	2411 7424 8744		
WA	STE MANIFEST CIVE IN A	TEL TEL	2. Page 1 of 3.	Emergency Res	ponse Phone	No. 4. Manj	fest No.	118134
			Ge	nerator's Site Ar	dreşs (if diffe	rent than mailing	address in T	±+0134
Ne.5	N No the 1 Sant	a Monica (90)	u ou	UN'	III L	(1 . L.:	5 F	5
Genera	stor's Phone No.: 210 -466.	8338	T.	Sa		Fith 5	ť	
0. 1141	And the second sec	CTI			nia.	U.S. EPA	D No.	CAI YOHO
7. Tran	sporter No. 2 Company Name					1CI	Roa	2049064
8. Desi	gnated Facility Name and Site Address	X 7318-Sun Bernardino, CA.	92411 (800)	664-7773-		U.S. EPA I	D No.	AR000040004
	LA PA 26999	Z COUNTY LANDFILL HWY 95 MILE POST 128 ER, AZ 85344				U.S. EPA I	D No.	ZR000520882
9	). Waste Shipping Name and Description			10. G	ontainers	11 7.44	1	1
3.	NON-FRIABLE ASBESTOS W	ASTE		No.	Туре	11. Total Quantity	12. Unit Wt./Vol.	
						10-		Soldal All
b.	الم			1	CM	90	IV	
	-				-		11	10-10-10-2010-2
C.								10 month
6.								
ď.								
								A CARLES
E.P./ S.C./	al Handling Instructions and Additional Inform REGION IX-75 HAWTHORNE A.Q.M.D-21865 E. COPLEY DR	ST, SAN FRANCISCO, CA.	94105 415-7	74-1089 IN	OTRAC A		4412	1
E.P./ S.C./ 24 H	A REGION IX-75 HAWTHORNE A.Q.M.D-21865 E. COPLEY DR OUR EMERGENCY # (800) 535	ST, SAN FRANCISCO, CA. 4 DIAMOND BAR, CA. 91765 5053. ECTI 953 W. REECE	ST. SAN BE	RNARDINO	CA92411	oini-		340
E.P./ S.C./ 24 H	A. REGION IX-75 HAWTHORNE A.Q.M.D-21865 E. COPLEY DR OUR EMERGENCY # (800) 535 RATOR'S/OFFEROR'S CERTIFICATION: I certificati	ST, SAN FRANCISCO, CA. 4 DIAMOND BAR, CA. 91765 5053. ECTI 953 W. REECE	ST. SAN BE	RNARDINO	CA92411	oini-		340 F Hozard Su3 Waste.
E.P./ S.C./ 24 H	A REGION IX-75 HAWTHORNE A.Q.M.D-21865 E. COPLEY DR OUR EMERGENCY # (800) 535 RATOR'S/OFFEROR'S CERTIFICATION: I certifi s/Offeror's Typed/Printed Name	ST, SAN FRANCISCO, CA. 4 DIAMOND BAR, CA. 91765 5053. ECTI 953 W. REECE y the materials described above on this K. UARM	ST. SAN BE manifest are not s Signature	RNARDINO	CA92411	r reporting prope	disposat o	Month Day Y
E.P.A S.C.A 24 H	A REGION IX-75 HAWTHORNE A.Q.M.D-21865 E. COPLEY DR OUR EMERGENCY # (800) 535 NATOR'S/OFFEROR'S CERTIFICATION: I certification: s/Offeror's Typed/Printed Name FRAM, orter Acknowledgment of Receipt of Materials	ST, SAN FRANCISCO, CA. 4 DIAMOND BAR, CA. 91765 5053. ECTI 953 W. REECE y the materials described above on this K. UARM	ST. SAN BE	RNARDINO	CA92411	oini-	disposat o	
E.P.A S.C.A 24 H	A REGION IX-75 HAWTHORNE A.Q.M.D-21865 E. COPLEY DR OUR EMERGENCY # (800) 535 RATOR'S/OFFEROR'S CERTIFICATION: I certifi s/Offeror's Typed/Printed Name	ST, SAN FRANCISCO, CA. 4 DIAMOND BAR, CA. 91765 5053. ECTI 953 W. REECE y the materials described above on this K. UARM	ST. SAN BE manifest are not s Signature	RNARDINO	CA92411	r reporting prope	disposat o	Month Day V
E.P.A S.C.A 24 H 14. GENER Generator'. 15. Transporter	A REGION IX-75 HAWTHORNE A.Q.M.D-21865 E. COPLEY DR OUR EMERGENCY # (800) 535 NATOR'S/OFFEROR'S CERTIFICATION: I certification: s/Offeror's Typed/Printed Name FRAM, orter Acknowledgment of Receipt of Materials	ST, SAN FRANCISCO, CA. 4 DIAMOND BAR, CA. 91765 5053. ECTI 953 W. REECE y the materials described above on this K. UARM	ST. SAN BE	RNARDINO	CA92411	r reporting prope	disposat o	Month Day Y
E.P.A S.C.A 24 H 14. GENER Generator': 15. Transporte Transporte	A REGION IX-75 HAWTHORNE A.Q.M.D-21865 E. COPLEY DR OUR EMERGENCY # (800) 535 AATOR'S/OFFEROR'S CERTIFICATION: I certific s/Offeror's Typed/Printed Name Dorter Acknowledgment of Receipt of Materials r 1 Typed/Printed Name r 2 Typed/Printed Name	ST, SAN FRANCISCO, CA. 4 DIAMOND BAR, CA. 91765 5053. ECTI 953 W. REECE y the materials described above on this K. UARM	ST. SAN BE	RNARDINO	CA92411	r reporting prope	disposat o	Month Day V
E. P.A S.C.A 24 H 14. GENER Generator', 15. Transporte Transporte 6. Discrep	A REGION IX-75 HAWTHORNE A.Q.M.D-21865 E. COPLEY DR OUR EMERGENCY # (800) 535 AATOR'S/OFFEROR'S CERTIFICATION: I certific s/Offeror's Typed/Printed Name PRADU orter Acknowledgment of Receipt of Materials r1 Typed/Printed Name r2 Typed/Printed Name	ST, SAN FRANCISCO, CA. 4 DIAMOND BAR, CA. 91765 5053. ECTI 953 W. REECE y the materials described above on this K. UARM	ST. SAN BE	RNARDINO	CA92411	r reporting prope	disposat o	Month Day Y
E. P.A S.C.A 24 H 14. GENER Generator', 15. Transporter Transporter 6. Discrep	A REGION IX-75 HAWTHORNE A.Q.M.D-21865 E. COPLEY DR OUR EMERGENCY # (800) 535 AATOR'S/OFFEROR'S CERTIFICATION: I certific s/Offeror's Typed/Printed Name Dorter Acknowledgment of Receipt of Materials r 1 Typed/Printed Name r 2 Typed/Printed Name	ST, SAN FRANCISCO, CA. 4 DIAMOND BAR, CA. 91765 5053. ECTI 953 W. REECE y the materials described above on this K. UARM	ST. SAN BE	RNARDINO	CA92411	r reporting prope	/46005a1.0 5	Month Day Y
E.P.A S.C.A 24 H 14. GENET Generator'. If S. Transporte Transporte 6. Discrep 6a. Discrep	A REGION IX-75 HAWTHORNE: A.Q.M.D-21865 E. COPLEY DR OUR EMERGENCY # (800) 535 BATOR'S/OFFEROR'S CERTIFICATION: I certific s/Offeror's Typed/Printed Name FRAM, orter Acknowledgment of Receipt of Materials r 1 Typed/Printed Name r 2 Typed/Printed Name ancy pancy Indication Space	ST, SAN FRANCISCO, CA. 4 DIAMOND BAR, CA. 91766 5053. ECTI 953 W. REECE y the materials described above on this K LARM	ST. SAN BE	ubject to federal	regulations fo	r reporting prope	/46005a1.0 5	Month Day Y
E.P.A S.C.A 24 H 14. GENET Generator: If Generator: Itansporte Transporte 6. Discrep 6a. Discrep 6a. Discrep	A REGION IX-75 HAWTHORNE: A.Q.M.D- 21865 E. COPLEY DR OUR EMERGENCY # (800) 535 BATOR'S/OFFEROR'S CERTIFICATION: I certific s/Offeror's Typed/Printed Name FRAM orter Acknowledgment of Receipt of Materials 1 Typed/Printed Name ancy pancy Indication Space Quantity te Facility (or Generator)	ST, SAN FRANCISCO, CA. 4 DIAMOND BAR, CA. 91766 5053. ECTI 953 W. REECE y the materials described above on this K LARM	ST. SAN BE	subject to federal	regulations fo	r reporting prope	/df6p6satio	Month Day Y
E.P.A S.C.A 24 H 14. GENEI 14. GENEI Generator', 15. Transporte Transporte 6. Discrep 6a. Discrep 6a. Discrep 6b. Alterna	A REGION IX-75 HAWTHORNE: A.Q.M.D- 21865 E. COPLEY DR OUR EMERGENCY # (800) 535 BATOR'S/OFFEROR'S CERTIFICATION: I certific s/Offeror's Typed/Printed Name FRAM orter Acknowledgment of Receipt of Materials r 1 Typed/Printed Name r 2 Typed/Printed Name ancy pancy Indication Space Duantity te Facility (or Generator) one No.:	ST, SAN FRANCISCO, CA. 4 DIAMOND BAR, CA. 91766 5053. ECTI 953 W. REECE y the materials described above on this K LARM	ST. SAN BE	ubject to federal	regulations fo	r reporting prope	/df6p6satio	Month Day Y
E.P.A S.C.A 24 H 14. GENEI 14. GENEI Generator', 15. Transporte Transporte 6. Discrep 6a. Discrep 6a. Discrep 6b. Alterna	A REGION IX-75 HAWTHORNE: A.Q.M.D- 21865 E. COPLEY DR OUR EMERGENCY # (800) 535 BATOR'S/OFFEROR'S CERTIFICATION: I certific s/Offeror's Typed/Printed Name FRAM orter Acknowledgment of Receipt of Materials 1 Typed/Printed Name ancy pancy Indication Space Quantity te Facility (or Generator)	ST, SAN FRANCISCO, CA. 4 DIAMOND BAR, CA. 91766 5053. ECTI 953 W. REECE y the materials described above on this K LARM	ST. SAN BE	ubject to federal	regulations fo	r reporting prope	/df6p6satio	Month Day Y
E.P.A S.C.A 24 H 14. GENEI 14. GENEI Generator', 15. Transporte Transporte 6. Discrep 6a. Discrep 6a. Discrep 6b. Alterna	A REGION IX-75 HAWTHORNE: A.Q.M.D- 21865 E. COPLEY DR OUR EMERGENCY # (800) 535 BATOR'S/OFFEROR'S CERTIFICATION: I certific s/Offeror's Typed/Printed Name FRAM orter Acknowledgment of Receipt of Materials r 1 Typed/Printed Name r 2 Typed/Printed Name ancy pancy Indication Space Duantity te Facility (or Generator) one No.:	ST, SAN FRANCISCO, CA. 4 DIAMOND BAR, CA. 91766 5053. ECTI 953 W. REECE y the materials described above on this K LARM	ST. SAN BE	ubject to federal	regulations fo	r reporting prope	/df6p6satio	Month Day Y
E.P.A S.C.A 24 H 14. GENEI 14. GENEI Generator'. 15. Transporte Transporte 6. Discrep 6a. Discrep 6a. Discrep 6b. Alterna	A REGION IX-75 HAWTHORNE: A.Q.M.D- 21865 E. COPLEY DR OUR EMERGENCY # (800) 535 BATOR'S/OFFEROR'S CERTIFICATION: I certific s/Offeror's Typed/Printed Name FRAM orter Acknowledgment of Receipt of Materials r 1 Typed/Printed Name r 2 Typed/Printed Name ancy pancy Indication Space Duantity te Facility (or Generator) one No.:	ST, SAN FRANCISCO, CA. 4 DIAMOND BAR, CA. 91766 5053. ECTI 953 W. REECE y the materials described above on this K LARM	ST. SAN BE	ubject to federal	regulations fo	r reporting prope	/df6p6satio	Month Day Y
E. P.A S.C.A S.C.A 24 H 14. GENEI Generator', 15. Transporter 15. Transporter 15. Transporter 15. Transporter 16. Discrep 6a. Discrep 6a. Discrep 6b. Alterna acility's Physics Signatu	A REGION IX-75 HAWTHORNE: A.Q.M.D- 21865 E. COPLEY DR OUR EMERGENCY # (800) 535 AATOR'S/OFFEROR'S CERTIFICATION: I certific s/Offeror's Typed/Printed Name FRAM, orter Acknowledgment of Receipt of Materials r 1 Typed/Printed Name r 2 Typed/Printed Name ancy pancy Indication Space Quantity te Facility (or Generator) one No.: re of Alternate Facility (or Generator)	ST, SAN FRANCISCO, CA. 4 DIAMOND BAR, CA. 91766 5053. ECTI 953 W. REECE y the materials described above on this K LARM	ST. SAN BE	RNARDINO subject to federal	regulations fo	r reporting prope	/df6p6satio	Month Day Y
E. P.A S.C.A S.C.A 24 H 14. GENER Generator', 15. Transporter 15. Transporter 15. Transporter 16. Discrep 6a. Discrep 6a. Discrep 6b. Alterna acility's Pho 5c. Signatu	A REGION IX-75 HAWTHORNE: A.Q.M.D- 21865 E. COPLEY DR OUR EMERGENCY # (800) 535 AATOR'S/OFFEROR'S CERTIFICATION: I certific s/Offeror's Typed/Printed Name FRAM, orter Acknowledgment of Receipt of Materials r 1 Typed/Printed Name r 2 Typed/Printed Name ancy pancy Indication Space Quantity te Facility (or Generator) one No.: re of Alternate Facility (or Generator)	ST, SAN FRANCISCO, CA. 4 DIAMOND BAR, CA. 91766 5053. ECTI 953 W. REECE y the materials described above on this K LARM	ST. SAN BE	RNARDINO subject to federal	regulations fo	r reporting prope	/df6p6satio	Month Day Y
E. P.A S.C.A S.C.A 24 H 14. GENER Generator', 15. Transporter 15. Transporter 15. Transporter 16. Discrep 6a. Discrep 6a. Discrep 6b. Alterna acility's Pho 5c. Signatu	A REGION IX-75 HAWTHORNE: A.Q.M.D- 21865 E. COPLEY DR OUR EMERGENCY # (800) 535 BATOR'S/OFFEROR'S CERTIFICATION: I certific s/Offeror's Typed/Printed Name FRAM orter Acknowledgment of Receipt of Materials r 1 Typed/Printed Name r 2 Typed/Printed Name ancy pancy Indication Space Duantity te Facility (or Generator) one No.:	ST, SAN FRANCISCO, CA. 4 DIAMOND BAR, CA. 91766 5053. ECTI 953 W. REECE y the materials described above on this K LARM	ST. SAN BE	RNARDINO subject to federal	regulations fo	r reporting prope	/df6p6satio	Month Day M Month Day M Month Day M Month Day M Month Day M

7	se print UNIFC	ORM HAZARDOUS	1. Generator ID	Number		·	Page 1 of 3. Em	argency Respon	se Phone	4. Manifes		lumber	d. OMB No	
	WAS	STE MANIFEST	in in	-1-	1	× .	1 10	101		C A. Manifes		730	13	EL.
	5. Gene	erator's Name and Mailin	g Address	344		SPACE	Genera	Itor's Site Addre	ss (if different th	an mailing addr	ress)	11-		-
	1. 1	1-1-11		$r \ge 1 - s$	1.11	1.1		ONCH		~ HU				C
	Genera	ator's Phone:	· 1 ] · .	218.20	2		1	20.226.3			1 3 4 4 1 1 1 1 1 1 1 1 1 1 1 1 1 1 1 1 1 1			(0)
	6. Trans	sporter 1 Company Nam	e			1				U.S. EPA IC	Number			
	60	.T.I. Po 3.	x 937	Senbein	asdias,	CATLY	11 (900)0	24-31	773		room	3490	54	
	7. 110012	isporter 2 Company Nam	-FCIH	101°0X731	Suit en		92.11 mill 1%	114-1773		U.S. EPA ID		A00000		
	8. Desk	ignated Facility Name an	d Site Address	LA PAZ COL	INTY LAN	DFILL				U.S. EPA ID	Number		ا المورية	112
1			1	280990 HMY PARKER, A2	95 MILE F	POGT 128						ZROLO	24562	
		928-918												
		's Phone: 9b. U.S. DOT Descripti	on (including Des	nor Chinalas Norm	Hannel Chan	- ID Muset								
	9a. HM	and Packing Group (if a	iny))		, nazaro Gas	s, ID Number,		10. Con No.	Type	11. Total Quantity	12. Unit Wt./Vol.	- 13	. Waste Cod	es
	~ 1	1	23103, #	raii				0	7.0	4		151	1	1
								0	KA				-	Ē
	2	2.								1				-
		<del>7</del> *												-
		3. 1					r							
	3	3. 1												1
												n 48)		-
. 1	4													
		4.											1	Î.
		4.					,							
2	14. Spe	4. ecial Handing Instruction 5.C.A.Q.M.D - 211 4 HOUR ENTERCO	s and Additional	Information CRESHE ST, 6 LEY DR, DIA 00) 535-5053	AN FRAM WOND BA . ECTI BO	CHECO, CA RL CA 9171 IS W. REES	04 106 416- 16 503-308-33 16 ST. SAN 34	774-1000 I	0, CA. 924	ACCOLANT 1	¥6412	<b>р</b> .	ist a	
	14. Spe 5 24 15. GE ma	ecial Handling Instruction	R'S CERTIFICA ded, and are in a contents of this c	OO) 535-505 TION: I hereby de all respects in prop ponsignment confor	clare that the clare that the c	contents of this contents of the attached B	DE ST. SAN DA	and accurately, emational and n	O, CA. 934 described above ational governm	by the proper s	tionisa nom	(), , e, and are cla ipment and	ist n 32 n assified, pack	kaged, hary
	14. Spe 5 24 15. GB ma Ex io	ecial Handling Instruction	R'S CERTIFICA ded, and are in a contents of this ca imization stateme	<b>30) 535-508</b> TION: I hereby de all respects in prop onsignment confor ent Identified in 40	clare that the clare that the c	contents of this contents of the attached B	Designment are fully bing to applicable interpreter to applicable interpreter to applicable of the second s	and accurately, emational and n	O, CA. 934 described above ational governm	by the proper s	tionisa nom	ipment and	I am the Prim	nary
3	14. Spe 5 24 15. GB ma Ex io	ecial Handling Instruction	R'S CERTIFICA ded, and are in a contents of this ca imization stateme	<b>30) 535-508</b> TION: I hereby de all respects in prop onsignment confor ent Identified in 40	clare that the clare that the c	contents of this contents of the attached B	DE ST. SAN DA	and accurately, emational and n	O, CA. 934 described above ational governm	by the proper s	tionisa nom	ipment and	with assified, pack assified, pack I am the Prim	nary
	14. Spe 5 24 15., GL ma Ex i co Generat 16. Inter	ENERATOR'S/OFFERC arked and labeled/placa porter, Loarity that the certify that the waste min tor's/Offeror's Printed/Ty emational Shipments	R'S CERTIFICA R'S CERTIFICA ded, and are in a imization statem ped Name	<b>30) 535-508</b> TION: I hereby de all respects in prop onsignment confor ent Identified in 40	clare that the clare that the c	Contents of this ca r fransport accord of the attached B ) (if I am a large of	SE ST. SAN BA	and accurately, emational and n t of Consent. r (b) (if I am a si	O, CA. MAN described above ational governm nell quantity ger	by the proper s	tionisa nom	ipment and	I am the Prim	nary
	14. Spe 5 24 15., GB Ex ic Generat 16. Inter Transpo	ENERATOR'S/OFFERC arked and labeled/placa xporter, i perify that the perify that the waste min tor's/Offeror's Printed/Ty emational Shipments corter signature (for expo	R'S CERTIFICA ded, and are in a contents of this co imization stateme ped Name	00) 535-508: TION: I hereby de all respects in prop onsigniment confor ant identified in 40	clare that the clare that the c	Contents of this ca r fransport accord of the attached B ) (if I am a large of	Designment are fully ding to applicable interpretent of the second secon	and accurately, emationaland n t of Consent. r (b) (if I am a su	O, CA. 934 described above ational governm	by the proper s	tionisa nom	ipment and	I am the Prim	nary
	14. Spe 24 15., GE Ex 10. Generat 16. Inter Transpo 17. Tran	ENERATOR'S/OFFERC arked and labeled/placa porter, Loarity that the certify that the waste min tor's/Offeror's Printed/Ty emational Shipments	R'S CERTIFICA ded, and are in a contents of this co imization stateme ped Name import s only): t of Receipt of Ma	100) 535-505 TION: I hereby de all respects in prop onsignment confor ent Identified in 40 t to U.S. sterials	3. ECTI 96 clare that the c er condition for m to the terms CFR 262.27(a)	Contents of this ca r fransport accord of the attached B ) (if I am a large of	SE ST. SAN BA	and accurately, emationaland n t of Consent. r (b) (if I am a su	O, CA. MAN described above ational governm nall quantity ger	by the proper s	tionisa nom	ipment and Mo	lam the Prim onth Day	Yea
	14. Spe 24 15., GL ma Ex 16. Inter Transpo 17. Tran Transpo	ENERATOR'SIOFFERC arked and labeled/placa xporter, Loarlify that the certify that the waste min tor's/Offeror's Printed/Ty emational Shipments order signature (for expo nsporter Acknowledgmen nter) Printed/Tyned Na	R'S CERTIFICA ded, and are in a contents of this or imization statemen ped Name imization statemen ped Name imization statemen ped Name into a conty): t of Receipt of Ma me	00) 535-508: TION: I hereby de all respects in prop onsigniment confor ant identified in 40	3. ECTI 96 clare that the c er condition for m to the terms CFR 262.27(a)	Contents of this ca r fransport accord of the attached B ) (if I am a large of	E ST. SAN BA	and accurately, emationaland n t of Consent. r (b) (if I am a su	O, CA. MAN described above ational governm nall quantity ger	by the proper s	tionisa nom	ipment and Mo	I am the Prim	Yea
	14. Spe 24 15., GL ma Ex 16. Inter Transpo 17. Tran Transpo	ENERATOR'S/OFFERC arked and labeled/placa xporter, Loarity that the certify that the waste min tor's/Offeror's Printed/Ty emational Shipments order signature (for expo nsporter Acknowledgmen inter) Printed/Typed Na	R'S CERTIFICA ded, and are in a contents of this of imization statem ped Name limpor ts only): t of Receipt of Mame me	<b>300) 535-508</b> : <b>TION:</b> I hereby de all respects in proponsigniment conforent identified in 40         It lo U.S.         aterials         It of U.S.	3. ECTI 96 clare that the c er condition for m to the terms CFR 262.27(a)	Contents of this ca r fransport accord of the attached B ) (if I am a large of	E ST. SAN BA	and accurately, emationaland n t of Consent. r (b) (if I am a su	O, CA. MAN described above ational governm nall quantity ger	by the proper s	tionisa nom	ipment and Mi	lam the Prim onth Day	Yea Yea
	14. Spe 24 15. GE 15. GE 16. Inter 16. Inter 17. Tran Transpo Transpo	ecial Handling Instruction ENERATOR'S/OFFERC barked and labeled/placa xporter, Loaritify that the coefficy that the waste mini- tor's/Offeror's Printed/Ty emational Shipments tortar signature (for expo- nsporter Acknowledgmen printed/Typed Na- printed/Typed Na- printed/Typed Na- printed/Typed Na-	R'S CERTIFICA ded, and are in a contents of this of imization statem ped Name limpor ts only): t of Receipt of Mame me	100) 535-505 TION: I hereby de all respects in prop onsignment confor ent Identified in 40 t to U.S. sterials	3. ECTI 96 clare that the c er condition for m to the terms CFR 262.27(a)	Contents of this ca r fransport accord of the attached B ) (if I am a large of	E ST. SAN BA	and accurately, emationaland n t of Consent. r (b) (if I am a su	O, CA. MAN described above ational governm nall quantity ger	by the proper s	tionisa nom	ipment and Mi	anth Day	Yea Yea
	14. Spe 5 24 15. GE Ex 10 Generat 16. Inter Transpo Transpo Transpo	ENERATOR'SIOFFERC arked and labeled/placa xporter, Loarlify that the certify that the waste min tor's/Offeror's Printed/Ty emational Shipments order signature (for expo nsporter Acknowledgmen nter) Printed/Tyned Na	R'S CERTIFICA ded, and are in a contents of this or imization statemu ped Name inization statemu ped Name inization statemu ped Name inization statemu ped Name inization statemu into only): t of Receipt of Ma me inization statemu inization statem	<b>335-503</b> : <b>TION:</b> I hereby de all respects in proponsignment conforment identified in 40         the U.S.         the U.S.         aterials <b>4 CMCU</b>	ECTI 9	IS W. REES	E ST. SAN BA	and accurately, emational and n t of Consent. r (b) (if I am a su Port of A Date lea	O, CA. MAN described above ational governm nall quantity ger	the proper seema to the pr	shipping name s. If export shi	ipment and Mi	I am the Prim	Yea Yea
	14. Spe 5 24 15. GE Ex 10 Generat 16. Inter Transpo Transpo Transpo	ecial Handling Instruction CACIMO - 211 ENERATOR'S/OFFERC arked and labeled/placa xporter, Loarlify that the coeffity that the waste mini- tor's/Offeror's Printed/Ty- emational Shipments cortar signature (for expo- nsporter Acknowledgmen prior Printed/Typed Na- prior 2 Printed/Typed Na- corepancy	R'S CERTIFICA ded, and are in a contents of this or imization statemu ped Name inization statemu ped Name inization statemu ped Name inization statemu ped Name inization statemu into only): t of Receipt of Ma me inization statemu inization statem	<b>300) 535-508</b> : <b>TION:</b> I hereby de all respects in proponsigniment conforent identified in 40         It location       It location         to U.S.       It location         aterials       It location	ECTI 9	Contents of this ca r fransport accord of the attached B ) (if I am a large of	E ST. SAN BA	and accurately, emationaland n t of Consent. r (b) (if I am a su	O, CA. MAN described above ational governm nall quantity ger	by the proper s	shipping name s. If export shi	ipment and Mi	anth Day	Yea
	14. Spe 5 24 15. GE ms Ex 10 16. Inter Transpo 17. Tran Traffspo 18. Disc 18. Disc	EXERATOR'S/OFFERO arked and labeled/placa xporter, Loarlify that the certify that the waste min tor's/Offeror's Printed/Ty emational Shipments corter signature (for expo nsporter Acknowledgmen press Printed/Typed Na press Printed/Typed Na press Printed/Typed Na crepancy screpancy Indication Spa	R'S CERTIFICA ded, and are in a contents of this co- imization statemen- ped Name imipor to freceipt of Mar- me imit of Receipt of Mar- me conty to a coe Q	<b>335-503</b> : <b>TION:</b> I hereby de all respects in proponsignment conforment identified in 40         the U.S.         the U.S.         aterials <b>4 CMCU</b>	ECTI 9	IS W. REES	E ST. SAN 194 onsignment are fully ting to applicable int EPA Acknowledgmen quantity generator) o Signature Export from U.S. Signature Signature [	and accurately, emational and n t of Consent. r (b) (if I am a su Port of A Date lea	O, CA. PAN described above ational government nall quantity gen entry/exit: wing U.S.:	by the proper s ental regulation nerator) is true.	shipping name s. If export shi	ipment and Mi	I am the Prim	Yea
	14. Spe 5 24 15. GE ms Ex 10 16. Inter Transpo 17. Tran Traffspo 18. Disc 18. Disc	ecial Handling Instruction CACIMO - 211 ENERATOR'S/OFFERC arked and labeled/placa xporter, Loarlify that the coeffity that the waste mini- tor's/Offeror's Printed/Ty- emational Shipments cortar signature (for expo- nsporter Acknowledgmen prior Printed/Typed Na- prior 2 Printed/Typed Na- corepancy	R'S CERTIFICA ded, and are in a contents of this co- imization statemen- ped Name imipor to freceipt of Mar- me imit of Receipt of Mar- me conty to a coe Q	<b>335-503</b> : <b>TION:</b> I hereby de all respects in proponsignment conforment identified in 40         the U.S.         the U.S.         aterials <b>4 CMCU</b>	ECTI 9	IS W. REES	E ST. SAN 194 onsignment are fully ting to applicable int EPA Acknowledgmen quantity generator) o Signature Export from U.S. Signature Signature [	and accurately, emational and n t of Consent. r (b) (if I am a si Port of L Date lea	O, CA. PAN described above ational government nall quantity gen entry/exit: wing U.S.:	the proper size of the proper si	shipping name s. If export shi	ipment and Mi	I am the Prim	Yea
	14. Specific and the second se	EXERATOR'SIOFFERC arked and labeled/placa xporter, i.partily that the certify that the waste min tor's/Offeror's Printed/Ty emational Shipments order signature (for expo nsporter Acknowledgmen prep Printed/Typed Na order 2 Printed/Typed Na crepancy screpancy Indication Spa temate Facility (or General 's Phone:	R'S CERTIFICA ded, and are in a contents of this co imization stateme ped Name imization stateme ped Name into only): t of Receipt of Ma me into any into t of Receipt of Ma me into any into a stateme me into any into a stateme me into any into a stateme into	<b>335-503</b> : <b>TION:</b> I hereby de all respects in proponsigniment conforment identified in 40         the U.S.         the U.S.         attrials <b>4 C M C B</b> antity	ECTI 9	IS W. REES	E ST. SAN 194 onsignment are fully ting to applicable int EPA Acknowledgmen quantity generator) o Signature Export from U.S. Signature Signature [	and accurately, emational and n t of Consent. r (b) (if I am a si Port of L Date lea	O, CA. PAN described above ational government nall quantity gen entry/exit: wing U.S.:	by the proper s ental regulation nerator) is true.	shipping name s. If export shi	ipment and Mi	I am the Prim	Yea
	14. Specific and the second se	EXERATOR'S/OFFERC arked and labeled/placa xporter, Loarling Instruction exiting that the waster min tor's/Offeror's Printed/Type emailonal Shipments order signature (for expo nsporter Acknowledgmen grant Printee/Type Ma order 2 Printed/Type Ma crepancy screpancy Indication Spa temate Facility (or General	R'S CERTIFICA ded, and are in a contents of this co imization stateme ped Name imization stateme ped Name into only): t of Receipt of Ma me into any into t of Receipt of Ma me into any into a stateme me into any into a stateme me into any into a stateme into	<b>335-503</b> : <b>TION:</b> I hereby de all respects in proponsigniment conforment identified in 40         the U.S.         the U.S.         attrials <b>4 C M C B</b> antity	ECTI 9	IS W. REES	E ST. SAN 194 onsignment are fully ting to applicable int EPA Acknowledgmen quantity generator) o Signature Export from U.S. Signature Signature [	and accurately, emational and n t of Consent. r (b) (if I am a si Port of L Date lea	O, CA. PAN described above ational government nall quantity gen entry/exit: wing U.S.:	by the proper s ental regulation nerator) is true.	shipping name s. If export shi	ipment and Mi	I am the Prim	Yea Yea
	14. Specific and the second se	ENERATOR'S/OFFERC arked and labeled/placa xporter, Loarling Instruction exiting that the waster min tor's/Offeror's Printed/Type emational Shipments order signature (for expo nsporter Acknowledgmen grant Printed/Type Na order 2 Printed/Type Na order 2 Printed/Type Na crepancy screpancy Indication Spa termate Facility (or Gener 's Phone: gnature of Atternate Faci	R'S CERTIFICA ded, and are in a contents of this or imization stateme ped Name initiation stateme ped Name initiation stateme ped Name initiation stateme ped Name initiation stateme initiation stateme in	<b>300</b> ) <b>535-505</b> : <b>TION:</b> I hereby de all respects in proponsignment conforent identified in 40         thousand the second seco	ECTI 96 clare that the c er condition for m to the terms CFR 262.27(a)	Sontents of this co ontents of this co of the attached to (if I am a large of ) (if I am a large of ) (if J am a large of ) (if J am	E ST. SAN 194 onsignment are fully ting to applicable int EPA Acknowledgmen quantity generator) o Signature Export from U.S. Signature Signature	and accurately, emational and n t of Consent. r (b) (if I am a si Port of J Date lease Residue	O, CA. PAN Jescribed above ational government mall quantity gen antry/exit: wing U.S.:	by the proper s ental regulation nerator) is true.	shipping name s. If export shi	ipment and Mi	I am the Prim	Yea Yea
	14. Specific and the second se	EXERATOR'SIOFFERC arked and labeled/placa xporter, i.partily that the certify that the waste min tor's/Offeror's Printed/Ty emational Shipments order signature (for expo nsporter Acknowledgmen prep Printed/Typed Na order 2 Printed/Typed Na crepancy screpancy Indication Spa temate Facility (or General 's Phone:	R'S CERTIFICA ded, and are in a contents of this or imization stateme ped Name initiation stateme ped Name initiation stateme ped Name initiation stateme ped Name initiation stateme initiation stateme in	<b>300</b> ) <b>535-505</b> : <b>TION:</b> I hereby de all respects in proponsignment conforent identified in 40         thousand the second seco	ECTI 96 clare that the c er condition for m to the terms CFR 262.27(a)	Sontents of this co ontents of this co of the attached to (if I am a large of ) (if I am a large of ) (if J am a large of ) (if J am	E ST. SAN 194 onsignment are fully ting to applicable int EPA Acknowledgmen quantity generator) o Signature Export from U.S. Signature Signature	and accurately, emational and n t of Consent. r (b) (if I am a si Port of J Date lease Residue	O, CA. PAN Jescribed above ational government mall quantity gen antry/exit: wing U.S.:	by the proper s ental regulation nerator) is true.	shipping name s. If export shi	ipment and Mi	I am the Prim	Yea Yea
	14. Specific and the second se	ENERATOR'S/OFFERC arked and labeled/placa xporter, Loeitly that the context of the the the the the the context of the the the the the context of the the the the the the context of the	R'S CERTIFICA ded, and are in a contents of this co- imization statemm ped Name limpor rts only): tof Receipt of Ma- me. ( ) ator) tof Receipt of Ma- me. ( ) tof Receipt of Ma- me. ( ) ( ) tof Receipt of Ma- me. ( ) ( ) ( ) ( ) ( ) ( ) ( ) ( )	<b>300) 535-505</b> : <b>TION:</b> I hereby de all respects in proponsigniment conforment identified in 40	ECTI 96     clare that the c     er condition for     m to the terms     CFR 262.27(a)	Someries of this ca transport accourt of the attached B (if I am a large of ) (if I am a large of ) (if J am a large of ) (if J am a	E ST. SAN 34 Disignment are fully ling to applicable interpetence PA Acknowledgmen quantity generator) o Signature Comparison Signature Signature I I I I I I I I I I I I I I I I I I I	and accurately, emational and n t of Consent. r (b) (if I am a su Port of e Date lease Residue anifest Referen	O, CA. PAN described above ational governm nall quantity gen antry/exit: ving U.S.:   ce Number:	the proper s ental regulation herator) is true.     Partial Re U.S. EPA ID	shipping name s. If export shi	ipment and Mi	I am the Prim	Yea Yea
	14. Specific and the second se	ENERATOR'S/OFFERC arked and labeled/placa xporter, Loarling Instruction exiting that the waster min tor's/Offeror's Printed/Type emational Shipments order signature (for expo nsporter Acknowledgmen grant Printed/Type Na order 2 Printed/Type Na order 2 Printed/Type Na crepancy screpancy Indication Spa termate Facility (or Gener 's Phone: gnature of Atternate Faci	R'S CERTIFICA ded, and are in a contents of this co- imization statemm ped Name limpor rts only): tof Receipt of Ma- me. ( ) ator) tof Receipt of Ma- me. ( ) tof Receipt of Ma- me. ( ) ( ) tof Receipt of Ma- me. ( ) ( ) ( ) ( ) ( ) ( ) ( ) ( )	<b>300) 535-505</b> : <b>TION:</b> I hereby de all respects in proponsigniment conforment identified in 40	ECTI 96     clare that the c     er condition for     m to the terms     CFR 262.27(a)	Someries of this ca transport accourt of the attached B (if I am a large of ) (if I am a large of ) (if J am a large of ) (if J am a	E ST. SAN 34 Disignment are fully ling to applicable interpetence PA Acknowledgmen quantity generator) o Signature Comparison Signature Signature I I I I I I I I I I I I I I I I I I I	and accurately, emational and n t of Consent. r (b) (if I am a su Port of e Date lease Residue anifest Referen	O, CA. PAN described above ational governm nall quantity gen antry/exit: ving U.S.:   ce Number:	the proper s ental regulation herator) is true.     Partial Re U.S. EPA ID	shipping name s. If export shi	ipment and Mi	I am the Prim	Yea Yea

4.4	and the second second	- A
	the second second second second	and the second sec



T3 Contractors Attn: Mike Davis 17130 Van Buren Blvd #53 Riverside, CA. 92504

EMG Project#: 159179 Project Name: 2021-04-001/ Will Rogers Location: 2401 Mccann Ave., Santa Monica, CA. Date Received: 06/17/2021 Date Analyzed: 06/17/2021 Date Reported: 06/17/2021

PO Number: 2021-04-001 Job Number: Total Samples: 3

Sample	e# Lab#	Location	Date	Туре	Volume	Fibers F/100	8/twa	F/cc	F/mm <sup>2</sup>
A9	10199	Omar Castro 1452- Plaster @Bldg H	06/16/2021	Personal	240.00	11	0.006	0.022	14.01
A10	10200	Jose Maravillas 0981- Plaster @Bldg H	06/16/2021	Personal	240.00	9	0.005	0.018	11.46
	10201	Field Blank	06/16/2021		0.00	0	0.000	0.000	0.00

Laboratory Analyst John Pham

Reviewed By Sean Tran

P.E.L: 1 f/cc Clearance Level <= 0.01 f/cc Our policy is to dispose of samples unless written notification is received in our office within 30 days from the reported date.



T3 Contractors Attn: Mike Davis 17130 Van Buren Blvd #53 Riverside, CA. 92504

EMG Project#: 159178 Project Name: 2021-04-001/ Will Rogers Location: 2401 Mccann Ave., Santa Monica, CA. Date Received: 06/16/2021 Date Analyzed: 06/16/2021 Date Reported: 06/16/2021

PO Number: 2021-04-001 Job Number: Total Samples: 3

Sample#	# Lab#	Location	Date	Туре	Volume	Fibers F/100	8/twa	F/cc	F/mm <sup>2</sup>
A7	10196	Omar Castro 1452- Bldg G Plaster	06/15/2021	Personal	240.00	12	0.006	0.025	15.29
A8	10197	Jose Maravillas 0981- Bldg G Plaster	06/15/2021	Personal	240.00	9	0.005	0.018	11.46
FIELD	10198	Field Blank	06/15/2021		0.00	0	0.000	0.000	0.00

Laboratory Analyst John Pham

Reviewed By Sean Tran

P.E.L: 1 f/cc Clearance Level <= 0.01 f/cc Our policy is to dispose of samples unless written notification is received in our office within 30 days from the reported date.



T3 Contractors Attn: Mike Davis 17130 Van Buren Blvd #53 Riverside, CA. 92504

EMG Project#: 159174 Project Name: 2021-04-001/ Will Rogers Location: 2401 Mccann Ave., Santa Monica, CA. Date Received: 06/15/2021 Date Analyzed: 06/15/2021 Date Reported: 06/15/2021

PO Number: 2021-04-001 Job Number: Total Samples: 3

Sample#	# Lab#	Location	Date	Туре	Volume	Fibers F/100	8/twa	F/cc	F/mm <sup>2</sup>
A5	10193	Jose Maravillas 0981- Plaster Bldg C	06/14/2021	Personal	240.00	8	0.004	0.004	10.19
A6	10194	Omar Castro 1452- Plaster Bldg C	06/14/2021	Personal	240.00	10	0.005	0.020	12.74
Blank	10195	Field Blank	06/14/2021		0.00	0	0.000	0.000	0.00

Laboratory Analyst John Pham

Reviewed By Sean Tran

P.E.L: 1 f/cc Clearance Level <= 0.01 f/cc Our policy is to dispose of samples unless written notification is received in our office within 30 days from the reported date.



T3 Contractors Attn: Mike Davis 17130 Van Buren Blvd #53 Riverside, CA. 92504

EMG Project#: 159182 Project Name: 2021-04-001/ Will Rogers Location: 2401 Mccann Ave., Santa Monica, CA. Date Received: 06/19/2021 Date Analyzed: 06/19/2021 Date Reported: 06/19/2021

PO Number: 2021-04-001 Job Number: Total Samples: 3

Sample#	# Lab#	Location	Date	Туре	Volume	Fibers F/100	8/twa	F/cc	F/mm <sup>2</sup>
A1	10205	Jose Maravillas 0981- Plaster Bldg J	06/18/2021	Personal	240.00	10	0.005	0.020	12.74
A2	10206	Omar Castro 1452- Plaster Bldg J	06/18/2021	Personal	240.00	8	0.004	0.016	10.19
FIELD	10207	Field Blank	06/18/2021		0.00	0	0.000	0.000	0.00

Laboratory Analyst John Pham

Reviewed By Sean Tran

P.E.L: 1 f/cc Clearance Level <= 0.01 f/cc Our policy is to dispose of samples unless written notification is received in our office within 30 days from the reported date.



T3 Contractors Attn: Mike Davis 17130 Van Buren Blvd #53 Riverside, CA. 92504

EMG Project#: 159180 Project Name: 2021-04-001/ Will Rogers Location: 2401 Mccann Ave., Santa Monica, CA. Date Received: 06/18/2021 Date Analyzed: 06/18/2021 Date Reported: 06/18/2021

PO Number: 2021-04-001 Job Number: Total Samples: 3

Sample#	# Lab#	Location	Date	Туре	Volume	Fibers F/100	8/twa	F/cc	F/mm <sup>2</sup>
A3	10202	Jose Maravillas 0981- Plaster Bldg H	06/17/2021	Personal	240.00	8	0.004	0.016	10.19
A4	10203	Omar Castro 1452- Plaster Bldg H	06/17/2021	Personal	240.00	10	0.005	0.020	12.74
FIELD	10204	Field Blank	06/17/2021		0.00	0	0.000	0.000	0.00

Laboratory Analyst John Pham

Reviewed By Sean Tran

P.E.L: 1 f/cc Clearance Level <= 0.01 f/cc Our policy is to dispose of samples unless written notification is received in our office within 30 days from the reported date.

